



# REPORT

NATIONAL HEALTH SERVICE OF UKRAINE

2 quarter of 2023

# Primary and specialized health care

**ANALYTICS** 



# Ukraine





# BY PROVIDER PROPERTY STATUS

COMMUNAL	29 290 990
PRIVATE (WITHOUT PE)	1 529 459
PE*	1 512 256
PUBLIC	3 408
TOTAL	32 336 113

SPECIALTY	NUMBER OF DOCTORS	NUMBER OF DOCTORS WITH OPS	% WITH OPS**
PEDIATRICIAN	5 128	1 290	25,2%
FAMILY DOCTOR	16 365	5 449	33,3%
THERAPIST	3 580	537	15,0%
TOTAL	25 073	7 276	29,0%

\*\*OPS – optimal practice size

**CURRENT POPULATION** 

QUANTITY OF SUBMITTED DECLARATIONS\*\*

167 335 32 336 113

POPULATION WITH DECLARATIONS

78,5%

\*\*As of 30.06.2023

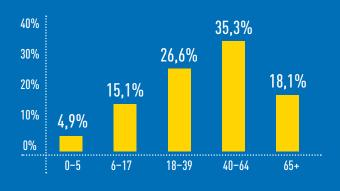
### **BREAKDOWN OF DECLARATIONS**

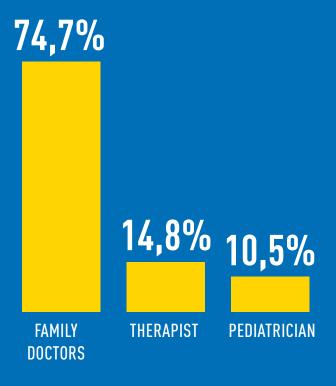
### BY PATIENT'S GENDER

545 %o



### BY PATIENTS' AGE BANDS





<sup>\*</sup>PE - Private Entrepreneur

QUANTITY OF PROVIDERS THAT PROVIDED SERVICES

SERVICES PROVIDED

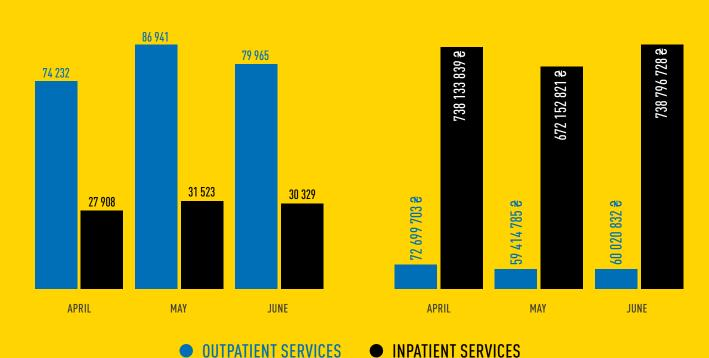
(TOTAL)

AMOUNTS PAID FOR SERVICES PROVIDED

821 330 898 2 341 218 708 <del>2</del>

GROUPS OF SERVICES	PROVIDERS	SERVICES PROVIDED	AMOUNTS PAID
OUTPATIENT SERVICES	746	241 138	192 135 320 <del>2</del>
Bronchoscopy	168	4 621	7 061 613 론
Hysteroscopy	327	8 327	29 392 621 ₴
Esophagogastroduodenoscopy	633	67 185	78 417 283 ₴
Colonoscopy	469	24 127	38 718 243 ₴
Mammography	229	130 005	30 528 240 ₴
Cystoscopy	281	6 873	8 017 320 €
INPATIENT SERVICES	436	89 760	2 149 083 388 €
Health care for newborns in complicated neonatal cases	93	9 366	417 085 426 곧
Health care at acute myocardial infarction	72	8 258	341 305 621 ₴
Health care at acute cerebral stroke	227	30 301	647 130 177 ₴
Health care at childbirth	294	41 835	743 562 164 ₴

# DYNAMICS IN THE QUANTITY OF SERVICES PROVIDED AND AMOUNTS PAID



### BY PROPERTY STATUS

PROPERTY STATUS	AMOUNTS PAID	QUANTITY OF PROVIDERS
PUBLIC	152 810 841 <del>8</del>	6
COMMUNAL	32 739 758 670 <del>2</del>	2295
PRIVATE (WITHOUT PE)	737 277 716 <del>2</del>	375
PE	283 520 079 €	737

BY TYPES OF CARE

2 788 813 249 <del>2</del>

PRIMARY 5 819 105 717 2

SPECIALIZED 25 305 448 340 €

### **TOTAL PAYMENTS**

33 913 367 306 2

### BREAKDOWN OF PAYMENTS, BY TYPES OF CARE

### QUANTITY OF PATIENTS WHO RECEIVED SERVICES (TOTAL)

11 444 162

TYPE OF CARE	QUANTITY OF PROVIDERS	QUANTITY OF PATIENTS WHO RECEIVED SERVICES	AMOUNTS PAID
General outpatient services	1149	6 350 549	3 911 264 009 €
Pregnancy management	668	113 791	177 655 650 <del>2</del>
Hemodialysis	115	8 577	730 474 015 €
Research	207		22 146 303 €
Emergency care	25		2 788 813 249 <del>2</del>
Staff retention	1131		775 155 002 <del>2</del>
TB treatment	416	13 441	229 815 599 <del>2</del>
Health care for people with HIV	306	94 395	102 511 917 <del>2</del>
Medical rehabilitation	392	104 290	1 369 869 234 €
Oncology	106	56 670	1 543 573 007 <del>2</del>
Palliative care	982	67 999	770 283 468 €
Primary health care	2253	8 573 852	5 812 147 894 <del>≷</del>
Priority outpatient services	738	222 445	192 135 320 €
Priority inpatient services	433	89 014	2 149 083 388 €
Mental health care	666	102 892	922 576 584 <del>≷</del>
General inpatient services	977	1 544 397	12 315 484 116 €
Dental care	544	565 393	100 378 553 <del>€</del>

<sup>\*</sup> Payments to medical care providers under the medical guarantee program for the 2nd quarter of 2023 (as of 01.12.23)

QUANTITY OF PROVIDERS	QUANTITY OF PATIENTS WHO RECEIVED SERVICES (TOTAL)	AMOUNTS PAID
392	104 290	1 369 869 234 €

BY PROVIDER PROPERTY STATUS			
PROPERTY STATUS	AMOUNTS PAID	QUANTITY OF PROVIDERS	
PUBLIC	9 645 306 €	2	
COMMUNAL	1 199 950 526 <del>2</del>	354	
PRIVATE (WITHOUT PE)	155 566 702 <del>8</del>	33	
PE	4 706 700 <del>2</del>	3	

GROUP OF SERVICES	QUANTITY OF PROVIDERS	QUANTITY OF PATIENTS WHO RECEIVED SERVICES	AMOUNTS PAID
Medical rehabilitation of babies born prematurely and/or sick, during the first three years of life	116	7 678	49 923 480 <del>€</del>
Rehabilitation assistance to adults and children in inpatient settings	233	35 684	759 621 234 <del>2</del>
Rehabilitation assistance to adults and children in outpatient settings	343	61 790	560 324 520 €

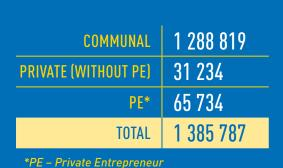
<sup>\*</sup> Total amount (as of 11.12.23) paid to providers under rehabilitation packages for the 2nd quarter of 2023



# Vinnytsia oblast

### DECLARATIONS SUBMITTED TO PHC PHYSICIANS





SPECIALTY	NUMBER OF DOCTORS	NUMBER OF DOCTORS WITH OPS	% WITH OPS**
PEDIATRICIAN	61	11	18,0%
FAMILY DOCTOR	886	256	28,9%
THERAPIST	51	6	11,8%
TOTAL	998	273	27,4%

\*\*OPS - optimal practice size

**CURRENT POPULATION** 

QUANTITY OF SUBMITTED DECLARATIONS\*\*

POPULATION WITH DECLARATIONS

509 515

1 385 787

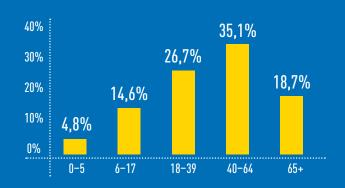
\*\*As of 30.06.2023

### BREAKDOWN OF DECLARATIONS

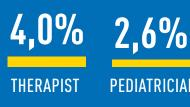
### BY PATIENT'S GENDER













QUANTITY OF PROVIDERS THAT PROVIDED SERVICES

SERVICES PROVIDED

(TOTAL)

AMOUNTS PAID FOR SERVICES PROVIDED

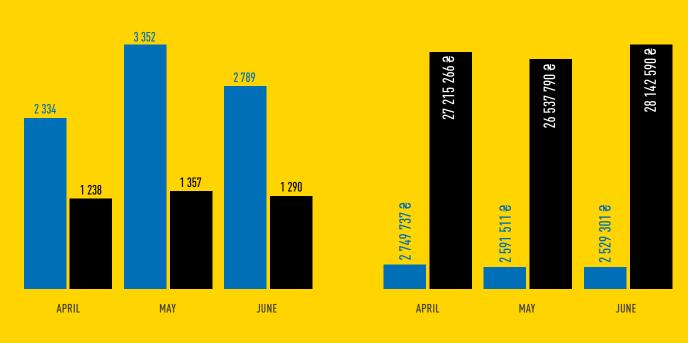
36

12 360

89 766 196 €

GROUPS OF SERVICES	PROVIDERS	SERVICES PROVIDED	AMOUNTS PAID
OUTPATIENT SERVICES	31	8 475	7 870 549 ₴
Bronchoscopy	5	178	296 154 ₴
Hysteroscopy	16	759	2 433 317 ₴
Esophagogastroduodenoscopy	27	2 724	2 868 214 ₴
Colonoscopy	17	840	1 252 635 ₴
Mammography	4	3 889	921 120 ₴
Cystoscopy	9	85	99 109 곧
INPATIENT SERVICES	21	3 885	81 895 647 ₴
Health care for newborns in complicated neonatal cases	3	319	14 296 205 곧
Health care at acute myocardial infarction	2	313	12 461 967 ₴
Health care at acute cerebral stroke	9	1 284	23 083 437 €
Health care at childbirth	16	1 969	32 054 038 €

# DYNAMICS IN THE QUANTITY OF SERVICES PROVIDED AND AMOUNTS PAID



OUTPATIENT SERVICES •

INPATIENT SERVICES

### BY PROPERTY STATUS

PROPERTY STATUS	AMOUNTS PAID	QUANTITY OF PROVIDERS
COMMUNAL	1 479 131 301 <del>8</del>	116
PRIVATE (WITHOUT PE)	16 869 501 <del>8</del>	15
PE	12 892 265 <del>2</del>	32

TOTAL PAYMENTS

1 508 893 068 2

BY TYPES OF CARE

EMERGENCY 109 887 193 2

PRIMARY 265 887 943 <del>2</del>

SPECIALIZED
1133117932€

### BREAKDOWN OF PAYMENTS, BY TYPES OF CARE

### QUANTITY OF PATIENTS WHO RECEIVED SERVICES (TOTAL)

498 821

TYPE OF CARE	QUANTITY OF PROVIDERS	QUANTITY OF PATIENTS WHO RECEIVED SERVICES	AMOUNTS PAID
General outpatient services	51	291 978	158 369 026 ₴
Pregnancy management	32	5 655	8 581 548 ₴
Hemodialysis	1	310	29 511 037 <del>€</del>
Research	4		364 925 ₴
Emergency care	1		109 887 193 ₴
Staff retention	55		6 007 890 ₴
TB treatment	41	724	12 298 803 <del>≷</del>
Health care for people with HIV	7	1 753	1 732 215 €
Medical rehabilitation	16	5 359	83 761 039 €
Oncology	3	2 791	62 489 781 <del>€</del>
Palliative care	48	4 081	40 888 344 €
Primary health care	110	372 479	265 255 807 <del>2</del>
Priority outpatient services	31	7 947	7 870 549 €
Priority inpatient services	20	3 877	81 895 647 €
Mental health care	35	3 596	46 163 844 €
General inpatient services	45	56 938	590 642 427 €
Dental care	24	18 910	3 172 994 €

<sup>\*</sup> Payments to medical care providers under the medical guarantee program for the 2nd quarter of 2023 (as of 01.12.23)



QUANTITY OF PROVIDERS	QUANTITY OF PATIENTS WHO RECEIVED SERVICES (TOTAL)	AMOUNTS PAID
16	5 359	83 761 039 <del>2</del>

BY PROVIDER PROPERTY STATUS				
PROPERTY STATUS	AMOUNTS PAID	QUANTITY OF PROVIDERS		
COMMUNAL	71 925 901 용	14		
PRIVATE (WITHOUT PE)	11 835 138 <del>2</del>	2		

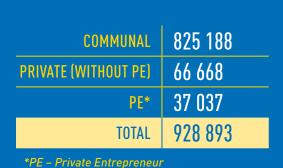
GROUP OF SERVICES	QUANTITY OF PROVIDERS	QUANTITY OF PATIENTS WHO RECEIVED SERVICES	AMOUNTS PAID
Medical rehabilitation of babies born prematurely and/or sick, during the first three years of life	5	117	735 760 €
Rehabilitation assistance to adults and children in inpatient settings	12	3 230	63 322 059 €
Rehabilitation assistance to adults and children in outpatient settings	15	2 045	19 703 220 <del>2</del>

<sup>\*</sup> Total amount (as of 11.12.23) paid to providers under rehabilitation packages for the 2nd quarter of 2023

# Volyn oblast

### **DECLARATIONS SUBMITTED TO PHC PHYSICIANS**





SPECIALTY	NUMBER OF DOCTORS	NUMBER OF DOCTORS WITH OPS	% WITH OPS**
PEDIATRICIAN	146	67	45,9%
FAMILY DOCTOR	504	132	26,2%
THERAPIST	85	5	5,9%
TOTAL	735	204	27,8%

\*\*OPS - optimal practice size

CURRENT POPULATION

1021356

QUANTITY OF SUBMITTED DECLARATIONS\*\*

928 893

POPULATION WITH DECLARATIONS

90,9%

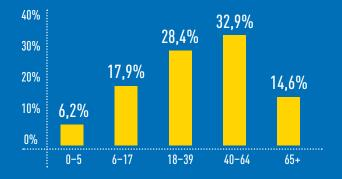
\*\*As of 30.06.2023

### BREAKDOWN OF DECLARATIONS

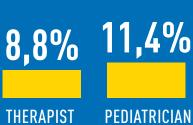
### BY PATIENT'S GENDER

53,4%









QUANTITY OF PROVIDERS THAT PROVIDED SERVICES

SERVICES PROVIDED
(TOTAL)

AMOUNTS PAID FOR SERVICES PROVIDED

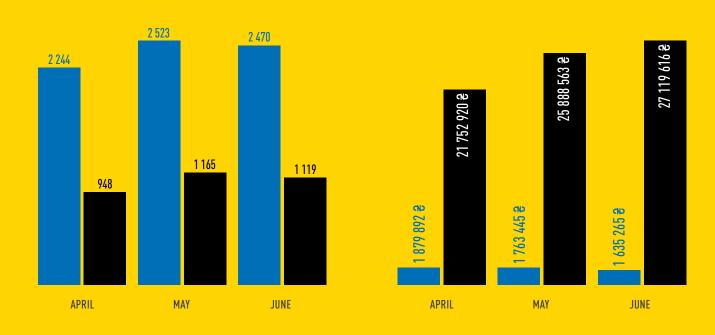
24

10 469

80 039 701 <del>2</del>

GROUPS OF SERVICES	PROVIDERS	SERVICES PROVIDED	AMOUNTS PAID
OUTPATIENT SERVICES	22	7 237	5 278 602 <del>2</del>
Bronchoscopy	5	59	92 301 <del>은</del>
Hysteroscopy	14	342	859 267 곧
Esophagogastroduodenoscopy	20	2 696	2 894 043 큰
Colonoscopy	15	558	812 631 곧
Mammography	8	3 400	487 680 근
Cystoscopy	6	182	132 680 근
INPATIENT SERVICES	16	3 232	74 761 099 ₴
Health care for newborns in complicated neonatal cases	2	261	13 225 860 <del>€</del>
Health care at acute myocardial infarction	3	205	7 460 556 <del>2</del>
Health care at acute cerebral stroke	7	837	19 320 234 €
Health care at childbirth	13	1 929	34 754 449 €

# DYNAMICS IN THE QUANTITY OF SERVICES PROVIDED AND AMOUNTS PAID



INPATIENT SERVICES

**OUTPATIENT SERVICES** 

### BY PROPERTY STATUS

PROPERTY STATUS	AMOUNTS PAID	QUANTITY OF PROVIDERS
COMMUNAL	1 051 721 561 <del>8</del>	59
PRIVATE (WITHOUT PE)	10 790 997 <del>2</del>	6
PE	8 175 506 €	20

BY TYPES OF CARE

T4 027 133 <del>2</del>

PRIMARY 177 599 742 <del>2</del>

SPECIALIZED 819 061 188 €

### **TOTAL PAYMENTS**

1 070 688 063 2

### BREAKDOWN OF PAYMENTS, BY TYPES OF CARE

### QUANTITY OF PATIENTS WHO RECEIVED SERVICES (TOTAL)

371 805

TYPE OF CARE	QUANTITY OF PROVIDERS	QUANTITY OF PATIENTS WHO RECEIVED SERVICES	AMOUNTS PAID
General outpatient services	35	220 300	116 369 280 €
Pregnancy management	24	5 788	8 961 186 €
Hemodialysis	5	269	20 873 036 ₴
Research	2		932 881 €
Emergency care	1		74 027 133 ₴
Staff retention	28		3 858 128 €
TB treatment	15	516	10 435 140 €
Health care for people with HIV	6	1 649	1 681 758 <del>2</del>
Medical rehabilitation	13	4 655	58 499 976 <del>2</del>
Oncology	3	1 276	14 575 735 <del>2</del>
Palliative care	38	2 715	30 626 085 <del>€</del>
Primary health care	61	275 083	177 203 838 €
Priority outpatient services	22	6 626	5 278 602 €
Priority inpatient services	16	3 218	74 761 099 <del>2</del>
Mental health care	18	4 043	50 369 419 <del>2</del>
General inpatient services	27	40 559	419 207 267 €
Dental care	17	21 155	3 027 499 €

<sup>\*</sup> Payments to medical care providers under the medical quarantee program for the 2nd quarter of 2023 (as of 01.12.23)

QUANTITY OF PROVIDERS	QUANTITY OF PATIENTS WHO RECEIVED SERVICES (TOTAL)	AMOUNTS PAID
13	4 655	58 499 976 <del>2</del>

BY PROVIDER PROPERTY STATUS				
PROPERTY STATUS	AMOUNTS PAID	QUANTITY OF PROVIDERS		
COMMUNAL	58 499 976 <del>원</del>	13		

GROUP OF SERVICES	QUANTITY OF PROVIDERS	QUANTITY OF PATIENTS WHO RECEIVED SERVICES	AMOUNTS PAID
Medical rehabilitation of babies born prematurely and/or sick, during the first three years of life	6	483	2 477 780 운
Rehabilitation assistance to adults and children in inpatient settings	11	1 516	31 752 936 ₴
Rehabilitation assistance to adults and children in outpatient settings	13	2 704	24 269 260 €

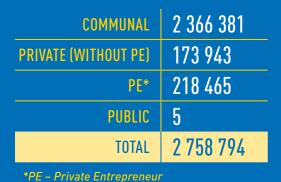
<sup>\*</sup> Total amount (as of 11.12.23) paid to providers under rehabilitation packages for the 2nd quarter of 2023



# **Dnipropetrovsk oblast**







SPECIALTY	NUMBER OF DOCTORS	NUMBER OF DOCTORS WITH OPS	% WITH OPS**
PEDIATRICIAN	257	78	30,4%
FAMILY DOCTOR	1 491	637	42,7%
THERAPIST	215	35	16,3%
TOTAL	1 963	750	38,2%

\*\*OPS - optimal practice size

CURRENT POPULATION

3 096 485

QUANTITY OF SUBMITTED DECLARATIONS\*\*

2 758 794

POPULATION WITH DECLARATIONS

89,1%

\*\*As of 30.06.2023

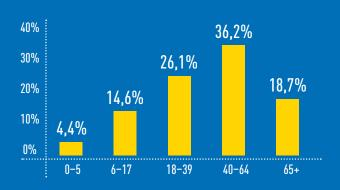
### BREAKDOWN OF DECLARATIONS

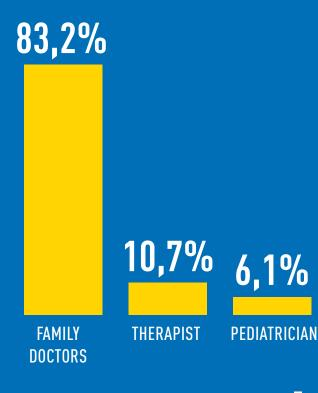
### BY PATIENT'S GENDER

55 2% WOMEN



### BY PATIENTS' AGE BANDS





QUANTITY OF PROVIDERS THAT PROVIDED SERVICES

SERVICES PROVIDED (TOTAL)

AMOUNTS PAID FOR SERVICES PROVIDED

69

35 406

208 993 364 €

GROUPS OF SERVICES	PROVIDERS	SERVICES PROVIDED	AMOUNTS PAID
OUTPATIENT SERVICES	68	27 879	19 359 374 <del>2</del>
Bronchoscopy	20	631	722 543 €
Hysteroscopy	31	896	3 112 136 문
Esophagogastroduodenoscopy	56	5 978	6 812 107 ਵ
Colonoscopy	48	2 569	3 887 886 ਵ
Mammography	30	16 983	3 881 520 ਵ
Cystoscopy	27	822	943 182 ₴
INPATIENT SERVICES	27	7 527	189 633 990 ₴
Health care for newborns in complicated neonatal cases	7	802	39 758 304 곧
Health care at acute myocardial infarction	6	896	32 928 302 €
Health care at acute cerebral stroke	16	2 725	52 517 013 €
Health care at childbirth	17	3 104	64 430 371 ₴

# DYNAMICS IN THE QUANTITY OF SERVICES PROVIDED AND AMOUNTS PAID



INPATIENT SERVICES

**OUTPATIENT SERVICES** 

### BY PROPERTY STATUS

PROPERTY STATUS	AMOUNTS PAID	QUANTITY OF PROVIDERS
COMMUNAL	2 998 034 453 <del>8</del>	150
PRIVATE (WITHOUT PE)	112 420 135 <del>2</del>	41
PE	37 615 807 €	76

BY TYPES OF CARE

228 907 146 <del>2</del>

PRIMARY 509 565 124 €

SPECIALIZED 2 409 598 124 <del>2</del>

**TOTAL PAYMENTS** 

3 148 070 395 €

### BREAKDOWN OF PAYMENTS, BY TYPES OF CARE

### QUANTITY OF PATIENTS WHO RECEIVED SERVICES (TOTAL)

1 075 273

TYPE OF CARE	QUANTITY OF PROVIDERS	QUANTITY OF PATIENTS WHO RECEIVED SERVICES	AMOUNTS PAID
General outpatient services	93	621 496	406 243 403 €
Pregnancy management	57	8 408	13 104 192 €
Hemodialysis	8	502	48 236 676 €
Research	28		3 490 010 €
Emergency care	1		228 907 146 <del>2</del>
Staff retention	78		15 350 772 €
TB treatment	25	1 652	20 051 961 <del>2</del>
Health care for people with HIV	37	22 482	23 723 600 €
Medical rehabilitation	36	13 987	184 512 511 <del>€</del>
Oncology	10	5 051	159 171 549 <del>2</del>
Palliative care	67	5 709	83 219 301 €
Primary health care	183	750 763	509 184 746 <del>2</del>
Priority outpatient services	68	25 785	19 359 374 ₴
Priority inpatient services	27	7 655	189 633 990 €
Mental health care	61	15 575	114 972 994 €
General inpatient services	72	130 956	1 120 838 189 €
Dental care	36	46 426	8 069 981 €

<sup>\*</sup> Payments to medical care providers under the medical guarantee program for the 2nd quarter of 2023 (as of 01.12.23)

QUANTITY OF PROVIDERS	QUANTITY OF PATIENTS WHO RECEIVED SERVICES (TOTAL)	AMOUNTS PAID
35	13 987	184 512 511 <del>2</del>

BY PROVIDER PROPERTY STATUS			
PROPERTY STATUS	AMOUNTS PAID	QUANTITY OF PROVIDERS	
COMMUNAL	136 797 890 €	30	
PRIVATE (WITHOUT PE)	47 714 621 <del>8</del>	6	

GROUP OF SERVICES	QUANTITY OF PROVIDERS	QUANTITY OF PATIENTS WHO RECEIVED SERVICES	AMOUNTS PAID
Medical rehabilitation of babies born prematurely and/or sick, during the first three years of life	14	1 111	7 422 520 용
Rehabilitation assistance to adults and children in inpatient settings	22	5 491	104 844 851 용
Rehabilitation assistance to adults and children in outpatient settings	30	7 512	72 245 140 €

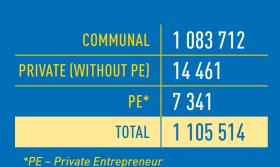
<sup>\*</sup> Total amount (as of 11.12.23) paid to providers under rehabilitation packages for the 2nd quarter of 2023



# Donetsk oblast

### **DECLARATIONS SUBMITTED TO PHC PHYSICIANS**





SPECIALTY	NUMBER OF DOCTORS	NUMBER OF DOCTORS WITH OPS	% WITH OPS**
PEDIATRICIAN	169	12	7,1%
FAMILY DOCTOR	494	135	27,3%
THERAPIST	185	27	14,6%
TOTAL	848	174	20,5%

\*\*OPS - optimal practice size

CURRENT POPULATION

4 059 372

QUANTITY OF SUBMITTED DECLARATIONS\*\*

1 105 514

POPULATION WITH DECLARATIONS

27,2%

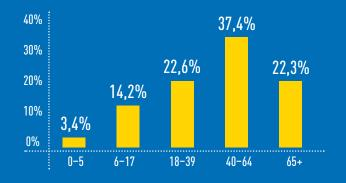
\*\*As of 30.06.2023

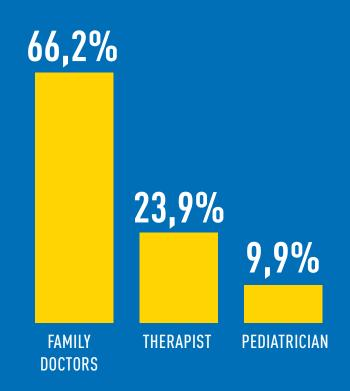
### **BREAKDOWN OF DECLARATIONS**

### BY PATIENT'S GENDER









QUANTITY OF PROVIDERS
THAT PROVIDED SERVICES

SERVICES PROVIDED

(TOTAL)

AMOUNTS PAID FOR SERVICES PROVIDED

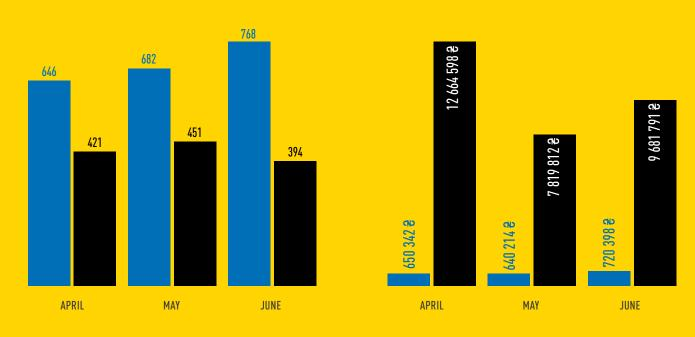
21

3 362

32 177 155 €

GROUPS OF SERVICES	PROVIDERS	SERVICES PROVIDED	AMOUNTS PAID
OUTPATIENT SERVICES	18	2 096	2 010 954 ₴
Bronchoscopy	2	39	78 423 ₴
Hysteroscopy	7	123	409 764 공
Esophagogastroduodenoscopy	15	876	922 313 ₴
Colonoscopy	8	281	362 082 €
Mammography	7	712	172 080 ₴
Cystoscopy	3	65	66 292 ₴
INPATIENT SERVICES	10	1 266	30 166 201 €
Health care for newborns in complicated neonatal cases	2	171	8 984 655 €
Health care at acute myocardial infarction			
Health care at acute cerebral stroke	9	803	16 428 528 ₴
Health care at childbirth	5	292	4 753 018 ₴

# DYNAMICS IN THE QUANTITY OF SERVICES PROVIDED AND AMOUNTS PAID



OUTPATIENT SERVICES

INPATIENT SERVICES

### BY PROPERTY STATUS

PROPERTY STATUS	AMOUNTS PAID	QUANTITY OF PROVIDERS
COMMUNAL	899 600 077 <del>2</del>	91
PRIVATE (WITHOUT PE)	103 822 €	3
PE	777 110 <del>2</del>	2

BY TYPES OF CARE

EMERGENCY 165 698 078 2

PRIMARY 126 361 997 <del>2</del>

specialized 608 420 934 €

TOTAL PAYMENTS

900 481 009 2

### BREAKDOWN OF PAYMENTS, BY TYPES OF CARE

QUANTITY OF PATIENTS WHO RECEIVED SERVICES (TOTAL)

213 178

TYPE OF CARE	QUANTITY OF PROVIDERS	QUANTITY OF PATIENTS WHO RECEIVED SERVICES	AMOUNTS PAID
General outpatient services	8	21 242	9 118 589 ₴
Pregnancy management	11	1 071	1 673 394 은
Hemodialysis	2	52	3 185 224 €
Research	12		1 526 050 €
Emergency care	1		165 698 078 ₴
Staff retention	42		153 653 913 €
TB treatment	14	96	179 525 €
Health care for people with HIV	15	3 220	3 785 235 €
Medical rehabilitation	6	1 254	11 727 784 €
Oncology	3	1 017	9 807 669 €
Palliative care	20	1 227	9 248 745 €
Primary health care	27	130 374	126 143 859 <del>€</del>
Priority outpatient services	17	2 024	2 010 954 은
Priority inpatient services	10	1 256	30 166 201 €
Mental health care	8	629	668 175 €
General inpatient services	39	112 084	371 244 114 €
Dental care	8	5 234	643 500 €

<sup>\*</sup> Payments to medical care providers under the medical quarantee program for the 2nd quarter of 2023 (as of 01.12.23)



QUANTITY OF PROVIDERS	QUANTITY OF PATIENTS WHO RECEIVED SERVICES (TOTAL)	AMOUNTS PAID
6	1 254	11 727 784 <del>2</del>

BY PROVIDER PROPERTY STATUS			
PROPERTY STATUS	AMOUNTS PAID	QUANTITY OF PROVIDERS	
COMMUNAL	11 727 784 운	6	

GROUP OF SERVICES	QUANTITY OF PROVIDERS	QUANTITY OF PATIENTS WHO RECEIVED SERVICES	AMOUNTS PAID
Medical rehabilitation of babies born prematurely and/or sick, during the first three years of life	1	68	443 620 용
Rehabilitation assistance to adults and children in inpatient settings	4	178	4 218 704 문
Rehabilitation assistance to adults and children in outpatient settings	6	1 010	7 065 460 운

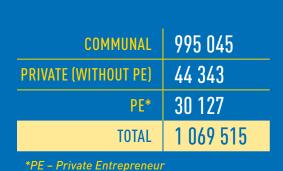
<sup>\*</sup> Total amount (as of 11.12.23) paid to providers under rehabilitation packages for the 2nd quarter of 2023



# Zhytomyr oblast

### DECLARATIONS SUBMITTED TO PHC PHYSICIANS





SPECIALTY	NUMBER OF DOCTORS	NUMBER OF DOCTORS WITH OPS	% WITH OPS**
PEDIATRICIAN	217	49	22,6%
FAMILY DOCTOR	564	155	27,5%
THERAPIST	58	1	1,7%
TOTAL	839	205	24,4%

\*\*OPS - optimal practice size

**CURRENT POPULATION** 

QUANTITY OF SUBMITTED DECLARATIONS\*\*

**179 032 1 069 515** 

POPULATION WITH DECLARATIONS

90,7%

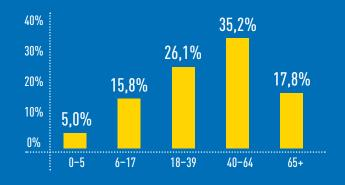
\*\*As of 30.06.2023

### **BREAKDOWN OF DECLARATIONS**

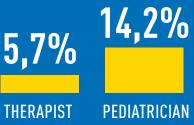
### BY PATIENT'S GENDER











QUANTITY OF PROVIDERS THAT PROVIDED SERVICES

SERVICES PROVIDED

(TOTAL)

AMOUNTS PAID FOR SERVICES PROVIDED

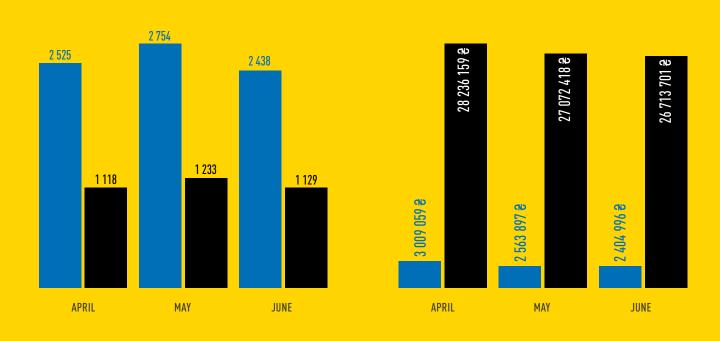
31

11 197

90 000 229 €

GROUPS OF SERVICES	PROVIDERS	SERVICES PROVIDED	AMOUNTS PAID
OUTPATIENT SERVICES	29	7 717	7 977 952 ₴
Bronchoscopy	11	229	378 090 ₴
Hysteroscopy	13	217	772 612 ₴
Esophagogastroduodenoscopy	27	2 920	3 597 955 ₴
Colonoscopy	22	1 278	2 187 810 군
Mammography	5	2 806	776 880 ₴
Cystoscopy	11	267	264 605 ₴
INPATIENT SERVICES	14	3 480	82 022 277 ₴
Health care for newborns in complicated neonatal cases	3	489	18 746 781 ₴
Health care at acute myocardial infarction	4	262	11 622 061 ₴
Health care at acute cerebral stroke	9	1 058	20 044 455 ₴
Health care at childbirth	9	1 671	31 608 980 근

## DYNAMICS IN THE QUANTITY OF SERVICES PROVIDED AND AMOUNTS PAID



INPATIENT SERVICES

**OUTPATIENT SERVICES** 

### BY PROPERTY STATUS

PROPERTY STATUS	AMOUNTS PAID	QUANTITY OF PROVIDERS
COMMUNAL	1 161 181 763 €	94
PRIVATE (WITHOUT PE)	11 828 466 <del>8</del>	12
PE	8 810 873 <del>2</del>	13

EMERGENCY **85** 707 574 **2** 

BY TYPES OF CARE

PRIMARY 206 236 147 €

SPECIALIZED **889 877 380 €** 

### TOTAL PAYMENTS

1 181 821 101 2

### BREAKDOWN OF PAYMENTS, BY TYPES OF CARE

### QUANTITY OF PATIENTS WHO RECEIVED SERVICES (TOTAL)

432 008

TYPE OF CARE	QUANTITY OF PROVIDERS	QUANTITY OF PATIENTS WHO RECEIVED SERVICES	AMOUNTS PAID
General outpatient services	43	260 373	148 756 510 <del>2</del>
Pregnancy management	20	4 264	6 589 038 ₴
Hemodialysis	2	255	18 056 723 €
Research	1		447 199 곧
Emergency care	1		85 707 574 <del>2</del>
Staff retention	42		4 724 572 €
TB treatment	18	433	4 654 541 €
Health care for people with HIV	6	2 367	2 554 854 €
Medical rehabilitation	17	2 899	41 992 279 <del>€</del>
Oncology	5	2 103	58 360 599 <del>€</del>
Palliative care	36	2 264	18 370 780 <del>€</del>
Primary health care	81	314 753	205 921 763 <del>2</del>
Priority outpatient services	29	6 808	7 977 952 ₴
Priority inpatient services	14	3 454	82 022 277 <del>≷</del>
Mental health care	23	4 523	49 359 322 <del>€</del>
General inpatient services	36	47 715	441 841 338 <del>€</del>
Dental care	24	23 538	4 483 779 ₴

<sup>\*</sup> Payments to medical care providers under the medical quarantee program for the 2nd quarter of 2023 (as of 01.12.23)

QUANTITY OF PROVIDERS	QUANTITY OF PATIENTS WHO RECEIVED SERVICES (TOTAL)	AMOUNTS PAID
13	2 899	41 992 279 €

BY PROVIDER PROPERTY STATUS			
PROPERTY STATUS	AMOUNTS PAID	QUANTITY OF PROVIDERS	
COMMUNAL	41 061 759 운	16	
PRIVATE (WITHOUT PE)	930 520 €	1	

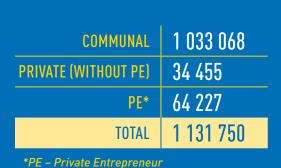
GROUP OF SERVICES	QUANTITY OF PROVIDERS	QUANTITY OF PATIENTS WHO RECEIVED SERVICES	AMOUNTS PAID
Medical rehabilitation of babies born prematurely and/or sick, during the first three years of life	4	370	2 228 920 용
Rehabilitation assistance to adults and children in inpatient settings	10	1 393	30 274 219 ₴
Rehabilitation assistance to adults and children in outpatient settings	13	1 153	9 489 140 운

<sup>\*</sup> Total amount (as of 11.12.23) paid to providers under rehabilitation packages for the 2nd quarter of 2023

# Zakarpattia oblast







SPECIALTY	NUMBER OF DOCTORS	NUMBER OF DOCTORS WITH OPS	% WITH OPS**
PEDIATRICIAN	83	17	20,5%
FAMILY DOCTOR	730	229	31,4%
THERAPIST	56	6	10,7%
TOTAL	869	252	29,0%

\*\*OPS - optimal practice size

**CURRENT POPULATION** 

QUANTITY OF SUBMITTED DECLARATIONS\*\*

244 476 1 131 750

POPULATION WITH DECLARATIONS

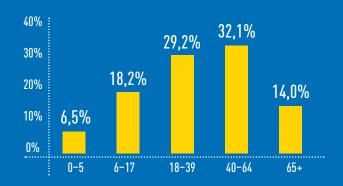
\*\*As of 30.06.2023

### BREAKDOWN OF DECLARATIONS

### BY PATIENT'S GENDER

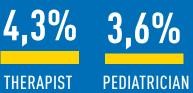
WOMEN











QUANTITY OF PROVIDERS THAT PROVIDED SERVICES

SERVICES PROVIDED

(TOTAL)

AMOUNTS PAID FOR SERVICES PROVIDED

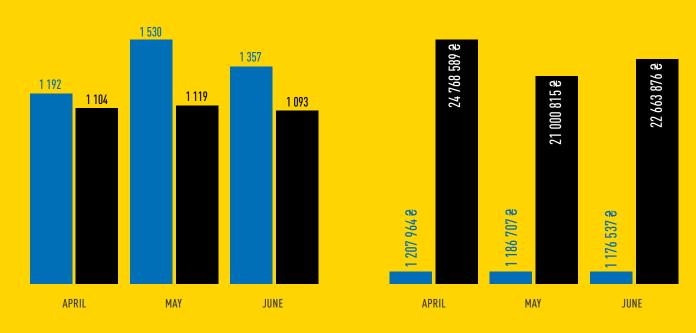
**22** 

7 395

72 004 488 <del>2</del>

GROUPS OF SERVICES	PROVIDERS	SERVICES PROVIDED	AMOUNTS PAID
OUTPATIENT SERVICES	18	4 079	3 571 208 <del>2</del>
Bronchoscopy	6	158	220 336 ₴
Hysteroscopy	8	150	525 537 ₴
Esophagogastroduodenoscopy	15	1 382	1 415 575 운
Colonoscopy	14	592	843 489 근
Mammography	6	1 670	399 360 ₴
Cystoscopy	8	127	166 911 ₴
INPATIENT SERVICES	16	3 316	68 433 280 €
Health care for newborns in complicated neonatal cases	4	194	9 694 304 €
Health care at acute myocardial infarction	3	258	9 423 220 €
Health care at acute cerebral stroke	9	813	14 438 643 근
Health care at childbirth	11	2 051	34 877 113 €

# DYNAMICS IN THE QUANTITY OF SERVICES PROVIDED AND AMOUNTS PAID



OUTPATIENT SERVICES

INPATIENT SERVICES

### BY PROPERTY STATUS

PROPERTY STATUS	AMOUNTS PAID	QUANTITY OF PROVIDERS
COMMUNAL	990 873 820 <del>2</del>	75
PRIVATE (WITHOUT PE)	7 100 480 <del>2</del>	19
PE	13 409 241 <del>8</del>	39

BY TYPES OF CARE

90 171 107 **2** 

PRIMARY 226 154 286 €

SPECIALIZED 695 058 148 €

### TOTAL PAYMENTS

1 011 383 541 2

### BREAKDOWN OF PAYMENTS, BY TYPES OF CARE

QUANTITY OF PATIENTS WHO RECEIVED SERVICES (TOTAL)

362 020

TYPE OF CARE	QUANTITY OF PROVIDERS	QUANTITY OF PATIENTS WHO RECEIVED SERVICES	AMOUNTS PAID
General outpatient services	41	187 069	78 652 970 <del>€</del>
Pregnancy management	24	4 422	6 111 936 ₴
Hemodialysis	2	294	22 982 455 <del>€</del>
Research	11		1 005 866 €
Emergency care	1		90 171 107 <del>2</del>
Staff retention	34		6 102 814 €
TB treatment	14	758	14 316 086 <del>≷</del>
Health care for people with HIV	7	508	671 953 ₴
Medical rehabilitation	12	1 748	22 385 154 <del>€</del>
Oncology	6	1 601	46 801 971 <del>€</del>
Palliative care	34	1 554	16 935 648 €
Primary health care	97	276 491	225 918 653 <del>2</del>
Priority outpatient services	17	3 776	3 571 208 €
Priority inpatient services	16	3 405	68 433 280 <del>2</del>
Mental health care	9	1 985	24 185 943 근
General inpatient services	30	38 741	379 896 768 €
Dental care	20	13 090	3 239 730 €

<sup>\*</sup> Payments to medical care providers under the medical quarantee program for the 2nd quarter of 2023 (as of 01.12.23)



QUANTITY OF PROVIDERS	QUANTITY OF PATIENTS WHO RECEIVED SERVICES (TOTAL)	AMOUNTS PAID
13	1 748	22 385 154 <del>2</del>

BY PROVIDER PROPERTY STATUS				
PROPERTY STATUS	AMOUNTS PAID	QUANTITY OF PROVIDERS		
COMMUNAL	22 374 334 운	11		
PRIVATE (WITHOUT PE)	10 820 <del>2</del>	1		

GROUP OF SERVICES	QUANTITY OF PROVIDERS	QUANTITY OF PATIENTS WHO RECEIVED SERVICES	AMOUNTS PAID
Medical rehabilitation of babies born prematurely and/or sick, during the first three years of life	7	251	2 218 100 €
Rehabilitation assistance to adults and children in inpatient settings	8	695	13 848 174 용
Rehabilitation assistance to adults and children in outpatient settings	11	808	6 318 880 €

<sup>\*</sup> Total amount (as of 11.12.23) paid to providers under rehabilitation packages for the 2nd quarter of 2023

# Zaporizhzhia oblast

### DECLARATIONS SUBMITTED TO PHC PHYSICIANS





SPECIALTY	NUMBER OF DOCTORS	NUMBER OF DOCTORS WITH OPS	% WITH OPS**
PEDIATRICIAN	254	39	15,4%
FAMILY DOCTOR	774	123	15,9%
THERAPIST	126	10	7,9%
TOTAL	1 154	172	14,9%

<sup>\*\*</sup>OPS - optimal practice size

**CURRENT POPULATION** 

QUANTITY OF SUBMITTED DECLARATIONS\*\*

POPULATION WITH DECLARATIONS

638 462 1 329 085

81,1%

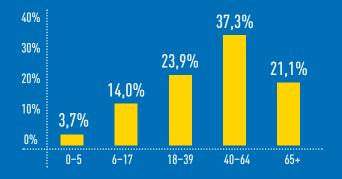
\*\*As of 30.06.2023

### BREAKDOWN OF DECLARATIONS

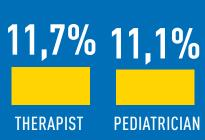
### BY PATIENT'S GENDER

WOMEN









QUANTITY OF PROVIDERS THAT PROVIDED SERVICES

SERVICES PROVIDED

(TOTAL)

AMOUNTS PAID FOR SERVICES PROVIDED

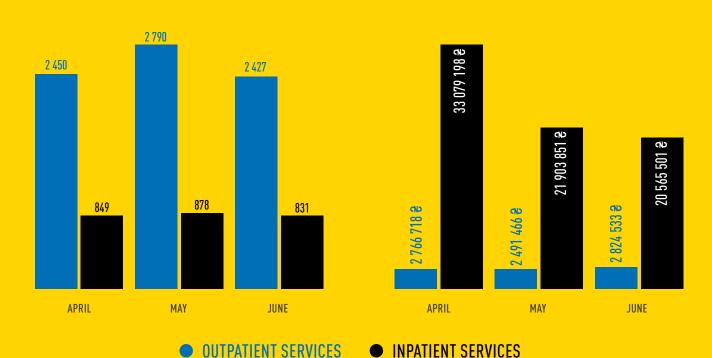
21

10 225

83 631 266 2

GROUPS OF SERVICES	PROVIDERS	SERVICES PROVIDED	AMOUNTS PAID
OUTPATIENT SERVICES	17	7 667	8 082 717 ₴
Bronchoscopy	3	250	332 098 ₴
Hysteroscopy	10	498	1 651 991 근
Esophagogastroduodenoscopy	14	2 160	2 839 797 론
Colonoscopy	10	1 259	2 188 809 은
Mammography	5	3 315	799 200 €
Cystoscopy	9	185	270 822 ₴
INPATIENT SERVICES	11	2 558	75 548 549 ₴
Health care for newborns in complicated neonatal cases	5	292	14 704 621 <del>2</del>
Health care at acute myocardial infarction	3	427	21 610 596 ₴
Health care at acute cerebral stroke	5	1 056	21 862 200 은
Health care at childbirth	4	783	17 371 132 ₴

# DYNAMICS IN THE QUANTITY OF SERVICES PROVIDED AND AMOUNTS PAID



### BY PROPERTY STATUS

PROPERTY STATUS	AMOUNTS PAID	QUANTITY OF PROVIDERS
COMMUNAL	1 310 023 860 €	85
PRIVATE (WITHOUT PE)	41 747 553 <del>8</del>	15
PE	9 090 951 €	18

BY TYPES OF CARE

EMERGENCY 122 447 566 2

PRIMARY 134 914 504 2

SPECIALIZED

1 103 500 295 2

### **TOTAL PAYMENTS**

1 360 862 365 2

### BREAKDOWN OF PAYMENTS, BY TYPES OF CARE

### QUANTITY OF PATIENTS WHO RECEIVED SERVICES (TOTAL)

292 462

TYPE OF CARE	QUANTITY OF PROVIDERS	QUANTITY OF PATIENTS WHO RECEIVED SERVICES	AMOUNTS PAID
General outpatient services	21	147 970	134 906 338 <del>€</del>
Pregnancy management	12	2 198	3 355 434 €
Hemodialysis	4	271	20 842 644 <del>≷</del>
Research			
Emergency care	1		122 447 566 <del>2</del>
Staff retention	71		267 157 177 <del>2</del>
TB treatment	9	15	37 993 ₴
Health care for people with HIV	4	2 007	2 064 271 €
Medical rehabilitation	12	4 255	54 294 035 €
Oncology	5	1 518	64 611 535 ₴
Palliative care	19	961	8 458 824 은
Primary health care	50	202 173	134 774 763 <del>€</del>
Priority outpatient services	17	6 823	8 082 717 €
Priority inpatient services	11	2 497	75 548 549 <del>2</del>
Mental health care	17	1 704	2 557 405 €
General inpatient services	30	76 502	460 800 765 <del>€</del>
Dental care	5	3 278	922 350 ₴

<sup>\*</sup> Payments to medical care providers under the medical quarantee program for the 2nd quarter of 2023 (as of 01.12.23)

QUANTITY OF PROVIDERS	QUANTITY OF PATIENTS WHO RECEIVED SERVICES (TOTAL)	AMOUNTS PAID
11	4 255	54 294 035 <del>2</del>

BY PROVIDER PROPERTY STATUS				
PROPERTY STATUS	AMOUNTS PAID	QUANTITY OF PROVIDERS		
COMMUNAL	44 550 246 <del>2</del>	11		
PRIVATE (WITHOUT PE)	9 743 789 ₴	1		

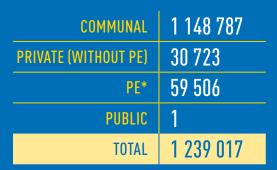
GROUP OF SERVICES	QUANTITY OF PROVIDERS	QUANTITY OF PATIENTS WHO RECEIVED SERVICES	AMOUNTS PAID
Medical rehabilitation of babies born prematurely and/or sick, during the first three years of life	2	415	551 820 용
Rehabilitation assistance to adults and children in inpatient settings	9	1 492	29 343 115 운
Rehabilitation assistance to adults and children in outpatient settings	9	2 379	24 399 100 €

<sup>\*</sup> Total amount (as of 11.12.23) paid to providers under rehabilitation packages for the 2nd quarter of 2023

# Ivano-Frankivsk oblast

### DECLARATIONS SUBMITTED TO PHC PHYSICIANS





SPECIALTY	NUMBER OF DOCTORS	NUMBER OF DOCTORS WITH OPS	% WITH OPS**
PEDIATRICIAN	254	44	17,3%
FAMILY DOCTOR	580	149	25,7%
THERAPIST	273	38	13,9%
TOTAL	1 107	231	20,9%

\*\*OPS - optimal practice size

**CURRENT POPULATION** 

1 351 822

QUANTITY OF SUBMITTED DECLARATIONS\*\*

1 239 017

POPULATION WITH DECLARATIONS

91,7%

\*\*As of 30.06.2023

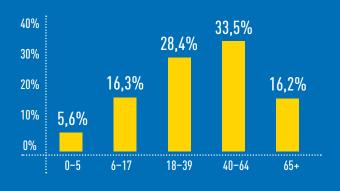
### BREAKDOWN OF DECLARATIONS

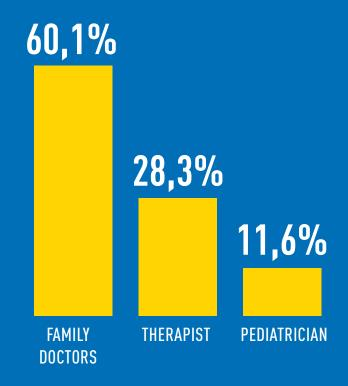
### BY PATIENT'S GENDER

534% 0/0



### BY PATIENTS' AGE BANDS





<sup>\*</sup>PE - Private Entrepreneur

QUANTITY OF PROVIDERS THAT PROVIDED SERVICES

SERVICES PROVIDED (TOTAL)

AMOUNTS PAID FOR SERVICES PROVIDED

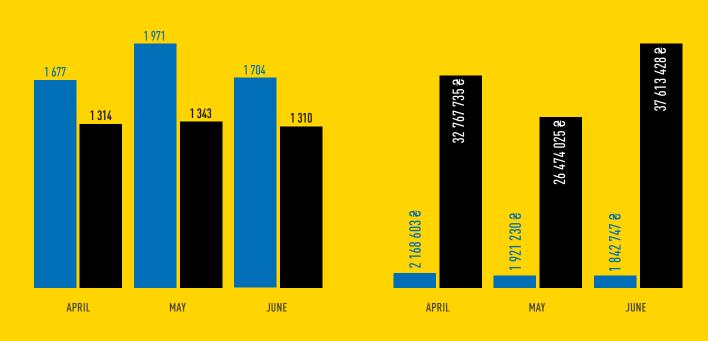
30

9 3 1 9

102 787 767 €

GROUPS OF SERVICES	PROVIDERS	SERVICES PROVIDED	AMOUNTS PAID
OUTPATIENT SERVICES	28	5 352	5 932 580 <del>2</del>
Bronchoscopy	6	181	307 653 €
Hysteroscopy	17	314	1 088 752 운
Esophagogastroduodenoscopy	23	2 238	2 393 251 론
Colonoscopy	20	1 027	1 456 098 군
Mammography	3	1 250	297 840 ₴
Cystoscopy	14	342	388 986 ₴
INPATIENT SERVICES	18	3 967	96 855 187 ₴
Health care for newborns in complicated neonatal cases	3	649	27 404 388 €
Health care at acute myocardial infarction	4	325	11 955 524 ₴
Health care at acute cerebral stroke	9	977	22 315 473 ₴
Health care at childbirth	13	2 016	35 179 802 €

# DYNAMICS IN THE QUANTITY OF SERVICES PROVIDED AND AMOUNTS PAID



INPATIENT SERVICES

**OUTPATIENT SERVICES** 

#### BY PROPERTY STATUS

PROPERTY STATUS	AMOUNTS PAID	QUANTITY OF PROVIDERS
COMMUNAL	1 398 860 970 €	97
PRIVATE (WITHOUT PE)	5 501 683 <del>2</del>	15
PE	12 081 679 <del>8</del>	39

BY TYPES OF CARE

97 962 980 <del>2</del>

PRIMARY 249 148 859 €

SPECIALIZED
1 069 332 493 €

## **TOTAL PAYMENTS**

1 416 444 332 2

#### BREAKDOWN OF PAYMENTS, BY TYPES OF CARE

## QUANTITY OF PATIENTS WHO RECEIVED SERVICES (TOTAL)

TYPE OF CARE	QUANTITY OF PROVIDERS	QUANTITY OF PATIENTS WHO RECEIVED SERVICES	AMOUNTS PAID
General outpatient services	55	288 472	197 998 186 <del>2</del>
Pregnancy management	30	4 591	6 932 520 €
Hemodialysis	9	474	36 947 981 ₴
Research	4		261 419 €
Emergency care	1		97 962 980 ₴
Staff retention	42		6 122 326 €
TB treatment	17	512	8 162 968 ₴
Health care for people with HIV	7	826	899 688 €
Medical rehabilitation	20	3 210	46 363 735 €
Oncology	3	1 636	45 062 909 <del>2</del>
Palliative care	49	3 303	36 449 091 €
Primary health care	116	379 651	248 924 639 <del>2</del>
Priority outpatient services	27	4 804	5 932 580 €
Priority inpatient services	18	3 932	96 855 187 ₴
Mental health care	25	4 280	43 714 113 €
General inpatient services	45	53 313	533 593 695 €
Dental care	31	28 102	4 260 316 ₴

<sup>\*</sup> Payments to medical care providers under the medical quarantee program for the 2nd quarter of 2023 (as of 01.12.23)

QUANTITY OF PROVIDERS	QUANTITY OF PATIENTS WHO RECEIVED SERVICES (TOTAL)	AMOUNTS PAID
16	3 210	46 363 735 <del>€</del>

BY PROVIDER PROPERTY STATUS		
PROPERTY STATUS	AMOUNTS PAID	QUANTITY OF PROVIDERS
COMMUNAL	46 363 735 <del>2</del>	20

GROUP OF SERVICES	QUANTITY OF PROVIDERS	QUANTITY OF PATIENTS WHO RECEIVED SERVICES	AMOUNTS PAID
Medical rehabilitation of babies born prematurely and/or sick, during the first three years of life	4	252	1 666 280 운
Rehabilitation assistance to adults and children in inpatient settings	11	900	22 635 475 <del>8</del>
Rehabilitation assistance to adults and children in outpatient settings	16	2 078	22 061 980 €

<sup>\*</sup> Total amount (as of 11.12.23) paid to providers under rehabilitation packages for the 2nd quarter of 2023

# Kyiv oblast





COMMUNAL	1 538 429
PRIVATE (WITHOUT PE)	147 710
PE*	94 541
PUBLIC	387
TOTAL	1 781 067

SPECIALTY	NUMBER OF DOCTORS	NUMBER OF DOCTORS WITH OPS	% WITH OPS**
PEDIATRICIAN	316	84	26,6%
FAMILY DOCTOR	861	317	36,8%
THERAPIST	217	33	15,2%
TOTAL	1 394	434	31,1%

<sup>\*\*</sup>OPS – optimal practice size

CURRENT POPULATION

\*PE - Private Entrepreneur

QUANTITY OF SUBMITTED DECLARATIONS\*\*

POPULATION WITH DECLARATIONS

1 795 079

1 782 613

99,3%

\*\*As of 30.06.2023

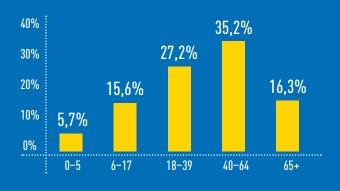
## **BREAKDOWN OF DECLARATIONS**

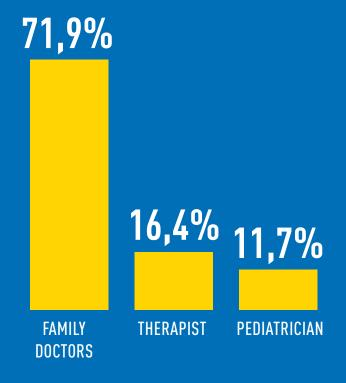
### BY PATIENT'S GENDER

544% 0%



#### BY PATIENTS' AGE BANDS





QUANTITY OF PROVIDERS THAT PROVIDED SERVICES

SERVICES PROVIDED (TOTAL)

AMOUNTS PAID FOR SERVICES PROVIDED

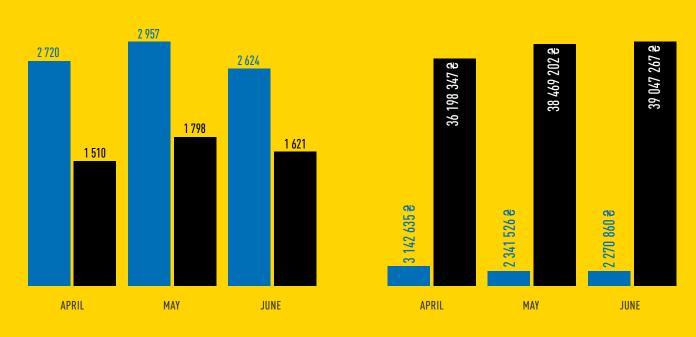
37

13 230

121 469 838 €

GROUPS OF SERVICES	PROVIDERS	SERVICES PROVIDED	AMOUNTS PAID
OUTPATIENT SERVICES	35	8 301	7 755 021 <del>2</del>
Bronchoscopy	8	182	291 824 굳
Hysteroscopy	11	211	1 040 911 ₴
Esophagogastroduodenoscopy	31	2 762	3 506 500 ਵ
Colonoscopy	24	1 093	1 790 430 운
Mammography	12	3 864	925 440 ₴
Cystoscopy	12	189	199 916 ₴
INPATIENT SERVICES	23	4 929	113 714 817 <del>2</del>
Health care for newborns in complicated neonatal cases	5	583	24 048 764 ₴
Health care at acute myocardial infarction	3	538	18 073 667 €
Health care at acute cerebral stroke	12	2 091	43 364 958 ₴
Health care at childbirth	17	1 717	28 227 428 €

## DYNAMICS IN THE QUANTITY OF SERVICES PROVIDED AND AMOUNTS PAID



OUTPATIENT SERVICES

INPATIENT SERVICES

### BY PROPERTY STATUS

PROPERTY STATUS	AMOUNTS PAID	QUANTITY OF PROVIDERS
PUBLIC	55 903 <del>€</del>	1
COMMUNAL	1 351 358 144 <del>8</del>	106
PRIVATE (WITHOUT PE)	18 138 183 <del>8</del>	12
PE	9 783 411 €	34

BY TYPES OF CARE

EMERGENCY 134 710 270 2

PRIMARY 320 726 475 €

923 898 896 <del>2</del>

## **TOTAL PAYMENTS**

1 379 335 641 2

#### BREAKDOWN OF PAYMENTS, BY TYPES OF CARE

## QUANTITY OF PATIENTS WHO RECEIVED SERVICES (TOTAL)

TYPE OF CARE	QUANTITY OF PROVIDERS	QUANTITY OF PATIENTS WHO RECEIVED SERVICES	AMOUNTS PAID
General outpatient services	50	297 689	126 734 107 €
Pregnancy management	37	5 686	9 175 764 ₴
Hemodialysis	10	374	30 605 514 <del>€</del>
Research	14		1 069 562 €
Emergency care	1		134 710 270 ₴
Staff retention	53		6 498 330 ₴
TB treatment	19	569	11 166 226 <del>2</del>
Health care for people with HIV	26	4 394	4 939 931 ₴
Medical rehabilitation	10	1 320	14 400 216 €
Oncology	1	8	80 433 845 <del>2</del>
Palliative care	42	1 701	12 123 516 <del>2</del>
Primary health care	112	477 351	320 389 928 ₴
Priority outpatient services	35	7 654	7 755 021 €
Priority inpatient services	23	4 868	113 714 817 ₴
Mental health care	28	2 708	34 903 087 €
General inpatient services	40	49 247	468 238 619 ₴
Dental care	27	14 192	2 476 890 ₴

<sup>\*</sup> Payments to medical care providers under the medical quarantee program for the 2nd quarter of 2023 (as of 01.12.23)

QUANTITY OF PROVIDERS	QUANTITY OF PATIENTS WHO RECEIVED SERVICES (TOTAL)	AMOUNTS PAID
9	1 320	14 400 216 <del>2</del>

BY PROVIDER PROPERTY STATUS			
PROPERTY STATUS	AMOUNTS PAID	QUANTITY OF PROVIDERS	
COMMUNAL	13 272 571 €	9	
PRIVATE (WITHOUT PE)	1 127 645 <del>2</del>	1	

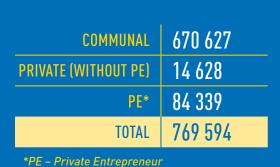
GROUP OF SERVICES	QUANTITY OF PROVIDERS	QUANTITY OF PATIENTS WHO RECEIVED SERVICES	AMOUNTS PAID
Medical rehabilitation of babies born prematurely and/or sick, during the first three years of life	2	58	378 700 €
Rehabilitation assistance to adults and children in inpatient settings	5	379	9 044 316 <del>2</del>
Rehabilitation assistance to adults and children in outpatient settings	8	895	4 977 200 운

<sup>\*</sup> Total amount (as of 11.12.23) paid to providers under rehabilitation packages for the 2nd quarter of 2023

# Kirovohrad oblast

## **DECLARATIONS SUBMITTED TO PHC PHYSICIANS**





SPECIALTY	NUMBER OF DOCTORS	NUMBER OF DOCTORS WITH OPS	% WITH OPS**
PEDIATRICIAN	137	57	41,6%
FAMILY DOCTOR	357	115	32,2%
THERAPIST	102	13	12,7%
TOTAL	596	185	31,0%

\*\*OPS - optimal practice size

903 712

**CURRENT POPULATION** 

QUANTITY OF SUBMITTED DECLARATIONS\*\*

769 594

POPULATION WITH DECLARATIONS

85,2%

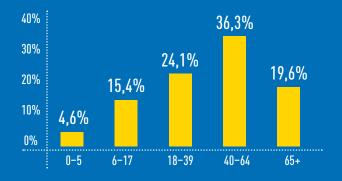
\*\*As of 30.06.2023

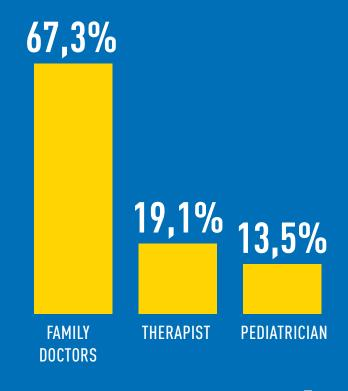
## **BREAKDOWN OF DECLARATIONS**

### BY PATIENT'S GENDER









QUANTITY OF PROVIDERS THAT PROVIDED SERVICES

SERVICES PROVIDED (TOTAL)

AMOUNTS PAID FOR SERVICES PROVIDED

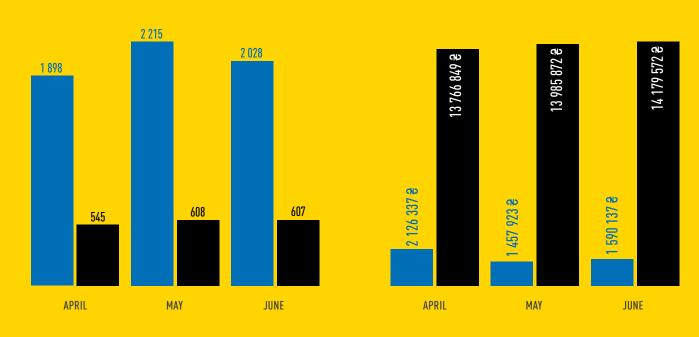
32

7 901

47 106 691 €

GROUPS OF SERVICES	PROVIDERS	SERVICES PROVIDED	AMOUNTS PAID
OUTPATIENT SERVICES	29	6 141	5 174 397 ₴
Bronchoscopy	4	177	290 008 ₴
Hysteroscopy	12	269	1 168 043 운
Esophagogastroduodenoscopy	25	1 518	1 855 480 운
Colonoscopy	12	469	740 925 ₴
Mammography	8	3 378	792 720 ₴
Cystoscopy	7	330	327 221 ₴
INPATIENT SERVICES	15	1 760	41 932 294 ₴
Health care for newborns in complicated neonatal cases	3	96	4 493 999 <del>2</del>
Health care at acute myocardial infarction	1	186	7 269 175 운
Health care at acute cerebral stroke	7	584	13 052 265 €
Health care at childbirth	10	894	17 116 855 ₴

## DYNAMICS IN THE QUANTITY OF SERVICES PROVIDED AND AMOUNTS PAID



OUTPATIENT SERVICES

INPATIENT SERVICES

#### BY PROPERTY STATUS

PROPERTY STATUS	AMOUNTS PAID	QUANTITY OF PROVIDERS
COMMUNAL	836 241 150 <del>2</del>	80
PRIVATE (WITHOUT PE)	35 033 593 <del>8</del>	4
PE	13 151 094 <del>2</del>	30

65 771 559 €

BY TYPES OF CARE

PRIMARY 144 288 625 <del>2</del>

SPECIALIZED 674 365 653 €

**TOTAL PAYMENTS** 

884 425 837 2

#### BREAKDOWN OF PAYMENTS, BY TYPES OF CARE

## QUANTITY OF PATIENTS WHO RECEIVED SERVICES (TOTAL)

TYPE OF CARE	QUANTITY OF PROVIDERS	QUANTITY OF PATIENTS WHO RECEIVED SERVICES	AMOUNTS PAID
General outpatient services	48	179 563	99 350 772 <del>≷</del>
Pregnancy management	25	2 825	4 496 706 €
Hemodialysis	8	275	22 301 514 <del>2</del>
Research	9		524 165 €
Emergency care	1		65 771 559 <del>2</del>
Staff retention	27		4 651 006 €
TB treatment	11	595	11 182 909 <del>2</del>
Health care for people with HIV	11	2 940	2 973 504 €
Medical rehabilitation	13	4 023	51 615 601 <del>2</del>
Oncology	6	2 175	60 797 420 €
Palliative care	32	2 022	21 837 345 €
Primary health care	72	207 975	144 162 321 <del>2</del>
Priority outpatient services	29	5 731	5 174 397 €
Priority inpatient services	15	1 781	41 932 294 공
Mental health care	21	3 009	27 851 073 €
General inpatient services	38	36 500	316 905 551 ₴
Dental care	25	18 057	2 897 700 ₴

<sup>\*</sup> Payments to medical care providers under the medical quarantee program for the 2nd quarter of 2023 (as of 01.12.23)



QUANTITY OF PROVIDERS	QUANTITY OF PATIENTS WHO RECEIVED SERVICES (TOTAL)	AMOUNTS PAID
12	4 023	51 615 601 <del>€</del>

BY PROVIDER PROPERTY STATUS			
PROPERTY STATUS	AMOUNTS PAID	QUANTITY OF PROVIDERS	
COMMUNAL	50 157 692 운	12	
PRIVATE (WITHOUT PE)	1 457 909 운	1	

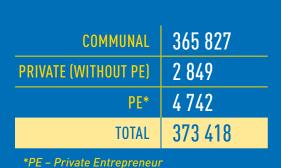
GROUP OF SERVICES	QUANTITY OF PROVIDERS	QUANTITY OF PATIENTS WHO RECEIVED SERVICES	AMOUNTS PAID
Medical rehabilitation of babies born prematurely and/or sick, during the first three years of life	3	151	1 601 360 용
Rehabilitation assistance to adults and children in inpatient settings	10	1 257	28 536 541 운
Rehabilitation assistance to adults and children in outpatient settings	12	2 636	21 477 700 €

<sup>\*</sup> Total amount (as of 11.12.23) paid to providers under rehabilitation packages for the 2nd quarter of 2023

## Luhansk oblast

## DECLARATIONS SUBMITTED TO PHC PHYSICIANS





SPECIALTY	NUMBER OF DOCTORS	NUMBER OF DOCTORS WITH OPS	% WITH OPS**
PEDIATRICIAN	59	2	3,4%
FAMILY DOCTOR	136	36	26,5%
THERAPIST	83	8	9,6%
TOTAL	278	46	16,5%

\*\*OPS - optimal practice size

CURRENT POPULATION

2 102 921

QUANTITY OF SUBMITTED DECLARATIONS\*\*

373 418

POPULATION WITH DECLARATIONS

**17.8%** 

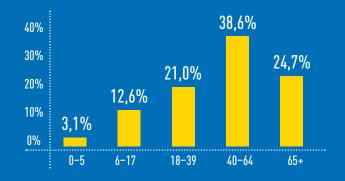
\*\*As of 30.06.2023

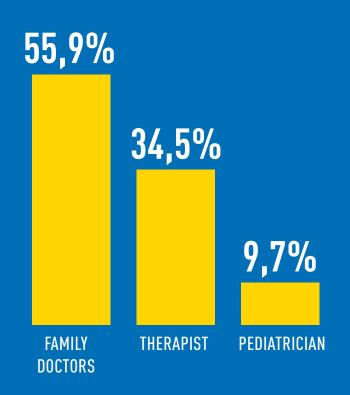
## **BREAKDOWN OF DECLARATIONS**

### BY PATIENT'S GENDER

WOMEN MEN 4







QUANTITY OF PROVIDERS THAT PROVIDED SERVICES

SERVICES PROVIDED

(TOTAL)

AMOUNTS PAID FOR SERVICES PROVIDED

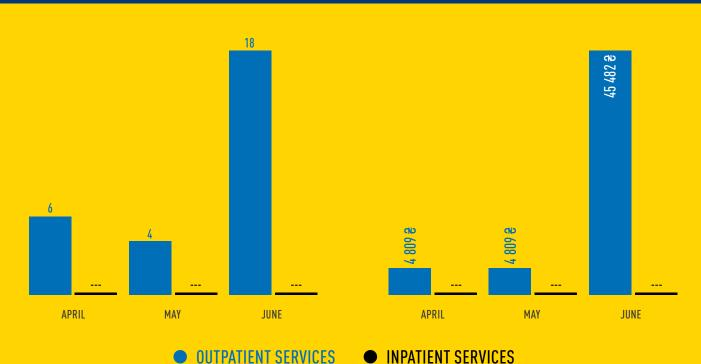
1

28

55 100 <del>2</del>

GROUPS OF SERVICES	PROVIDERS	SERVICES PROVIDED	AMOUNTS PAID
OUTPATIENT SERVICES	1	28	55 100 <del>2</del>
Bronchoscopy			
Hysteroscopy	1	12	31 432 큰
Esophagogastroduodenoscopy			
Colonoscopy			
Mammography			
Cystoscopy	1	16	23 668 €
INPATIENT SERVICES			
Health care for newborns in complicated neonatal cases			
Health care at acute myocardial infarction			
Health care at acute cerebral stroke			
Health care at childbirth			

## DYNAMICS IN THE QUANTITY OF SERVICES PROVIDED AND AMOUNTS PAID



#### BY PROPERTY STATUS

PROPERTY STATUS	AMOUNTS PAID	QUANTITY OF PROVIDERS
COMMUNAL	138 845 432 <del>2</del>	39
PE	73 212 €	1

BY TYPES OF CARE

EMERGENCY 44 646 984 €

PRIMARY 73 212 €

94 198 448 <del>2</del>

## **TOTAL PAYMENTS**

138 918 644 2

#### BREAKDOWN OF PAYMENTS, BY TYPES OF CARE

## QUANTITY OF PATIENTS WHO RECEIVED SERVICES (TOTAL)

TYPE OF CARE	QUANTITY OF PROVIDERS	QUANTITY OF PATIENTS WHO RECEIVED SERVICES	AMOUNTS PAID
General outpatient services	2	6 802	8 380 045 <del>은</del>
Pregnancy management	1	14	20 436 €
Hemodialysis			
Research			
Emergency care	1		44 646 984 ₴
Staff retention	38		80 927 660 €
TB treatment			
Health care for people with HIV	1	21	18 410 ₴
Medical rehabilitation			
Oncology	1	317	2 891 926 €
Palliative care	1	26	38 082 €
Primary health care	1	29 815	73 212 ₴
Priority outpatient services	1	28	55 100 <del>2</del>
Priority inpatient services			
Mental health care			
General inpatient services	1	309	1 866 789 ₴
Dental care			

<sup>\*</sup> Payments to medical care providers under the medical quarantee program for the 2nd quarter of 2023 (as of 01.12.23)

QUANTITY OF PROVIDERS	QUANTITY OF PATIENTS WHO RECEIVED SERVICES (TOTAL)	AMOUNTS PAID

BY PROVIDER PROPERTY STATUS			
PROPERTY STATUS	QUANTITY OF PROVIDERS		
COMMUNAL			
PRIVATE (WITHOUT PE)			

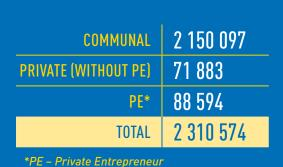
GROUP OF SERVICES	QUANTITY OF PROVIDERS	QUANTITY OF PATIENTS WHO RECEIVED SERVICES	AMOUNTS PAID
Medical rehabilitation of babies born prematurely and/or sick, during the first three years of life			
Rehabilitation assistance to adults and children in inpatient settings			
Rehabilitation assistance to adults and children in outpatient settings			

<sup>\*</sup> Total amount (as of 11.12.23) paid to providers under rehabilitation packages for the 2nd quarter of 2023

## Lviv oblast







SPECIALTY	NUMBER OF DOCTORS	NUMBER OF DOCTORS WITH OPS	% WITH OPS**
PEDIATRICIAN	340	76	22,4%
FAMILY DOCTOR	1 290	376	29,1%
THERAPIST	271	18	6,6%
TOTAL	1 901	470	24,7%

<sup>\*\*</sup>OPS - optimal practice size

CURRENT POPULATION

2 478 133

QUANTITY OF SUBMITTED DECLARATIONS\*\*

2 310 574

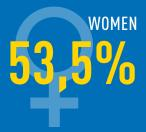
POPULATION WITH DECLARATIONS

93,2%

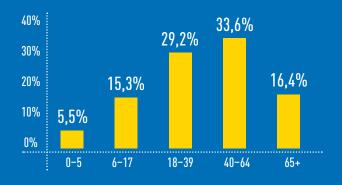
\*\*As of 30.06.2023

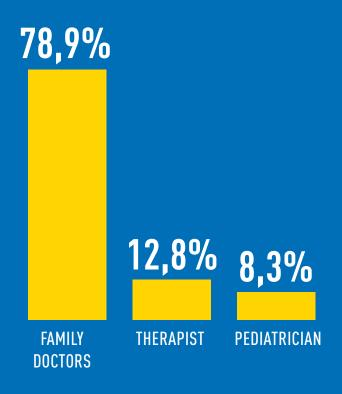
## BREAKDOWN OF DECLARATIONS

### BY PATIENT'S GENDER









QUANTITY OF PROVIDERS THAT PROVIDED SERVICES

SERVICES PROVIDED (TOTAL)

AMOUNTS PAID FOR SERVICES PROVIDED

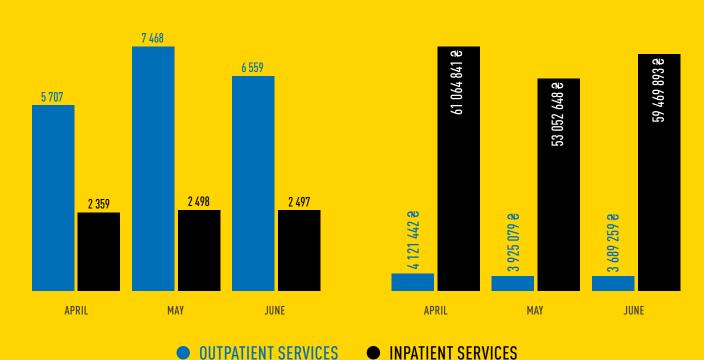
**53** 

27 088

185 323 163 <del>2</del>

GROUPS OF SERVICES	PROVIDERS	SERVICES PROVIDED	AMOUNTS PAID
OUTPATIENT SERVICES	50	19 734	11 735 780 <del>2</del>
Bronchoscopy	9	322	560 372 €
Hysteroscopy	16	204	724 298 ₴
Esophagogastroduodenoscopy	45	4 276	4 409 069 ₴
Colonoscopy	33	1 716	2 490 618 ₴
Mammography	17	12 861	3 170 640 ₴
Cystoscopy	22	355	380 783 ₴
INPATIENT SERVICES	30	7 354	173 587 383 ₴
Health care for newborns in complicated neonatal cases	5	796	35 616 594 <del>2</del>
Health care at acute myocardial infarction	5	756	28 006 432 ₴
Health care at acute cerebral stroke	9	1 843	42 217 374 <del>2</del>
Health care at childbirth	26	3 959	67 746 983 ₴

## DYNAMICS IN THE QUANTITY OF SERVICES PROVIDED AND AMOUNTS PAID



### BY PROPERTY STATUS

PROPERTY STATUS	AMOUNTS PAID	QUANTITY OF PROVIDERS
PUBLIC	9 603 897 €	1
COMMUNAL	2 562 714 368 <del>8</del>	131
PRIVATE (WITHOUT PE)	15 623 207 <del>8</del>	21
PE	19 578 043 <del>2</del>	63

**TOTAL PAYMENTS** 

2 607 519 515 2

BY TYPES OF CARE

EMERGENCY 179 890 362 2

PRIMARY 440 428 690 €

SPECIALIZED 1 987 200 463 <del>2</del>

#### BREAKDOWN OF PAYMENTS, BY TYPES OF CARE

## QUANTITY OF PATIENTS WHO RECEIVED SERVICES (TOTAL)

TYPE OF CARE	QUANTITY OF PROVIDERS	QUANTITY OF PATIENTS WHO RECEIVED SERVICES	AMOUNTS PAID
General outpatient services	81	537 851	321 775 528 <del>€</del>
Pregnancy management	56	10 477	16 431 330 €
Hemodialysis	11	629	40 486 497 €
Research	3		1 910 880 €
Emergency care	1		179 890 362 <del>2</del>
Staff retention	53		12 506 220 €
TB treatment	26	1 102	18 373 807 ₴
Health care for people with HIV	10	2 484	2 660 540 €
Medical rehabilitation	29	7 644	97 748 126 €
Oncology	7	4 149	120 052 330 <del>€</del>
Palliative care	60	5 432	58 352 440 €
Primary health care	181	687 851	440 034 376 <del>≷</del>
Priority outpatient services	49	18 737	11 735 780 ₴
Priority inpatient services	29	7 311	173 587 383 <del>2</del>
Mental health care	46	9 128	89 239 071 €
General inpatient services	59	99 302	1 015 971 532 €
Dental care	36	33 998	6 763 315 ₴

<sup>\*</sup> Payments to medical care providers under the medical quarantee program for the 2nd quarter of 2023 (as of 01.12.23)

QUANTITY OF PROVIDERS	QUANTITY OF PATIENTS WHO RECEIVED SERVICES (TOTAL)	AMOUNTS PAID
30	7 644	97 748 126 €

BY PROVIDER PROPERTY STATUS			
PROPERTY STATUS	AMOUNTS PAID	QUANTITY OF PROVIDERS	
PUBLIC	9 603 897 €	1	
COMMUNAL	86 905 542 용	26	
PRIVATE (WITHOUT PE)	1 238 687 <del>2</del>	2	

GROUP OF SERVICES	QUANTITY OF PROVIDERS	QUANTITY OF PATIENTS WHO RECEIVED SERVICES	AMOUNTS PAID
Medical rehabilitation of babies born prematurely and/or sick, during the first three years of life	13	711	4 360 460 용
Rehabilitation assistance to adults and children in inpatient settings	11	1 647	51 579 186 운
Rehabilitation assistance to adults and children in outpatient settings	27	5 337	41 808 480 운

<sup>\*</sup> Total amount (as of 11.12.23) paid to providers under rehabilitation packages for the 2nd quarter of 2023



# Kyiv city







COMMUNAL	2 229 817
PRIVATE (WITHOUT PE)	203 049
PE*	58 860
PUBLIC	1 144
TOTAL	2 492 870

SPECIALTY	NUMBER OF DOCTORS	NUMBER OF DOCTORS WITH OPS	% WITH OPS**
PEDIATRICIAN	119	39	32,8%
FAMILY DOCTOR	406	183	45,1%
THERAPIST	101	13	12,9%
TOTAL	626	235	37,5%

\*\*OPS - optimal practice size

**CURRENT POPULATION** 

\*PE - Private Entrepreneur

2 952 301

QUANTITY OF SUBMITTED DECLARATIONS\*\*

2 496 497

POPULATION WITH DECLARATIONS

84,6%

\*\*As of 30.06.2023

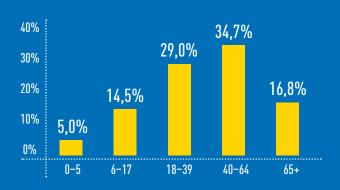
## **BREAKDOWN OF DECLARATIONS**

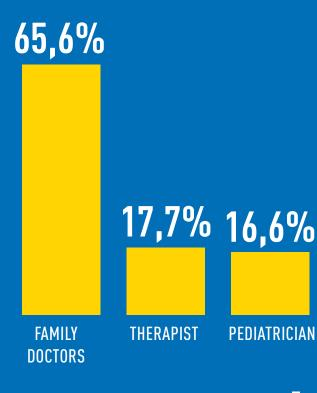
#### BY PATIENT'S GENDER

WOMEN



### BY PATIENTS' AGE BANDS





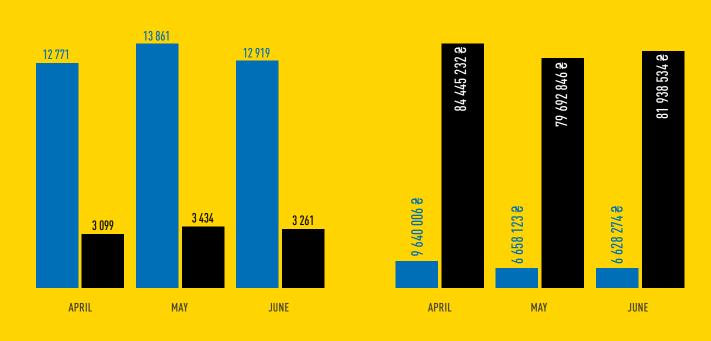
**QUANTITY OF PROVIDERS** THAT PROVIDED SERVICES **SERVICES PROVIDED** (TOTAL)

**AMOUNTS PAID** FOR SERVICES PROVIDED

49 345 269 003 015 <del>2</del>

GROUPS OF SERVICES	PROVIDERS	SERVICES PROVIDED	AMOUNTS PAID
OUTPATIENT SERVICES	45	39 551	22 926 403 <del>2</del>
Bronchoscopy	10	399	782 512 €
Hysteroscopy	17	525	1 924 942 ₴
Esophagogastroduodenoscopy	33	6 683	7 679 341 은
Colonoscopy	31	2 753	4 765 230 ₴
Mammography	23	28 058	6 221 760 은
Cystoscopy	17	1 133	1 552 618 근
INPATIENT SERVICES	28	9 794	246 076 612 ₴
Health care for newborns in complicated neonatal cases	10	1 423	57 169 937 곧
Health care at acute myocardial infarction	5	696	30 927 046 ₴
Health care at acute cerebral stroke	18	2 755	66 352 719 €
Health care at childbirth	8	4 920	91 626 910 ₴

## DYNAMICS IN THE QUANTITY OF SERVICES PROVIDED AND AMOUNTS PAID



INPATIENT SERVICES

**OUTPATIENT SERVICES** 

### BY PROPERTY STATUS

PROPERTY STATUS	AMOUNTS PAID	QUANTITY OF PROVIDERS
PUBLIC	143 151 041 <del>2</del>	4
COMMUNAL	2 546 439 191 <del>8</del>	96
PRIVATE (WITHOUT PE)	211 350 637 <del>2</del>	76
PE	15 024 310 €	36

BY TYPES OF CARE

EMERGENCY 225 592 967 2

PRIMARY 491 344 775 €

SPECIALIZED 2 199 027 437 €

## TOTAL PAYMENTS

2 915 965 178 2

#### BREAKDOWN OF PAYMENTS, BY TYPES OF CARE

### QUANTITY OF PATIENTS WHO RECEIVED SERVICES (TOTAL)

TYPE OF CARE	QUANTITY OF PROVIDERS	QUANTITY OF PATIENTS WHO RECEIVED SERVICES	AMOUNTS PAID
General outpatient services	77	606 091	414 626 418 <del>€</del>
Pregnancy management	24	10 505	16 671 846 ₴
Hemodialysis	7	2 376	199 937 099 €
Research	17		1 812 682 €
Emergency care	1		225 592 967 <del>2</del>
Staff retention	53		8 233 398 €
TB treatment	12	650	10 469 899 ₴
Health care for people with HIV	14	11 077	12 225 391 €
Medical rehabilitation	46	12 032	136 450 772 <del>2</del>
Oncology	7	8 036	205 684 141 <del>2</del>
Palliative care	40	3 279	33 479 496 ₴
Primary health care	135	735 700	491 055 247 <del>2</del>
Priority outpatient services	44	36 789	22 926 403 €
Priority inpatient services	28	9 695	246 076 612 <del>2</del>
Mental health care	39	9 700	97 419 118 ₴
General inpatient services	46	81 994	780 360 369 €
Dental care	24	55 374	12 943 320 €

<sup>\*</sup> Payments to medical care providers under the medical guarantee program for the 2nd quarter of 2023 (as of 01.12.23)

QUANTITY OF PROVIDERS	QUANTITY OF PATIENTS WHO RECEIVED SERVICES (TOTAL)	AMOUNTS PAID
42	12 032	136 450 772 <del>2</del>

BY PROVIDER PROPERTY STATUS		
PROPERTY STATUS	AMOUNTS PAID	QUANTITY OF PROVIDERS
PUBLIC	41 409 윤	1
COMMUNAL	128 583 241 <del>2</del>	38
PRIVATE (WITHOUT PE)	5 088 662 €	6
PE	2 737 460 <del>2</del>	1

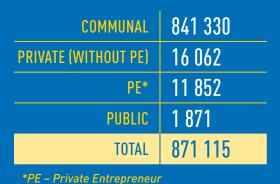
GROUP OF SERVICES	QUANTITY OF PROVIDERS	QUANTITY OF PATIENTS WHO RECEIVED SERVICES	AMOUNTS PAID
Medical rehabilitation of babies born prematurely and/or sick, during the first three years of life	14	1 226	7 898 600 용
Rehabilitation assistance to adults and children in inpatient settings	18	2 062	43 993 872 €
Rehabilitation assistance to adults and children in outpatient settings	40	8 805	84 558 300 <del>2</del>

<sup>\*</sup> Total amount (as of 11.12.23) paid to providers under rehabilitation packages for the 2nd quarter of 2023

# Mykolaiv oblast







SPECIALTY	NUMBER OF DOCTORS	NUMBER OF DOCTORS WITH OPS	% WITH OPS**
PEDIATRICIAN	605	200	33,1%
FAMILY DOCTOR	1 122	499	44,5%
THERAPIST	345	68	19,7%
TOTAL	2 072	767	37,0%

<sup>\*\*\*0</sup>PS - optimal practice size

QUANTITY OF SUBMITTED DECLARATIONS\*\*

POPULATION WITH DECLARATIONS

1 091 821

**CURRENT POPULATION** 

871 115

79,8%

\*\*As of 30.06.2023

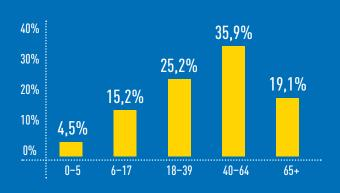
## BREAKDOWN OF DECLARATIONS

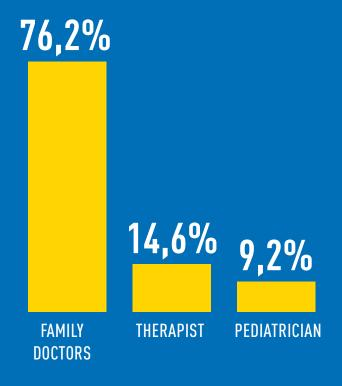
### BY PATIENT'S GENDER

54.8%



### BY PATIENTS' AGE BANDS





QUANTITY OF PROVIDERS THAT PROVIDED SERVICES

SERVICES PROVIDED

(TOTAL)

AMOUNTS PAID FOR SERVICES PROVIDED

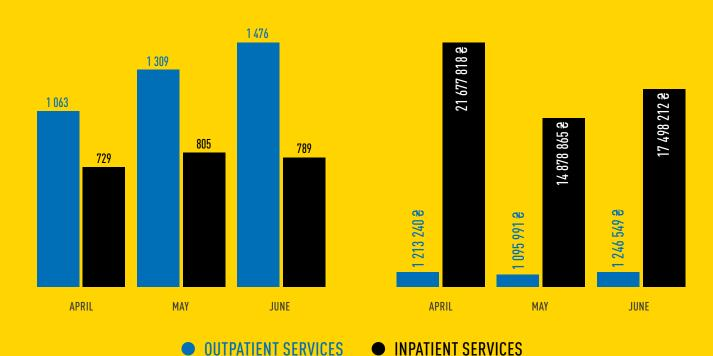
26

6 171

57 610 676 <del>2</del>

GROUPS OF SERVICES	PROVIDERS	SERVICES PROVIDED	AMOUNTS PAID
OUTPATIENT SERVICES	25	3 848	3 555 780 <del>2</del>
Bronchoscopy	6	134	184 479 ₴
Hysteroscopy	13	203	716 916 ₴
Esophagogastroduodenoscopy	19	1 581	1 652 858 운
Colonoscopy	12	369	531 024 ₴
Mammography	4	1 458	356 400 ₴
Cystoscopy	8	103	114 103 ₴
INPATIENT SERVICES	15	2 323	54 054 896 ₴
Health care for newborns in complicated neonatal cases	2	207	10 802 091 <del>2</del>
Health care at acute myocardial infarction	2	214	9 373 354 운
Health care at acute cerebral stroke	9	891	18 186 927 ₴
Health care at childbirth	11	1 011	15 692 524 ₴

## DYNAMICS IN THE QUANTITY OF SERVICES PROVIDED AND AMOUNTS PAID



### BY PROPERTY STATUS

PROPERTY STATUS	AMOUNTS PAID	QUANTITY OF PROVIDERS
COMMUNAL	809 603 948 <del>2</del>	80
PRIVATE (WITHOUT PE)	403 496 <del>8</del>	4
PE	2 851 044 €	7

BY TYPES OF CARE

EMERGENCY 79 492 918 €

PRIMARY 161 675 873 €

SPECIALIZED **571 689 696** ₹

**TOTAL PAYMENTS** 

812 858 487 2

#### BREAKDOWN OF PAYMENTS, BY TYPES OF CARE

## QUANTITY OF PATIENTS WHO RECEIVED SERVICES (TOTAL)

TYPE OF CARE	QUANTITY OF PROVIDERS	QUANTITY OF PATIENTS WHO RECEIVED SERVICES	AMOUNTS PAID
General outpatient services	30	120 086	48 431 549 <del>2</del>
Pregnancy management	25	3 409	5 297 640 €
Hemodialysis	5	177	14 291 467 ₴
Research	13		802 835 €
Emergency care	1		79 492 918 ₴
Staff retention	35		2 345 938 €
TB treatment	27	574	11 944 706 ₴
Health care for people with HIV	28	5 676	6 583 847 €
Medical rehabilitation	10	2 122	23 455 247 €
Oncology	3	1 935	26 798 686 ₴
Palliative care	44	2 482	22 671 969 ₴
Primary health care	55	203 482	161 102 499 <del>€</del>
Priority outpatient services	25	3 679	3 555 780 €
Priority inpatient services	15	2 302	54 054 896 ₴
Mental health care	24	1 991	2 949 251 은
General inpatient services	38	100 708	347 018 498 €
Dental care	18	20 567	2 060 760 ₴

<sup>\*</sup> Payments to medical care providers under the medical quarantee program for the 2nd quarter of 2023 (as of 01.12.23)

QUANTITY OF PROVIDERS	QUANTITY OF PATIENTS WHO RECEIVED SERVICES (TOTAL)	AMOUNTS PAID
9	2 122	23 455 247 <del>2</del>

BY PROVIDER PROPERTY STATUS		
PROPERTY STATUS	AMOUNTS PAID	QUANTITY OF PROVIDERS
COMMUNAL	23 455 247 운	10

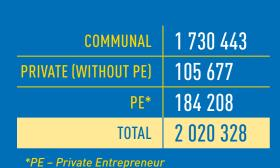
GROUP OF SERVICES	QUANTITY OF PROVIDERS	QUANTITY OF PATIENTS WHO RECEIVED SERVICES	AMOUNTS PAID
Medical rehabilitation of babies born prematurely and/or sick, during the first three years of life	3	73	497 720 운
Rehabilitation assistance to adults and children in inpatient settings	5	488	9 584 007 €
Rehabilitation assistance to adults and children in outpatient settings	8	1 570	13 373 520 €

<sup>\*</sup> Total amount (as of 11.12.23) paid to providers under rehabilitation packages for the 2nd quarter of 2023

## Odesa oblast







SPECIALTY	NUMBER OF DOCTORS	NUMBER OF DOCTORS WITH OPS	% WITH OPS**
PEDIATRICIAN	357	89	24,9%
FAMILY DOCTOR	1 106	434	39,2%
THERAPIST	96	15	15,6%
TOTAL	1 559	538	34,5%

\*\*OPS - optimal practice size

CURRENT POPULATION

2 351 392

QUANTITY OF SUBMITTED DECLARATIONS\*\*

2 020 328

POPULATION WITH DECLARATIONS

85,9%

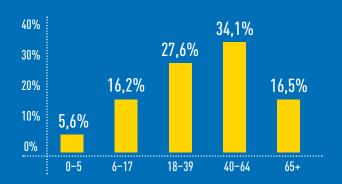
\*\*As of 30.06.2023

## BREAKDOWN OF DECLARATIONS

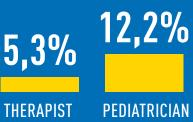
### BY PATIENT'S GENDER











QUANTITY OF PROVIDERS THAT PROVIDED SERVICES

SERVICES PROVIDED

(TOTAL)

AMOUNTS PAID FOR SERVICES PROVIDED

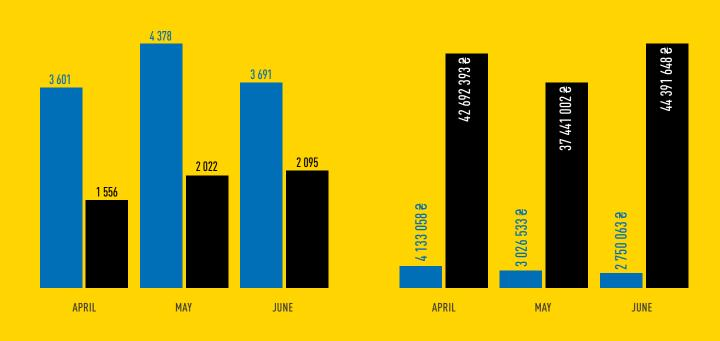
48

17 343

134 434 697 €

GROUPS OF SERVICES	PROVIDERS	SERVICES PROVIDED	AMOUNTS PAID
OUTPATIENT SERVICES	40	11 670	9 909 654 ₴
Bronchoscopy	8	225	353 744 ₴
Hysteroscopy	19	471	2 133 634 문
Esophagogastroduodenoscopy	33	2 521	3 637 946 ₴
Colonoscopy	24	1 133	1 754 910 ₴
Mammography	14	7 016	1 685 040 €
Cystoscopy	12	304	344 380 ₴
INPATIENT SERVICES	29	5 673	124 525 043 ₴
Health care for newborns in complicated neonatal cases	8	661	30 379 567 €
Health care at acute myocardial infarction	6	445	18 906 446 €
Health care at acute cerebral stroke	15	1 676	30 597 033 €
Health care at childbirth	21	2 891	44 641 997 ₴

## DYNAMICS IN THE QUANTITY OF SERVICES PROVIDED AND AMOUNTS PAID



INPATIENT SERVICES

**OUTPATIENT SERVICES** 

#### BY PROPERTY STATUS

PROPERTY STATUS	AMOUNTS PAID	QUANTITY OF PROVIDERS
COMMUNAL	1 747 617 671 <del>8</del>	128
PRIVATE (WITHOUT PE)	51 482 382 <del>8</del>	30
PE	31 724 488 <del>2</del>	102

BY TYPES OF CARE

EMERGENCY 172 782 118 2

PRIMARY 387 750 438 <del>2</del>

SPECIALIZED
1 270 291 985 €

## **TOTAL PAYMENTS**

1 830 824 541 2

#### BREAKDOWN OF PAYMENTS, BY TYPES OF CARE

## QUANTITY OF PATIENTS WHO RECEIVED SERVICES (TOTAL)

TYPE OF CARE	QUANTITY OF PROVIDERS	QUANTITY OF PATIENTS WHO RECEIVED SERVICES	AMOUNTS PAID
General outpatient services	77	411 313	220 214 387 €
Pregnancy management	36	8 420	11 876 460 <del>€</del>
Hemodialysis	3	503	41 381 153 <del>은</del>
Research	12		1 894 956 ₴
Emergency care	1		172 782 118 <del>2</del>
Staff retention	65		9 588 102 €
TB treatment	16	2 018	32 093 297 <del>≷</del>
Health care for people with HIV	26	13 421	14 594 444 <del>2</del>
Medical rehabilitation	20	4 407	45 370 207 <del>≷</del>
Oncology	6	3 984	87 621 125 <del>≷</del>
Palliative care	53	3 317	36 673 743 €
Primary health care	208	550 462	387 462 712 €
Priority outpatient services	40	10 900	9 909 654 ₴
Priority inpatient services	29	5 445	124 525 043 €
Mental health care	45	6 033	49 652 717 <del>2</del>
General inpatient services	53	63 258	581 468 272 <del>€</del>
Dental care	29	22 587	3 716 151 €

<sup>\*</sup> Payments to medical care providers under the medical quarantee program for the 2nd quarter of 2023 (as of 01.12.23)

QUANTITY OF PROVIDERS	QUANTITY OF PATIENTS WHO RECEIVED SERVICES (TOTAL)	AMOUNTS PAID
19	4 407	45 370 207 <del>€</del>

	BY PROVIDER PROPERTY STATUS	
PROPERTY STATUS	AMOUNTS PAID	QUANTITY OF PROVIDERS
COMMUNAL	30 815 842 €	15
PRIVATE (WITHOUT PE)	14 554 365 <del>2</del>	5

GROUP OF SERVICES	QUANTITY OF PROVIDERS	QUANTITY OF PATIENTS WHO RECEIVED SERVICES	AMOUNTS PAID
Medical rehabilitation of babies born prematurely and/or sick, during the first three years of life	6	402	2 943 040 용
Rehabilitation assistance to adults and children in inpatient settings	10	630	13 126 607 €
Rehabilitation assistance to adults and children in outpatient settings	18	3 410	29 300 560 €

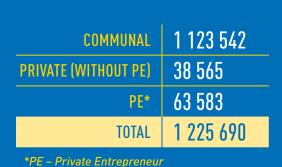
<sup>\*</sup> Total amount (as of 11.12.23) paid to providers under rehabilitation packages for the 2nd quarter of 2023



## Poltava oblast

## DECLARATIONS SUBMITTED TO PHC PHYSICIANS





SPECIALTY	NUMBER OF DOCTORS	NUMBER OF DOCTORS WITH OPS	% WITH OPS**
PEDIATRICIAN	224	59	26,3%
FAMILY DOCTOR	670	201	30,0%
THERAPIST	77	1	1,3%
TOTAL	971	261	26,9%

\*\*OPS - optimal practice size

CURRENT POPULATION

QUANTITY OF SUBMITTED DECLARATIONS\*\*

POPULATION WITH DECLARATIONS

1 352 283

1 223 725

90,5%

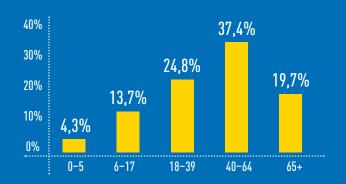
\*\*As of 30.06.2023

## BREAKDOWN OF DECLARATIONS

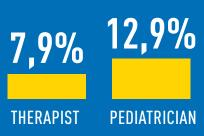
### BY PATIENT'S GENDER











QUANTITY OF PROVIDERS THAT PROVIDED SERVICES

SERVICES PROVIDED (TOTAL)

AMOUNTS PAID FOR SERVICES PROVIDED

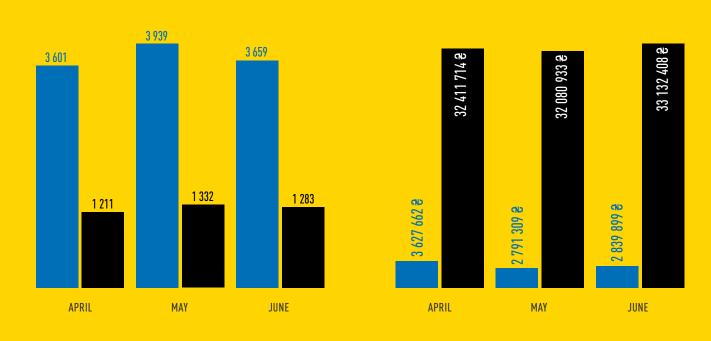
41

**15 025** 

106 883 924 €

GROUPS OF SERVICES	PROVIDERS	SERVICES PROVIDED	AMOUNTS PAID
OUTPATIENT SERVICES	40	11 199	9 258 870 <del>2</del>
Bronchoscopy	6	67	113 475 €
Hysteroscopy	18	450	1 570 163 운
Esophagogastroduodenoscopy	37	4 066	4 379 540 은
Colonoscopy	29	960	1 583 637 론
Mammography	10	5 345	1 267 200 운
Cystoscopy	14	311	344 855 ₴
INPATIENT SERVICES	16	3 826	97 625 054 ₴
Health care for newborns in complicated neonatal cases	4	446	19 485 367 €
Health care at acute myocardial infarction	3	363	15 300 505 €
Health care at acute cerebral stroke	10	1 500	35 314 170 ₴
Health care at childbirth	11	1 517	27 525 012 €

## DYNAMICS IN THE QUANTITY OF SERVICES PROVIDED AND AMOUNTS PAID



INPATIENT SERVICES

**OUTPATIENT SERVICES** 

#### BY PROPERTY STATUS

PROPERTY STATUS	AMOUNTS PAID	QUANTITY OF PROVIDERS
COMMUNAL	1 293 324 823 <del>8</del>	101
PRIVATE (WITHOUT PE)	25 783 816 <del>8</del>	10
PE	11 523 362 €	27

BY TYPES OF CARE

99 339 848 <del>2</del>

PRIMARY 230 719 557 €

SPECIALIZED
1 000 572 595 €

**TOTAL PAYMENTS** 

1 330 632 001 2

#### BREAKDOWN OF PAYMENTS, BY TYPES OF CARE

QUANTITY OF PATIENTS WHO RECEIVED SERVICES (TOTAL)

TYPE OF CARE	QUANTITY OF PROVIDERS	QUANTITY OF PATIENTS WHO RECEIVED SERVICES	AMOUNTS PAID
General outpatient services	54	294 900	123 866 024 <del>2</del>
Pregnancy management	32	4 354	7 092 864 €
Hemodialysis	1	235	19 122 928 ₴
Research	8		631 652 €
Emergency care	1		99 339 848 ₴
Staff retention	48		8 668 131 €
TB treatment	21	697	11 528 519 ₴
Health care for people with HIV	20	2 993	3 074 076 €
Medical rehabilitation	22	6 621	91 671 485 ₴
Oncology	6	2 369	56 493 924 €
Palliative care	48	3 121	50 152 809 €
Primary health care	84	394 540	230 331 124 <del>2</del>
Priority outpatient services	39	10 446	9 258 870 €
Priority inpatient services	16	3 774	97 625 054 €
Mental health care	35	7 481	47 432 978 ₴
General inpatient services	49	51 423	468 216 838 €
Dental care	32	36 044	6 124 876 ₴

<sup>\*</sup> Payments to medical care providers under the medical quarantee program for the 2nd quarter of 2023 (as of 01.12.23)

QUANTITY OF PROVIDERS	QUANTITY OF PATIENTS WHO RECEIVED SERVICES (TOTAL)	AMOUNTS PAID
22	6 621	91 671 485 €

BY PROVIDER PROPERTY STATUS				
PROPERTY STATUS	AMOUNTS PAID	QUANTITY OF PROVIDERS		
COMMUNAL	73 374 834 운	21		
PRIVATE (WITHOUT PE)	18 296 651 <del>2</del>	1		

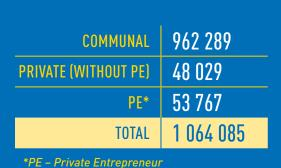
GROUP OF SERVICES	QUANTITY OF PROVIDERS	QUANTITY OF PATIENTS WHO RECEIVED SERVICES	AMOUNTS PAID
Medical rehabilitation of babies born prematurely and/or sick, during the first three years of life	4	313	1 796 120 용
Rehabilitation assistance to adults and children in inpatient settings	15	2 684	57 480 285 운
Rehabilitation assistance to adults and children in outpatient settings	21	3 678	32 395 080 €

<sup>\*</sup> Total amount (as of 11.12.23) paid to providers under rehabilitation packages for the 2nd quarter of 2023

## Rivne oblast



## BY PROVIDER PROPERTY STATUS



SPECIALTY	NUMBER OF DOCTORS	NUMBER OF DOCTORS WITH OPS	% WITH OPS**
PEDIATRICIAN	190	52	27,4%
FAMILY DOCTOR	557	176	31,6%
THERAPIST	91	10	11,0%
TOTAL	838	238	28,4%

\*\*OPS - optimal practice size

CURRENT POPULATION

QUANTITY OF SUBMITTED DECLARATIONS\*\*

POPULATION WITH DECLARATIONS

1 141 784

1 064 085

93,2%

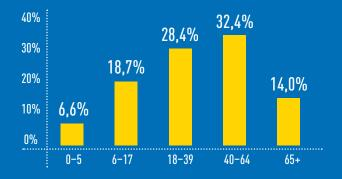
\*\*As of 30.06.2023

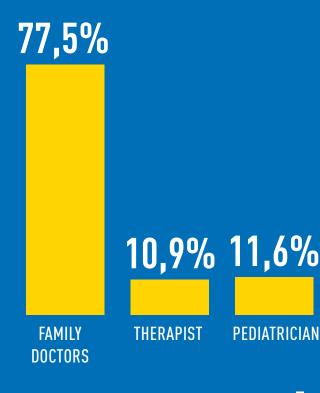
## BREAKDOWN OF DECLARATIONS

### BY PATIENT'S GENDER

53 0%







QUANTITY OF PROVIDERS THAT PROVIDED SERVICES

SERVICES PROVIDED (TOTAL)

AMOUNTS PAID FOR SERVICES PROVIDED

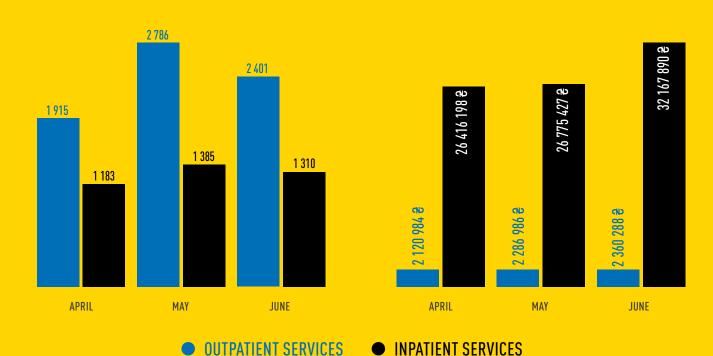
31

10 980

92 127 772 €

GROUPS OF SERVICES	PROVIDERS	SERVICES PROVIDED	AMOUNTS PAID
OUTPATIENT SERVICES	28	7 102	6 768 258 <del>2</del>
Bronchoscopy	8	183	231 930 €
Hysteroscopy	10	259	890 476 군
Esophagogastroduodenoscopy	23	3 254	3 928 673 ₴
Colonoscopy	16	809	1 182 927 론
Mammography	5	2 530	452 400 군
Cystoscopy	11	67	81 852 곧
INPATIENT SERVICES	20	3 878	85 359 514 €
Health care for newborns in complicated neonatal cases	4	410	19 608 473 ₴
Health care at acute myocardial infarction	2	275	10 760 085 ₴
Health care at acute cerebral stroke	8	940	18 583 506 ₴
Health care at childbirth	16	2 253	36 407 450 ₴

## DYNAMICS IN THE QUANTITY OF SERVICES PROVIDED AND AMOUNTS PAID



#### BY PROPERTY STATUS

PROPERTY STATUS	AMOUNTS PAID	QUANTITY OF PROVIDERS
COMMUNAL	1 135 806 084 <del>2</del>	85
PRIVATE (WITHOUT PE)	9 782 144 <del>2</del>	12
PE	12 158 139 <del>8</del>	45

BY TYPES OF CARE

EMERGENCY 82 719 531 2

PRIMARY 207 023 106 €

SPECIALIZED 868 003 731 €

**TOTAL PAYMENTS** 

1 157 746 367 2

#### BREAKDOWN OF PAYMENTS, BY TYPES OF CARE

## QUANTITY OF PATIENTS WHO RECEIVED SERVICES (TOTAL)

TYPE OF CARE	QUANTITY OF PROVIDERS	QUANTITY OF PATIENTS WHO RECEIVED SERVICES	AMOUNTS PAID
General outpatient services	45	246 916	176 225 427 <del>2</del>
Pregnancy management	26	6 554	10 546 548 €
Hemodialysis	4	175	10 943 228 €
Research	4		217 628 ₴
Emergency care	1		82 719 531 <del>2</del>
Staff retention	44		6 302 154 <del>2</del>
TB treatment	18	463	9 804 399 €
Health care for people with HIV	9	1 788	1 874 378 <del>2</del>
Medical rehabilitation	14	2 129	40 466 949 <del>≷</del>
Oncology	3	1 929	48 010 999 <del>2</del>
Palliative care	39	2 340	28 927 797 <del>2</del>
Primary health care	110	320 709	206 710 641 ₴
Priority outpatient services	28	6 537	6 768 258 ₴
Priority inpatient services	20	3 857	85 359 514 <del>2</del>
Mental health care	25	3 508	24 446 766 €
General inpatient services	37	47 218	415 616 442 <del>2</del>
Dental care	15	19 174	2 805 708 €

<sup>\*</sup> Payments to medical care providers under the medical quarantee program for the 2nd quarter of 2023 (as of 01.12.23)

QUANTITY OF PROVIDERS	QUANTITY OF PATIENTS WHO RECEIVED SERVICES (TOTAL)	AMOUNTS PAID
14	2 129	40 466 949 €

BY PROVIDER PROPERTY STATUS			
PROPERTY STATUS	AMOUNTS PAID	QUANTITY OF PROVIDERS	
COMMUNAL	40 326 289 €	13	
PRIVATE (WITHOUT PE)	140 660 윤	1	

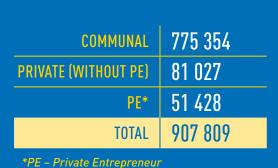
GROUP OF SERVICES	QUANTITY OF PROVIDERS	QUANTITY OF PATIENTS WHO RECEIVED SERVICES	AMOUNTS PAID
Medical rehabilitation of babies born prematurely and/or sick, during the first three years of life	4	281	2 737 460 용
Rehabilitation assistance to adults and children in inpatient settings	11	1 169	31 756 849 ₴
Rehabilitation assistance to adults and children in outpatient settings	10	684	5 972 640 <del>2</del>

<sup>\*</sup> Total amount (as of 11.12.23) paid to providers under rehabilitation packages for the 2nd quarter of 2023

# Sumy oblast

## **DECLARATIONS SUBMITTED TO PHC PHYSICIANS**





SPECIALTY	NUMBER OF DOCTORS	NUMBER OF DOCTORS WITH OPS	% WITH OPS**
PEDIATRICIAN	139	25	18,0%
FAMILY DOCTOR	453	82	18,1%
THERAPIST	154	12	7,8%
TOTAL	746	119	16,0%

\*\*OPS - optimal practice size

CURRENT POPULATION

1 035 772

QUANTITY OF SUBMITTED DECLARATIONS\*\*

907 809

POPULATION WITH DECLARATIONS

87,6%

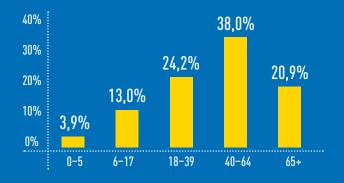
\*\*As of 30.06.2023

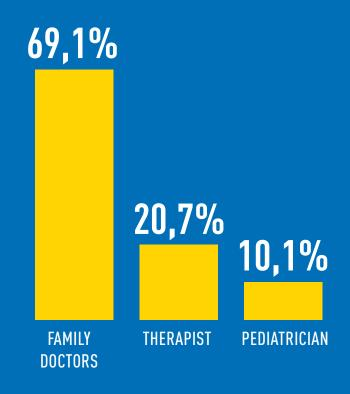
## BREAKDOWN OF DECLARATIONS

## BY PATIENT'S GENDER

54.5%







**QUANTITY OF PROVIDERS** THAT PROVIDED SERVICES **SERVICES PROVIDED** (TOTAL)

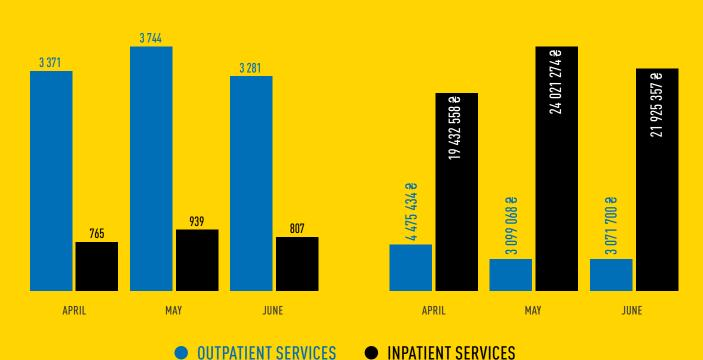
**AMOUNTS PAID** FOR SERVICES PROVIDED

12 907

76 025 391 €

GROUPS OF SERVICES	PROVIDERS	SERVICES PROVIDED	AMOUNTS PAID
OUTPATIENT SERVICES	27	10 396	10 646 202 ₴
Bronchoscopy	7	265	497 045 ₴
Hysteroscopy	16	450	1 416 456 운
Esophagogastroduodenoscopy	23	3 073	4 293 149 근
Colonoscopy	17	1 376	2 909 976 근
Mammography	8	5 018	1 240 080 근
Cystoscopy	11	214	289 496 ₴
INPATIENT SERVICES	12	2 511	65 379 189 ₴
Health care for newborns in complicated neonatal cases	3	303	12 540 761 €
Health care at acute myocardial infarction	3	201	8 387 519 론
Health care at acute cerebral stroke	8	1 072	27 795 723 ₴
Health care at childbirth	7	935	16 655 186 ₴

## DYNAMICS IN THE QUANTITY OF SERVICES PROVIDED AND AMOUNTS PAID



INPATIENT SERVICES

#### BY PROPERTY STATUS

PROPERTY STATUS	AMOUNTS PAID	QUANTITY OF PROVIDERS
COMMUNAL	1 117 334 336 €	82
PRIVATE (WITHOUT PE)	34 904 803 <del>8</del>	21
PE	10 351 569 <del>2</del>	23

BY TYPES OF CARE

75 645 461 <del>2</del>

PRIMARY 171 704 716 €

SPECIALIZED 915 240 531 ₴

## **TOTAL PAYMENTS**

1 162 590 708 2

#### BREAKDOWN OF PAYMENTS, BY TYPES OF CARE

## QUANTITY OF PATIENTS WHO RECEIVED SERVICES (TOTAL)

TYPE OF CARE	QUANTITY OF PROVIDERS	QUANTITY OF PATIENTS WHO RECEIVED SERVICES	AMOUNTS PAID
General outpatient services	43	199 276	115 776 918 ₴
Pregnancy management	20	2 724	4 244 400 ₴
Hemodialysis	7	279	23 830 232 <del>2</del>
Research	9		399 427 €
Emergency care	1		75 645 461 <del>2</del>
Staff retention	36		3 997 086 ₴
TB treatment	16	441	7 509 304 <del>2</del>
Health care for people with HIV	9	1 293	1 360 953 ₴
Medical rehabilitation	20	6 770	86 500 601 <del>은</del>
Oncology	3	1 888	72 214 959 <del>2</del>
Palliative care	40	3 518	47 031 066 <del>€</del>
Primary health care	95	279 225	171 428 619 <del>2</del>
Priority outpatient services	27	9 250	10 646 202 €
Priority inpatient services	12	2 495	65 379 189 <del>€</del>
Mental health care	38	4 891	52 198 551 <del>€</del>
General inpatient services	33	56 538	421 181 028 <del>€</del>
Dental care	19	17 719	3 246 712 €

<sup>\*</sup> Payments to medical care providers under the medical guarantee program for the 2nd quarter of 2023 (as of 01.12.23)



QUANTITY OF PROVIDERS	QUANTITY OF PATIENTS WHO RECEIVED SERVICES (TOTAL)	AMOUNTS PAID
20	6 770	86 500 601 <del>2</del>

BY PROVIDER PROPERTY STATUS			
PROPERTY STATUS	AMOUNTS PAID	QUANTITY OF PROVIDERS	
COMMUNAL	75 870 614 운	17	
PRIVATE (WITHOUT PE)	10 629 987 <del>2</del>	3	

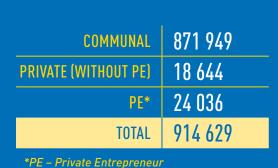
GROUP OF SERVICES	QUANTITY OF PROVIDERS	QUANTITY OF PATIENTS WHO RECEIVED SERVICES	AMOUNTS PAID
Medical rehabilitation of babies born prematurely and/or sick, during the first three years of life	5	280	1 428 240 용
Rehabilitation assistance to adults and children in inpatient settings	15	2 125	42 744 521 <del>2</del>
Rehabilitation assistance to adults and children in outpatient settings	19	4 490	42 327 840 <del>2</del>

<sup>\*</sup> Total amount (as of 11.12.23) paid to providers under rehabilitation packages for the 2nd quarter of 2023

# Ternopil oblast

## DECLARATIONS SUBMITTED TO PHC PHYSICIANS





SPECIALTY	NUMBER OF DOCTORS	NUMBER OF DOCTORS WITH OPS	% WITH OPS**
PEDIATRICIAN	135	28	20,7%
FAMILY DOCTOR	551	181	32,8%
THERAPIST	35	1	2,9%
TOTAL	721	210	29,1%

<sup>\*\*</sup>OPS - optimal practice size

CURRENT POPULATION

QUANTITY OF SUBMITTED DECLARATIONS\*\*

POPULATION WITH DECLARATIONS

1 021 713

914 629

89,5%

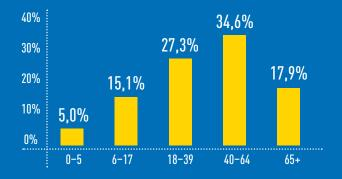
\*\*As of 30.06.2023

## BREAKDOWN OF DECLARATIONS

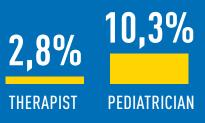
## BY PATIENT'S GENDER

53,4%









QUANTITY OF PROVIDERS THAT PROVIDED SERVICES

SERVICES PROVIDED

(TOTAL)

AMOUNTS PAID FOR SERVICES PROVIDED

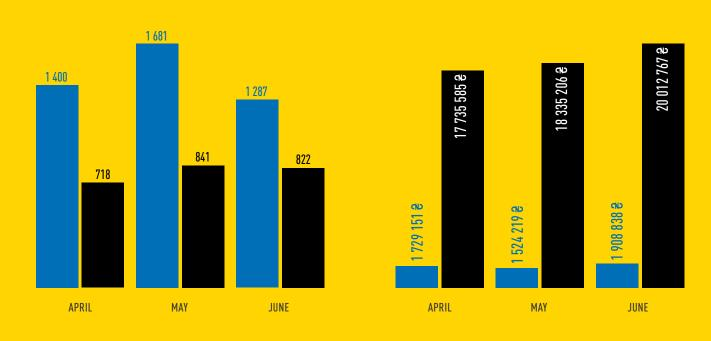
**25** 

6749

61 245 766 €

GROUPS OF SERVICES	PROVIDERS	SERVICES PROVIDED	AMOUNTS PAID
OUTPATIENT SERVICES	23	4 368	5 162 208 <del>2</del>
Bronchoscopy	8	58	84 561 <del>은</del>
Hysteroscopy	11	202	763 829 ₴
Esophagogastroduodenoscopy	19	2 223	2 774 412 ₴
Colonoscopy	15	649	1 093 905 ₴
Mammography	8	1 096	262 560 ₴
Cystoscopy	11	140	182 941 ₴
INPATIENT SERVICES	15	2 381	56 083 558 €
Health care for newborns in complicated neonatal cases	3	236	10 158 477 <del>2</del>
Health care at acute myocardial infarction	4	196	7 858 350 운
Health care at acute cerebral stroke	7	710	15 782 118 은
Health care at childbirth	11	1 239	22 284 613 ₴

## DYNAMICS IN THE QUANTITY OF SERVICES PROVIDED AND AMOUNTS PAID



INPATIENT SERVICES

**OUTPATIENT SERVICES** 

#### BY PROPERTY STATUS

PROPERTY STATUS	AMOUNTS PAID	QUANTITY OF PROVIDERS
COMMUNAL	1 035 364 720 <del>8</del>	90
PRIVATE (WITHOUT PE)	3 406 367 €	8
PE	4 809 848 €	17

BY TYPES OF CARE

73 980 098 **2** 

PRIMARY 173 726 830 <del>2</del>

5PECIALIZED 795 874 006 €

## **TOTAL PAYMENTS**

1 043 580 935 2

#### BREAKDOWN OF PAYMENTS, BY TYPES OF CARE

## QUANTITY OF PATIENTS WHO RECEIVED SERVICES (TOTAL)

TYPE OF CARE	QUANTITY OF PROVIDERS	QUANTITY OF PATIENTS WHO RECEIVED SERVICES	AMOUNTS PAID
General outpatient services	45	208 341	134 577 686 €
Pregnancy management	24	3 346	5 315 718 €
Hemodialysis	7	260	21 247 078 <del>2</del>
Research	1		485 682 €
Emergency care	1		73 980 098 <del>2</del>
Staff retention	39		4 953 444 €
TB treatment	9	241	3 624 811 €
Health care for people with HIV	6	826	818 208 ₴
Medical rehabilitation	14	4 419	67 710 337 <del>€</del>
Oncology	4	1 390	29 548 611 <del>€</del>
Palliative care	45	2 379	28 860 093 €
Primary health care	69	269 455	173 523 967 <del>€</del>
Priority outpatient services	23	3 867	5 162 208 €
Priority inpatient services	15	2 367	56 083 558 <del>€</del>
Mental health care	20	3 915	44 741 028 <del>≷</del>
General inpatient services	38	41 388	388 260 997 €
Dental care	27	28 140	4 687 410 €

<sup>\*</sup> Payments to medical care providers under the medical quarantee program for the 2nd quarter of 2023 (as of 01.12.23)



QUANTITY OF PROVIDERS	QUANTITY OF PATIENTS WHO RECEIVED SERVICES (TOTAL)	AMOUNTS PAID
14	4 419	67 710 337 <del>2</del>

BY PROVIDER PROPERTY STATUS			
PROPERTY STATUS	AMOUNTS PAID	QUANTITY OF PROVIDERS	
COMMUNAL	67 710 337 <del>2</del>	14	

GROUP OF SERVICES	QUANTITY OF PROVIDERS	QUANTITY OF PATIENTS WHO RECEIVED SERVICES	AMOUNTS PAID
Medical rehabilitation of babies born prematurely and/or sick, during the first three years of life	6	264	2 185 640 운
Rehabilitation assistance to adults and children in inpatient settings	11	2 328	48 028 757 운
Rehabilitation assistance to adults and children in outpatient settings	13	1 845	17 495 940 €

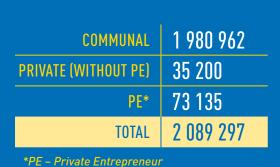
<sup>\*</sup> Total amount (as of 11.12.23) paid to providers under rehabilitation packages for the 2nd quarter of 2023



# Kharkiv oblast

## DECLARATIONS SUBMITTED TO PHC PHYSICIANS





SPECIALTY	NUMBER OF DOCTORS	NUMBER OF DOCTORS WITH OPS	% WITH OPS**
PEDIATRICIAN	336	37	11,0%
FAMILY DOCTOR	759	234	30,8%
THERAPIST	459	140	30,5%
TOTAL	1 554	411	26,4%

<sup>\*\*</sup>OPS - optimal practice size

CURRENT POPULATION

2 598 961

QUANTITY OF SUBMITTED DECLARATIONS\*\*

2 091 262

POPULATION WITH DECLARATIONS

80,5%

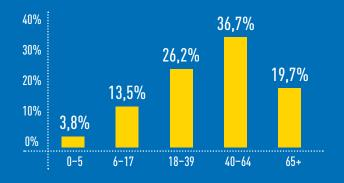
\*\*As of 30.06.2023

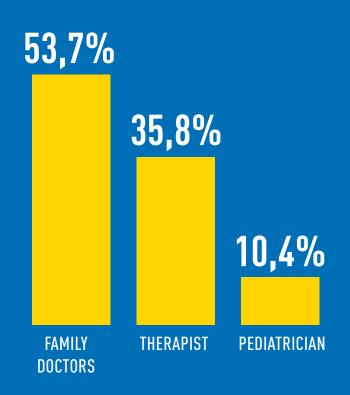
## **BREAKDOWN OF DECLARATIONS**

## BY PATIENT'S GENDER

55,4%







QUANTITY OF PROVIDERS THAT PROVIDED SERVICES

SERVICES PROVIDED

(TOTAL)

AMOUNTS PAID FOR SERVICES PROVIDED

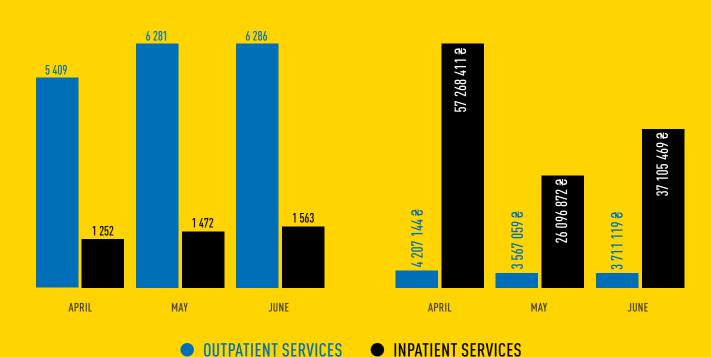
**57** 

22 263

131 956 074 €

GROUPS OF SERVICES	PROVIDERS	SERVICES PROVIDED	AMOUNTS PAID
OUTPATIENT SERVICES	50	17 976	11 485 322 ₴
Bronchoscopy	8	213	297 387 ਵ
Hysteroscopy	17	585	1 929 067 ₴
Esophagogastroduodenoscopy	36	3 269	3 855 026 €
Colonoscopy	23	1 063	1 543 455 은
Mammography	26	12 424	3 359 280 ₴
Cystoscopy	12	422	501 107 ਵ
INPATIENT SERVICES	23	4 287	120 470 752 ₴
Health care for newborns in complicated neonatal cases	5	202	9 760 951 근
Health care at acute myocardial infarction	3	427	23 458 885 근
Health care at acute cerebral stroke	14	2 177	55 610 145 <del>2</del>
Health care at childbirth	15	1 481	31 640 771 ₴

## DYNAMICS IN THE QUANTITY OF SERVICES PROVIDED AND AMOUNTS PAID



#### BY PROPERTY STATUS

PROPERTY STATUS	AMOUNTS PAID	QUANTITY OF PROVIDERS
COMMUNAL	1 988 792 727 €	144
PRIVATE (WITHOUT PE)	56 788 276 <del>€</del>	16
PE	17 476 937 <del>2</del>	43

BY TYPES OF CARE

197 669 859 <del>2</del>

PRIMARY 389 712 080 <del>2</del>

SPECIALIZED 1 475 676 001 2

## TOTAL PAYMENTS

2 063 057 940 €

#### BREAKDOWN OF PAYMENTS, BY TYPES OF CARE

## QUANTITY OF PATIENTS WHO RECEIVED SERVICES (TOTAL)

TYPE OF CARE	QUANTITY OF PROVIDERS	QUANTITY OF PATIENTS WHO RECEIVED SERVICES	AMOUNTS PAID
General outpatient services	75	356 096	247 985 304 <del>2</del>
Pregnancy management	52	4 934	7 663 500 €
Hemodialysis	4	385	31 383 480 <del>€</del>
Research	24		2 233 341 €
Emergency care	1		197 669 859 ₴
Staff retention	65		9 468 268 ₴
TB treatment	17	19	23 227 €
Health care for people with HIV	9	2 810	3 326 016 €
Medical rehabilitation	20	6 535	84 204 436 €
Oncology	9	2 807	47 429 641 <del>≷</del>
Palliative care	55	4 690	41 499 675 <del>€</del>
Primary health care	131	544 921	389 513 150 <del>2</del>
Priority outpatient services	50	16 723	11 485 322 €
Priority inpatient services	22	4 258	120 470 752 <del>€</del>
Mental health care	33	1 623	994 512 €
General inpatient services	68	166 256	860 963 579 <del>€</del>
Dental care	30	41 956	6 743 880 €

<sup>\*</sup> Payments to medical care providers under the medical guarantee program for the 2nd quarter of 2023 (as of 01.12.23)



QUANTITY OF PROVIDERS	QUANTITY OF PATIENTS WHO RECEIVED SERVICES (TOTAL)	AMOUNTS PAID
18	6 535	84 204 436 <del>2</del>

BY PROVIDER PROPERTY STATUS			
PROPERTY STATUS	AMOUNTS PAID	QUANTITY OF PROVIDERS	
COMMUNAL	53 127 568 <del>€</del>	19	
PRIVATE (WITHOUT PE)	31 076 868 ₴	1	

GROUP OF SERVICES	QUANTITY OF PROVIDERS	QUANTITY OF PATIENTS WHO RECEIVED SERVICES	AMOUNTS PAID
Medical rehabilitation of babies born prematurely and/or sick, during the first three years of life	5	158	1 157 740 €
Rehabilitation assistance to adults and children in inpatient settings	8	2 888	51 960 836 용
Rehabilitation assistance to adults and children in outpatient settings	16	3 506	31 085 860 용

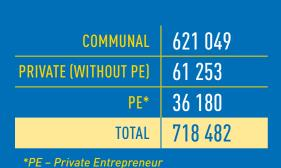
<sup>\*</sup> Total amount (as of 11.12.23) paid to providers under rehabilitation packages for the 2nd quarter of 2023



# Kherson oblast

## **DECLARATIONS SUBMITTED TO PHC PHYSICIANS**





SPECIALTY	NUMBER OF DOCTORS	NUMBER OF DOCTORS WITH OPS	% WITH OPS**
PEDIATRICIAN	153	16	10,5%
FAMILY DOCTOR	260	70	26,9%
THERAPIST	146	27	18,5%
TOTAL	559	113	20,2%

<sup>\*\*</sup>OPS - optimal practice size

CURRENT POPULATION

1 001 598

QUANTITY OF SUBMITTED DECLARATIONS\*\*

713 309

POPULATION WITH DECLARATIONS

71,2%

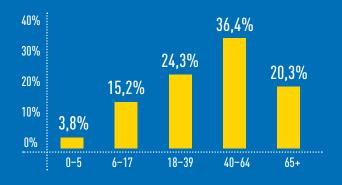
\*\*As of 30.06.2023

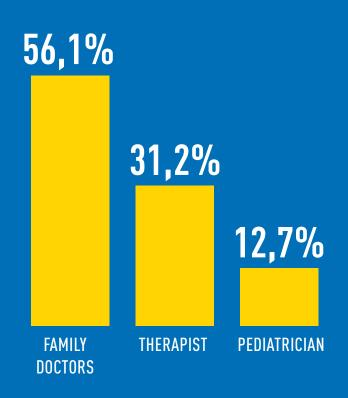
## **BREAKDOWN OF DECLARATIONS**

#### BY PATIENT'S GENDER

54.5%







QUANTITY OF PROVIDERS THAT PROVIDED SERVICES

SERVICES PROVIDED

(TOTAL)

AMOUNTS PAID FOR SERVICES PROVIDED

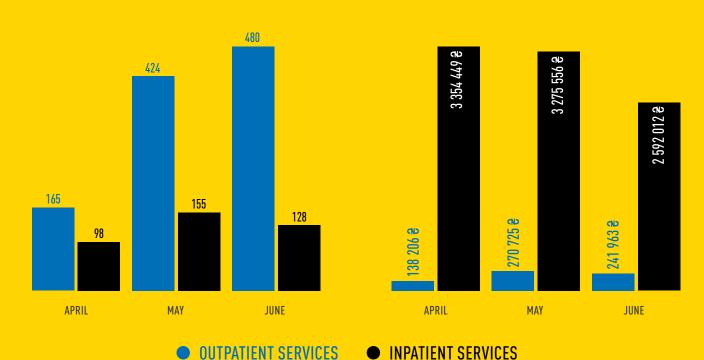
8

1 450

9 872 910 €

GROUPS OF SERVICES	PROVIDERS	SERVICES PROVIDED	AMOUNTS PAID
OUTPATIENT SERVICES	6	1 069	650 894 <del>2</del>
Bronchoscopy	2	10	16 959 곧
Hysteroscopy	1	4	9 244 근
Esophagogastroduodenoscopy	6	350	332 505 €
Colonoscopy	4	114	166 167 ₴
Mammography	4	578	113 760 곧
Cystoscopy	1	13	12 259 ㄹ
INPATIENT SERVICES	5	381	9 222 016 €
Health care for newborns in complicated neonatal cases	1	12	523 770 ਵ
Health care at acute myocardial infarction	1	65	2 271 522 <del>2</del>
Health care at acute cerebral stroke	2	239	5 488 230 ₴
Health care at childbirth	2	65	938 494 ₴

## DYNAMICS IN THE QUANTITY OF SERVICES PROVIDED AND AMOUNTS PAID



#### BY PROPERTY STATUS

PROPERTY STATUS	AMOUNTS PAID	QUANTITY OF PROVIDERS
COMMUNAL	574 966 950 <del>2</del>	65
PRIVATE (WITHOUT PE)	5 656 730 €	3
PE	4 983 568 €	6

BY TYPES OF CARE

EMERGENCY 73 468 858 €

PRIMARY 71 916 068 **2** 

SPECIALIZED 440 222 323 €

## **TOTAL PAYMENTS**

585 607 248 2

#### BREAKDOWN OF PAYMENTS, BY TYPES OF CARE

## QUANTITY OF PATIENTS WHO RECEIVED SERVICES (TOTAL)

TYPE OF CARE	QUANTITY OF PROVIDERS	QUANTITY OF PATIENTS WHO RECEIVED SERVICES	AMOUNTS PAID
General outpatient services	4	1 610	285 792 ₴
Pregnancy management	6	169	216 936 €
Hemodialysis	1	30	2 191 078 €
Research	7		183 126 €
Emergency care	1		73 468 858 ₴
Staff retention	41		137 578 379 €
TB treatment	4	4	13 569 <del>2</del>
Health care for people with HIV	5	619	598 656 €
Medical rehabilitation	2	105	1 225 431 은
Oncology	1	537	12 672 500 €
Palliative care	9	504	5 351 361 은
Primary health care	24	72 404	71 900 852 ₴
Priority outpatient services	6	992	650 894 €
Priority inpatient services	5	378	9 222 016 €
Mental health care	4	204	292 655 €
General inpatient services	20	35 122	269 748 127 €
Dental care	1	1 438	7 020 €

<sup>\*</sup> Payments to medical care providers under the medical quarantee program for the 2nd quarter of 2023 (as of 01.12.23)



QUANTITY OF PROVIDERS	QUANTITY OF PATIENTS WHO RECEIVED SERVICES (TOTAL)	AMOUNTS PAID
2	105	1 225 431 <del>2</del>

BY PROVIDER PROPERTY STATUS			
PROPERTY STATUS	AMOUNTS PAID	QUANTITY OF PROVIDERS	
COMMUNAL	1 225 431 €	2	

GROUP OF SERVICES	QUANTITY OF PROVIDERS	QUANTITY OF PATIENTS WHO RECEIVED SERVICES	AMOUNTS PAID
Medical rehabilitation of babies born prematurely and/or sick, during the first three years of life	1	18	140 660 운
Rehabilitation assistance to adults and children in inpatient settings	2	43	770 991 문
Rehabilitation assistance to adults and children in outpatient settings	1	44	313 780 €

<sup>\*</sup> Total amount (as of 11.12.23) paid to providers under rehabilitation packages for the 2nd quarter of 2023

# Khmelnytskyi oblast

## DECLARATIONS SUBMITTED TO PHC PHYSICIANS





SPECIALTY	NUMBER OF DOCTORS	NUMBER OF DOCTORS WITH OPS	% WITH OPS**
PEDIATRICIAN	206	46	22,3%
FAMILY DOCTOR	633	157	24,8%
THERAPIST	112	6	5,4%
TOTAL	951	209	22,0%

\*\*OPS - optimal practice size

**CURRENT POPULATION** 

QUANTITY OF SUBMITTED DECLARATIONS\*\*

1 228 829

1 154 886

POPULATION WITH DECLARATIONS

94,0%

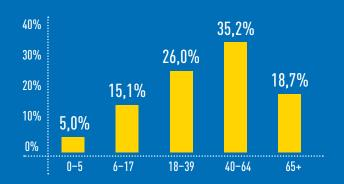
\*\*As of 30.06.2023

## BREAKDOWN OF DECLARATIONS

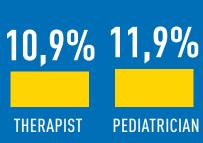
## BY PATIENT'S GENDER

541%









QUANTITY OF PROVIDERS THAT PROVIDED SERVICES

SERVICES PROVIDED (TOTAL)

AMOUNTS PAID FOR SERVICES PROVIDED

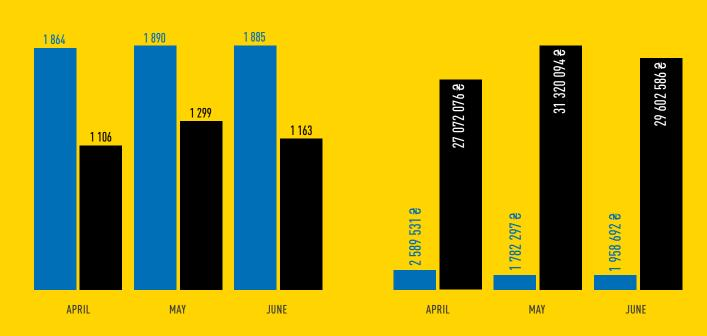
40

9 207

94 325 276 €

GROUPS OF SERVICES	PROVIDERS	SERVICES PROVIDED	AMOUNTS PAID
OUTPATIENT SERVICES	37	5 639	6 330 520 <del>2</del>
Bronchoscopy	10	138	183 107 €
Hysteroscopy	15	390	1 391 059 론
Esophagogastroduodenoscopy	34	2 794	3 283 063 €
Colonoscopy	22	531	813 963 ਵ
Mammography	4	1 543	395 760 ₴
Cystoscopy	15	243	263 568 ₴
INPATIENT SERVICES	20	3 568	87 994 756 ₴
Health care for newborns in complicated neonatal cases	5	470	19 724 921 €
Health care at acute myocardial infarction	1	333	13 360 567 ਵ
Health care at acute cerebral stroke	10	1 264	24 883 614 근
Health care at childbirth	15	1 501	30 025 654 €

## DYNAMICS IN THE QUANTITY OF SERVICES PROVIDED AND AMOUNTS PAID



OUTPATIENT SERVICES

INPATIENT SERVICES

#### BY PROPERTY STATUS

PROPERTY STATUS	AMOUNTS PAID	QUANTITY OF PROVIDERS
COMMUNAL	1 261 549 268 <del>8</del>	77
PRIVATE (WITHOUT PE)	40 031 100 <del>8</del>	16
PE	8 496 207 <del>2</del>	28

BY TYPES OF CARE

EMERGENCY 89 274 051 €

PRIMARY 220 556 337 <del>2</del>

SPECIALIZED 1 000 246 188 2

## TOTAL PAYMENTS

1 310 076 575 2

#### BREAKDOWN OF PAYMENTS, BY TYPES OF CARE

## QUANTITY OF PATIENTS WHO RECEIVED SERVICES (TOTAL)

TYPE OF CARE	QUANTITY OF PROVIDERS	QUANTITY OF PATIENTS WHO RECEIVED SERVICES	AMOUNTS PAID
General outpatient services	49	287 211	234 478 728 ₴
Pregnancy management	26	4 923	7 794 762 ₴
Hemodialysis	4	311	28 109 278 €
Research	5		387 484 €
Emergency care	1		89 274 051 <del>2</del>
Staff retention	51		4 920 748 €
TB treatment	15	379	8 088 648 €
Health care for people with HIV	7	1 913	2 094 612 €
Medical rehabilitation	6	1 614	20 792 095 €
Oncology	3	2 924	71 711 882 €
Palliative care	49	3 878	47 318 672 <del>≷</del>
Primary health care	79	370 874	220 243 568 <del>2</del>
Priority outpatient services	36	5 381	6 330 520 €
Priority inpatient services	20	3 478	87 994 756 <del>2</del>
Mental health care	37	3 815	32 927 322 €
General inpatient services	38	47 110	440 839 627 <del>€</del>
Dental care	30	35 009	6 769 821 €

<sup>\*</sup> Payments to medical care providers under the medical quarantee program for the 2nd quarter of 2023 (as of 01.12.23)

QUANTITY OF PROVIDERS	QUANTITY OF PATIENTS WHO RECEIVED SERVICES (TOTAL)	AMOUNTS PAID
7	1 614	20 792 095 <del>2</del>

BY PROVIDER PROPERTY STATUS			
PROPERTY STATUS AMOUNTS PAID QUANTITY OF PROVIDERS			
COMMUNAL	20 792 095 운	6	

GROUP OF SERVICES	QUANTITY OF PROVIDERS	QUANTITY OF PATIENTS WHO RECEIVED SERVICES	AMOUNTS PAID
Medical rehabilitation of babies born prematurely and/or sick, during the first three years of life	2	147	941 340 운
Rehabilitation assistance to adults and children in inpatient settings	5	655	13 737 455 €
Rehabilitation assistance to adults and children in outpatient settings	6	827	6 113 300 €

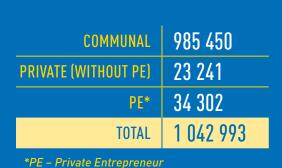
<sup>\*</sup> Total amount (as of 11.12.23) paid to providers under rehabilitation packages for the 2nd quarter of 2023



# Cherkasy oblast

## DECLARATIONS SUBMITTED TO PHC PHYSICIANS





SPECIALTY	NUMBER OF DOCTORS	NUMBER OF DOCTORS WITH OPS	% WITH OPS**
PEDIATRICIAN	197	73	37,1%
FAMILY DOCTOR	500	202	40,4%
THERAPIST	84	13	15,5%
TOTAL	781	288	36,9%

\*\*OPS - optimal practice size

CURRENT POPULATION

QUANTITY OF SUBMITTED DECLARATIONS\*\*

60 744 1 042 993

POPULATION WITH DECLARATIONS

89,9%

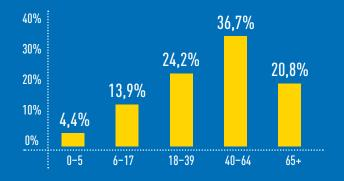
\*\*As of 30.06.2023

## BREAKDOWN OF DECLARATIONS

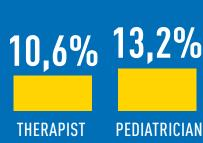
## BY PATIENT'S GENDER

54.5% 0









QUANTITY OF PROVIDERS THAT PROVIDED SERVICES

SERVICES PROVIDED (TOTAL)

AMOUNTS PAID FOR SERVICES PROVIDED

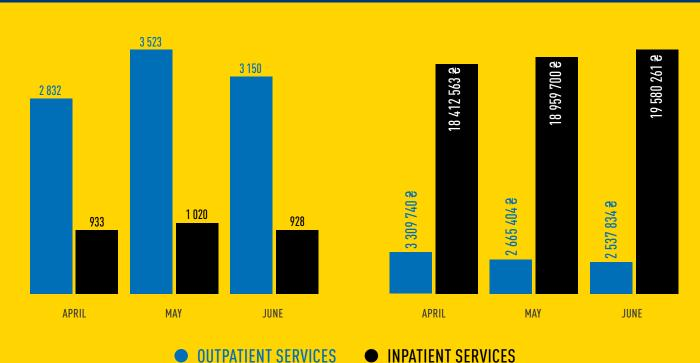
32

12 386

65 465 502 €

GROUPS OF SERVICES	PROVIDERS	SERVICES PROVIDED	AMOUNTS PAID
OUTPATIENT SERVICES	29	9 505	8 512 978 ₴
Bronchoscopy	8	201	319 707 ₴
Hysteroscopy	12	256	1 144 686 근
Esophagogastroduodenoscopy	27	2 953	3 676 795 ₴
Colonoscopy	18	1 165	1 879 896 문
Mammography	8	4 492	1 015 680 운
Cystoscopy	15	438	476 214 ₴
INPATIENT SERVICES	21	2 881	56 952 524 €
Health care for newborns in complicated neonatal cases	1	93	3 550 730 €
Health care at acute myocardial infarction	4	335	12 778 997 ₴
Health care at acute cerebral stroke	9	1 120	21 338 259 은
Health care at childbirth	16	1 333	19 284 538 ₴

## DYNAMICS IN THE QUANTITY OF SERVICES PROVIDED AND AMOUNTS PAID



#### BY PROPERTY STATUS

PROPERTY STATUS	AMOUNTS PAID	QUANTITY OF PROVIDERS
COMMUNAL	1 167 462 495 €	81
PRIVATE (WITHOUT PE)	3 529 624 <del>2</del>	4
PE	9 076 156 €	15

BY TYPES OF CARE

EMERGENCY **84 653 808 2** 

PRIMARY 199 176 612 €

SPECIALIZED **896 237 855** €

## **TOTAL PAYMENTS**

1 180 068 275 2

#### BREAKDOWN OF PAYMENTS, BY TYPES OF CARE

## QUANTITY OF PATIENTS WHO RECEIVED SERVICES (TOTAL)

TYPE OF CARE	QUANTITY OF PROVIDERS	QUANTITY OF PATIENTS WHO RECEIVED SERVICES	AMOUNTS PAID
General outpatient services	45	248 910	139 726 300 €
Pregnancy management	25	3 681	5 485 494 €
Hemodialysis	3	275	22 119 751 <del>2</del>
Research	16		688 713 €
Emergency care	1		84 653 808 <del>€</del>
Staff retention	33		3 691 506 €
TB treatment	19	569	11 587 120 <del>2</del>
Health care for people with HIV	20	3 726	3 900 125 €
Medical rehabilitation	9	2 923	38 657 605 €
Oncology	1	2 446	61 124 010 <del>€</del>
Palliative care	38	1 921	23 778 447 €
Primary health care	59	289 357	198 857 063 ₴
Priority outpatient services	29	8 618	8 512 978 ₴
Priority inpatient services	21	2 850	56 952 524 <del>2</del>
Mental health care	35	3 301	31 271 390 <del>€</del>
General inpatient services	37	52 111	484 190 798 <del>2</del>
Dental care	24	25 788	4 870 643 €

<sup>\*</sup> Payments to medical care providers under the medical quarantee program for the 2nd quarter of 2023 (as of 01.12.23)

QUANTITY OF PROVIDERS	QUANTITY OF PATIENTS WHO RECEIVED SERVICES (TOTAL)	AMOUNTS PAID
9	2 923	38 657 605 €

BY PROVIDER PROPERTY STATUS			
PROPERTY STATUS AMOUNTS PAID QUANTITY OF PROVIDERS			
COMMUNAL	38 657 605 €	9	

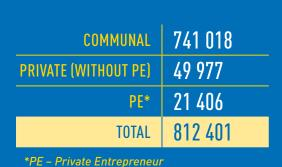
GROUP OF SERVICES	QUANTITY OF PROVIDERS	QUANTITY OF PATIENTS WHO RECEIVED SERVICES	AMOUNTS PAID
Medical rehabilitation of babies born prematurely and/or sick, during the first three years of life	2	165	822 320 운
Rehabilitation assistance to adults and children in inpatient settings	5	1 007	19 939 005 운
Rehabilitation assistance to adults and children in outpatient settings	9	1 774	17 896 280 €

<sup>\*</sup> Total amount (as of 11.12.23) paid to providers under rehabilitation packages for the 2nd quarter of 2023

# Chernivtsi oblast

## DECLARATIONS SUBMITTED TO PHC PHYSICIANS





SPECIALTY	NUMBER OF DOCTORS	NUMBER OF DOCTORS WITH OPS	% WITH OPS**
PEDIATRICIAN	70	28	40,0%
FAMILY DOCTOR	481	151	31,4%
THERAPIST	109	3	2,8%
TOTAL	660	182	27,6%

\*\*OPS - optimal practice size

**CURRENT POPULATION** 

890 457

QUANTITY OF SUBMITTED DECLARATIONS\*\*

812 401

POPULATION WITH DECLARATIONS

91,2%

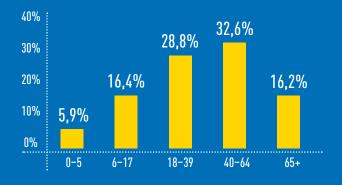
\*\*As of 30.06.2023

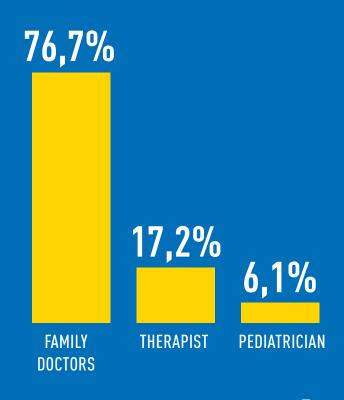
## **BREAKDOWN OF DECLARATIONS**

## BY PATIENT'S GENDER

534% 0/0







QUANTITY OF PROVIDERS THAT PROVIDED SERVICES

SERVICES PROVIDED (TOTAL)

AMOUNTS PAID FOR SERVICES PROVIDED

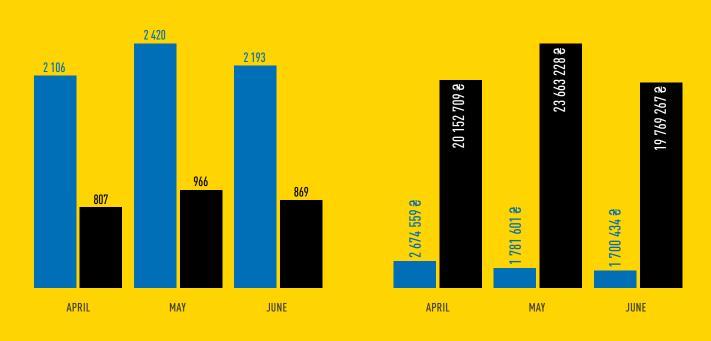
**29** 

9 361

69 741 798 €

GROUPS OF SERVICES	PROVIDERS	SERVICES PROVIDED	AMOUNTS PAID
OUTPATIENT SERVICES	25	6 719	6 156 594 ₴
Bronchoscopy	4	152	154 998 ₴
Hysteroscopy	15	340	1 104 242 공
Esophagogastroduodenoscopy	22	2 437	2 622 377 ₴
Colonoscopy	17	750	1 286 601 은
Mammography	5	2 845	730 560 €
Cystoscopy	16	195	257 816 ₴
INPATIENT SERVICES	16	2 642	63 585 204 €
Health care for newborns in complicated neonatal cases	3	184	8 457 677 <del>2</del>
Health care at acute myocardial infarction	2	339	14 876 227 ₴
Health care at acute cerebral stroke	7	726	15 246 576 ₴
Health care at childbirth	11	1 393	25 004 724 ₴

## DYNAMICS IN THE QUANTITY OF SERVICES PROVIDED AND AMOUNTS PAID



INPATIENT SERVICES

**OUTPATIENT SERVICES** 

#### BY PROPERTY STATUS

PROPERTY STATUS	AMOUNTS PAID	QUANTITY OF PROVIDERS
COMMUNAL	946 136 394 <del>2</del>	74
PRIVATE (WITHOUT PE)	18 423 204 <del>8</del>	10
PE	6 305 896 €	11

TOTAL PAYMENTS

970 865 494 2

BY TYPES OF CARE

EMERGENCY 64 517 372 €

PRIMARY 157 311 685 <del>2</del>

SPECIALIZED 749 036 437 €

#### BREAKDOWN OF PAYMENTS, BY TYPES OF CARE

## QUANTITY OF PATIENTS WHO RECEIVED SERVICES (TOTAL)

TYPE OF CARE	QUANTITY OF PROVIDERS	QUANTITY OF PATIENTS WHO RECEIVED SERVICES	AMOUNTS PAID
General outpatient services	42	203 498	149 902 649 €
Pregnancy management	22	3 715	5 969 670 €
Hemodialysis	4	130	9 619 970 ₴
Research	1		447 199 ₴
Emergency care	1		64 517 372 <del>2</del>
Staff retention	27		4 127 870 <del>2</del>
TB treatment	12	243	5 043 012 €
Health care for people with HIV	1	765	776 275 <del>2</del>
Medical rehabilitation	15	2 424	32 194 680 <del>€</del>
Oncology	4	1 823	43 110 289 <del>€</del>
Palliative care	46	3 289	40 455 178 <del>€</del>
Primary health care	61	241 408	157 101 559 ₴
Priority outpatient services	25	6 143	6 156 594 €
Priority inpatient services	16	2 622	63 585 204 <del>€</del>
Mental health care	21	3 555	30 586 291 <del>€</del>
General inpatient services	25	36 898	354 396 943 ₴
Dental care	18	16 195	2 874 739 ₴

<sup>\*</sup> Payments to medical care providers under the medical quarantee program for the 2nd quarter of 2023 (as of 01.12.23)

QUANTITY OF PROVIDERS	QUANTITY OF PATIENTS WHO RECEIVED SERVICES (TOTAL)	AMOUNTS PAID
13	2 424	32 194 680 <del>€</del>

BY PROVIDER PROPERTY STATUS		
PROPERTY STATUS	AMOUNTS PAID	QUANTITY OF PROVIDERS
COMMUNAL	28 505 060 <del>운</del>	12
PRIVATE (WITHOUT PE)	1 720 380 <del>2</del>	1
PE	1 969 240 운	2

GROUP OF SERVICES	QUANTITY OF PROVIDERS	QUANTITY OF PATIENTS WHO RECEIVED SERVICES	AMOUNTS PAID
Medical rehabilitation of babies born prematurely and/or sick, during the first three years of life	2	316	2 748 280 용
Rehabilitation assistance to adults and children in inpatient settings	6	539	13 389 520 용
Rehabilitation assistance to adults and children in outpatient settings	13	1 590	16 056 880 <del>8</del>

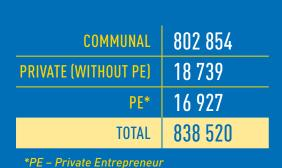
<sup>\*</sup> Total amount (as of 11.12.23) paid to providers under rehabilitation packages for the 2nd quarter of 2023



# Chernihiv oblast

## **DECLARATIONS SUBMITTED TO PHC PHYSICIANS**

# BY PROVIDER PROPERTY STATUS



SPECIALTY	NUMBER OF DOCTORS	NUMBER OF DOCTORS WITH OPS	% WITH OPS**
PEDIATRICIAN	143	52	36,4%
FAMILY DOCTOR	358	175	48,9%
THERAPIST	96	24	25,0%
TOTAL	597	251	42,0%

\*\*OPS - optimal practice size

CURRENT POPULATION

959 315

QUANTITY OF SUBMITTED DECLARATIONS\*\*

838 520

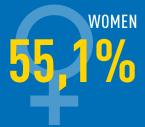
POPULATION WITH DECLARATIONS

87,4%

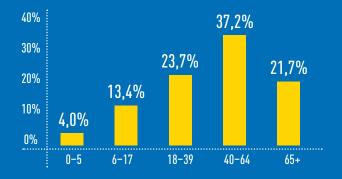
\*\*As of 30.06.2023

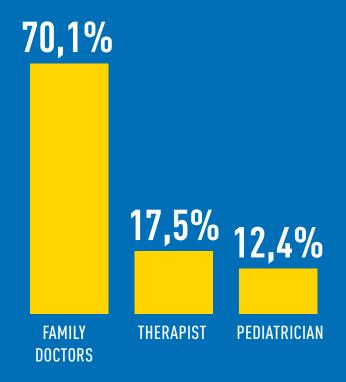
## **BREAKDOWN OF DECLARATIONS**

## BY PATIENT'S GENDER









QUANTITY OF PROVIDERS THAT PROVIDED SERVICES

SERVICES PROVIDED

(TOTAL)

AMOUNTS PAID FOR SERVICES PROVIDED

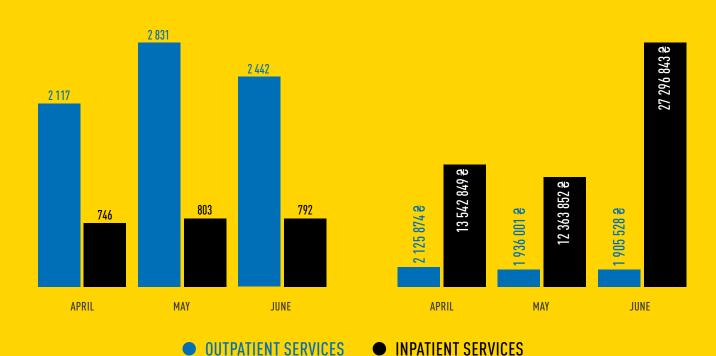
28

9731

**59 170 948 <del>2</del>** 

GROUPS OF SERVICES	PROVIDERS	SERVICES PROVIDED	AMOUNTS PAID
OUTPATIENT SERVICES	25	7 390	5 967 403 <del>2</del>
Bronchoscopy	4	170	271 907 ਵ
Hysteroscopy	7	197	579 847 ਵ
Esophagogastroduodenoscopy	23	2 451	2 787 294 운
Colonoscopy	18	773	1 193 139 론
Mammography	5	3 474	803 280 근
Cystoscopy	9	325	331 936 ₴
INPATIENT SERVICES	15	2 341	53 203 545 €
Health care for newborns in complicated neonatal cases	2	67	3 948 228 €
Health care at acute myocardial infarction	2	203	12 234 618 ₴
Health care at acute cerebral stroke	9	1 160	23 306 577 ₴
Health care at childbirth	9	911	13 714 122 ₴

## DYNAMICS IN THE QUANTITY OF SERVICES PROVIDED AND AMOUNTS PAID



#### BY PROPERTY STATUS

PROPERTY STATUS	AMOUNTS PAID	QUANTITY OF PROVIDERS
COMMUNAL	936 773 166 <del>2</del>	69
PRIVATE (WITHOUT PE)	577 519 <del>2</del>	2
PE	3 299 362 €	10

BY TYPES OF CARE

69 848 410 €

PRIMARY 155 102 036 €

5PECIALIZED 715 699 601 €

## TOTAL PAYMENTS

940 650 047 2

#### BREAKDOWN OF PAYMENTS, BY TYPES OF CARE

## QUANTITY OF PATIENTS WHO RECEIVED SERVICES (TOTAL)

TYPE OF CARE	QUANTITY OF PROVIDERS	QUANTITY OF PATIENTS WHO RECEIVED SERVICES	AMOUNTS PAID
General outpatient services	35	192 853	98 512 073 <del>€</del>
Pregnancy management	21	2 510	4 046 328 ₴
Hemodialysis	3	154	12 267 972 <del>2</del>
Research	2		428 621 <del>≷</del>
Emergency care	1		69 848 410 <del>2</del>
Staff retention	31		3 719 170 ₴
TB treatment	21	342	7 225 133 ₴
Health care for people with HIV	15	3 071	3 578 978 ₴
Medical rehabilitation	10	2 164	33 868 933 €
Oncology	3	1 513	56 094 971 <del>€</del>
Palliative care	30	2 353	27 534 960 €
Primary health care	52	245 282	154 928 988 ₴
Priority outpatient services	24	6 833	5 967 403 €
Priority inpatient services	15	2 316	53 203 545 €
Mental health care	19	2 178	23 679 559 €
General inpatient services	33	46 676	382 175 543 €
Dental care	24	19 951	3 569 460 €

<sup>\*</sup> Payments to medical care providers under the medical guarantee program for the 2nd quarter of 2023 (as of 01.12.23)



QUANTITY OF PROVIDERS	QUANTITY OF PATIENTS WHO RECEIVED SERVICES (TOTAL)	AMOUNTS PAID
10	2 164	33 868 933 €

BY PROVIDER PROPERTY STATUS		
PROPERTY STATUS	AMOUNTS PAID	QUANTITY OF PROVIDERS
COMMUNAL	33 868 933 €	10

GROUP OF SERVICES	QUANTITY OF PROVIDERS	QUANTITY OF PATIENTS WHO RECEIVED SERVICES	AMOUNTS PAID
Medical rehabilitation of babies born prematurely and/or sick, during the first three years of life	1	51	541 000 운
Rehabilitation assistance to adults and children in inpatient settings	9	1 036	23 708 953 운
Rehabilitation assistance to adults and children in outpatient settings	9	1 101	9 618 980 €

<sup>\*</sup> Total amount (as of 11.12.23) paid to providers under rehabilitation packages for the 2nd quarter of 2023



# Reimbursement of the cost of medicines

**ANALYTICS** 



# Ukraine

QUANTITY OF PATIENTS
WHO RECEIVED
MEDICINES

1 193 830



QUANTITY OF PHARMACIES	COMMUNAL	PRIVATE (WITHOUT PE)	PE	OTHER	QUANTITY OF PHARMACY DIVISIONS*	COMMUNAL	PRIVATE (WITHOUT PE)	PE	OTHER
1 298	96	715	483	4	13 312	589	12 045	658	20

<sup>\*</sup> Quantity of pharmacies with NHSU and their divisions as of 30.06.2023

## QUANTITY OF USED PRESCRIPTIONS

3 033 302

## BY PATIENTS' GENDER

63 9 % o



## BY PROPERTY STATUS

COMMUNAL 195 630
PRIVATE 2 683 603
(WITHOUT PE) 147 642
OTHER 6 427

BY PATIENTS' AGE BANDS

60%

40%

20%

0,13%

1,09%

2,99%

0-5

6-17

18-39

40-64

65+

## PRESCRIPTIONS USED AND REIMBURSEMENT AMOUNTS PAID

REIMBURSEMENT PROGRAM	QUANTITY OF PRESCRIPTIONS USED	AMOUNTS PAID
AFFORDABLE MEDICINES*	2 669 093	394 753 402 <del>2</del>
FREE OR CO-PAID INSULIN	314 142	464 090 422 <del>2</del>
DIABETES INSIPIDUS	2 056	9 584 913 €
MENTAL AND BEHAVIORAL DISORDERS. EPILEPSYA	30 967	10 733 284 <del>2</del>
PARKINSON'S DISEASE	16 235	14 395 585 <del>2</del>
IMMUNOSUPPRESSIVE MEDICINES	809	10 767 286 <del>2</del>
TOTAL	3 033 302	904 324 894 ₴

<sup>\*</sup> medicines for outpatient treatment of cardiovascular and cerebrovascular diseases, including primary and secondary prevention of heart attacks and strokes, type 2 diabetes (oral form) and chronic lower respiratory diseases



## Vinnytsia oblast

QUANTITY OF PATIENTS
WHO RECEIVED
MEDICINES

61 567



QUANTITY OF Pharmacies	COMMUNAL	PRIVATE (WITHOUT PE)	PE
74	6	20	48

QUANTITY OF PHARMACY DIVISIONS*	COMMUNAL	PRIVATE (WITHOUT PE)	PE
505	16	433	56

<sup>\*</sup> Quantity of pharmacies with NHSU and their divisions as of 30.06.2023

#### QUANTITY OF USED PRESCRIPTIONS

161 864

BY PATIENTS' GENDER

63,2%



BY PROPERTY STATUS

COMMUNAL 4989

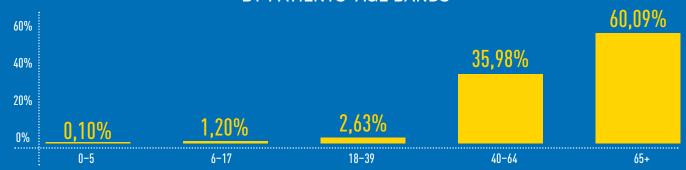
PRIVATE (WITHOUT PE)

138 277

E 1

18 598

#### BY PATIENTS' AGE BANDS



REIMBURSEMENT PROGRAM	QUANTITY OF PRESCRIPTIONS USED	AMOUNTS PAID
AFFORDABLE MEDICINES*	143 356	11 911 755 <del>2</del>
FREE OR CO-PAID INSULIN	15 749	19 175 904 <del>2</del>
DIABETES INSIPIDUS	148	520 461 €
MENTAL AND BEHAVIORAL DISORDERS. EPILEPSYA	1 347	298 367 ₴
PARKINSON'S DISEASE	1 178	653 163 €
IMMUNOSUPPRESSIVE MEDICINES	86	884 381 근
TOTAL	161 864	33 444 033 €

<sup>\*</sup> medicines for outpatient treatment of cardiovascular and cerebrovascular diseases, including primary and secondary prevention of heart attacks and strokes, type 2 diabetes (oral form) and chronic lower respiratory diseases



## Volyn oblast

QUANTITY OF PATIENTS

TY OF PATIENTS WHO RECEIVED 40 989



QUANTITY OF Pharmacies	COMMUNAL	PRIVATE (WITHOUT PE)	PE
17	2	13	2

OF PHARMACY COMMUNAL (WITHOUT PE
OF PHARMACY COMMUNAL (WITHOUT PE

<sup>\*</sup> Quantity of pharmacies with NHSU and their divisions as of 30.06.2023

#### QUANTITY OF USED PRESCRIPTIONS

97 241

BY PATIENTS' GENDER

WOMEN



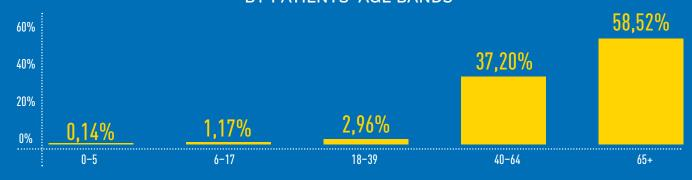
BY PROPERTY STATUS

3066 COMMUNAL

91710 **PRIVATE** (WITHOUT PE)

2 465

#### BY PATIENTS' AGE BANDS



REIMBURSEMENT PROGRAM	QUANTITY OF PRESCRIPTIONS USED	AMOUNTS PAID
AFFORDABLE MEDICINES*	87 997	4 690 417 <del>2</del>
FREE OR CO-PAID INSULIN	7 553	6 951 328 <del>2</del>
DIABETES INSIPIDUS	62	102 137 €
MENTAL AND BEHAVIORAL DISORDERS. EPILEPSYA	1 004	145 013 €
PARKINSON'S DISEASE	541	172 462 €
IMMUNOSUPPRESSIVE MEDICINES	84	236 618 €
TOTAL	97 241	12 297 975 €

<sup>\*</sup> medicines for outpatient treatment of cardiovascular and cerebrovascular diseases, including primary and secondary prevention of heart attacks and strokes, type 2 diabetes (oral form) and chronic lower respiratory diseases



## **Dnipropetrovsk oblast**

QUANTITY OF PATIENTS WHO RECEIVED MEDICINES

123 522



QUANTITY OF Pharmacies	COMMUNAL	PRIVATE (WITHOUT PE)	PE	QUANTITY OF PHARMACY DIVISIONS*	COMMUNAL	PRIVATE (WITHOUT PE)	PE
107	5	72	30	1 258	109	1 104	45

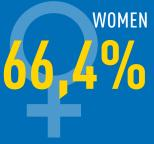
<sup>\*</sup> Quantity of pharmacies with NHSU and their divisions as of 30.06.2023

#### QUANTITY OF USED PRESCRIPTIONS

344 663

BY PATIENTS' GENDER

Di initerio delle





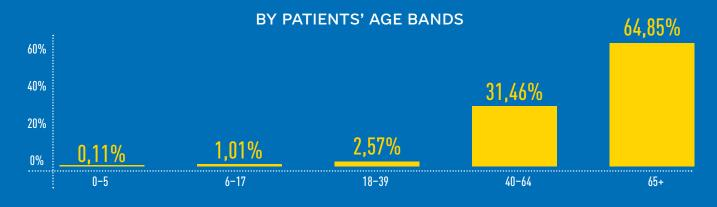
BY PROPERTY STATUS

COMMUNAL 33 260

PRIVATE (WITHOUT PE)

300 567

E 10 836



REIMBURSEMENT PROGRAM	QUANTITY OF PRESCRIPTIONS USED	AMOUNTS PAID
AFFORDABLE MEDICINES*	307 382	34 433 555 <del>2</del>
FREE OR CO-PAID INSULIN	32 473	56 826 504 <del>2</del>
DIABETES INSIPIDUS	174	1 140 689 ₴
MENTAL AND BEHAVIORAL DISORDERS. EPILEPSYA	3 051	1 211 110 <del>2</del>
PARKINSON'S DISEASE	1 568	1 112 118 €
IMMUNOSUPPRESSIVE MEDICINES	15	654 622 €
TOTAL	344 663	95 378 598 €

<sup>\*</sup> medicines for outpatient treatment of cardiovascular and cerebrovascular diseases, including primary and secondary prevention of heart attacks and strokes, type 2 diabetes (oral form) and chronic lower respiratory diseases



## Donetsk oblast

QUANTITY OF PATIENTS WHO RECEIVED MEDICINES

12 731



QUANTITY OF PHARMACIES	COMMUNAL	PRIVATE (WITHOUT PE)	PE	OUANTITY OF PHARMACY DIVISIONS*	COMMUNAL	PRIVATE (WITHOUT PE)	PE
		4	Z	216	ხ	208	_ ქ

<sup>\*</sup> Quantity of pharmacies with NHSU and their divisions as of 30.06.2023

#### QUANTITY OF USED PRESCRIPTIONS

33 083

BY PATIENTS' GENDER

WOMEN

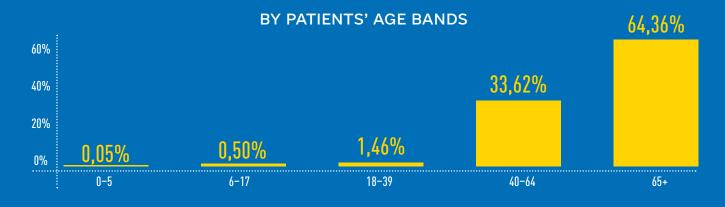


BY PROPERTY STATUS

284 COMMUNAL

32 305 PRIVATE (WITHOUT PE)

> 494 PE



REIMBURSEMENT PROGRAM	QUANTITY OF PRESCRIPTIONS USED	AMOUNTS PAID
AFFORDABLE MEDICINES*	30 891	771 242 <del>2</del>
FREE OR CO-PAID INSULIN	1 949	906 602 €
DIABETES INSIPIDUS	11	21 810 근
MENTAL AND BEHAVIORAL DISORDERS. EPILEPSYA	191	45 497 ₴
PARKINSON'S DISEASE	41	32 439 ₴
IMMUNOSUPPRESSIVE MEDICINES	<del></del>	
TOTAL	33 083	1 777 589 ₴

<sup>\*</sup> medicines for outpatient treatment of cardiovascular and cerebrovascular diseases, including primary and secondary prevention of heart attacks and strokes, type 2 diabetes (oral form) and chronic lower respiratory diseases



## Zhytomyr oblast

QUANTITY OF PATIENTS

TY OF PATIENTS WHO RECEIVED MEDICINES 52 196



QUANTITY OF Pharmacies	COMMUNAL	PRIVATE (WITHOUT PE)	PE
40	8	13	19

QUANTITY OF PHARMACY DIVISIONS*	COMMUNAL	PRIVATE (WITHOUT PE)	PE
537	20	489	28

<sup>\*</sup> Quantity of pharmacies with NHSU and their divisions as of 30.06.2023

#### QUANTITY OF USED PRESCRIPTIONS

131 800

BY PATIENTS' GENDER

WOMEN



BY PROPERTY STATUS

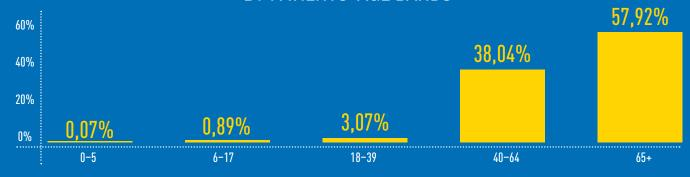
5733 COMMUNAL

**PRIVATE** (WITHOUT PE)

120 742

5 325

#### BY PATIENTS' AGE BANDS



REIMBURSEMENT PROGRAM	QUANTITY OF PRESCRIPTIONS USED	AMOUNTS PAID
AFFORDABLE MEDICINES*	116 634	4 713 724 <del>2</del>
FREE OR CO-PAID INSULIN	12 576	8 830 302 <del>2</del>
DIABETES INSIPIDUS	68	108 464 €
MENTAL AND BEHAVIORAL DISORDERS. EPILEPSYA	1 919	262 079 ₴
PARKINSON'S DISEASE	585	195 043 ₴
IMMUNOSUPPRESSIVE MEDICINES	18	87 091 <del>2</del>
TOTAL	131 800	14 196 703 €

<sup>\*</sup> medicines for outpatient treatment of cardiovascular and cerebrovascular diseases, including primary and secondary prevention of heart attacks and strokes, type 2 diabetes (oral form) and chronic lower respiratory diseases



## Zakarpattia oblast

QUANTITY OF PATIENTS
WHO RECEIVED
MEDICINES

41 594



QUANTITY OF Pharmacies	COMMUNAL	PRIVATE (WITHOUT PE)	PE
63	4	15	44

QUANTITY OF PHARMACY DIVISIONS*	COMMUNAL	PRIVATE (WITHOUT PE)	PE
416	4	366	46

<sup>\*</sup> Quantity of pharmacies with NHSU and their divisions as of 30.06.2023

#### QUANTITY OF USED PRESCRIPTIONS

102 366

BY PATIENTS' GENDER

6110% 0%



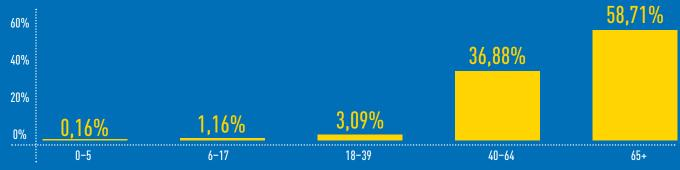
**BY PROPERTY STATUS** 

COMMUNAL 1 226

PRIVATE 85 987

PE 15 153

#### BY PATIENTS' AGE BANDS



REIMBURSEMENT PROGRAM	QUANTITY OF PRESCRIPTIONS USED	AMOUNTS PAID
AFFORDABLE MEDICINES*	92 706	13 405 826 €
FREE OR CO-PAID INSULIN	8 522	15 276 927 <del>2</del>
DIABETES INSIPIDUS	53	206 462 €
MENTAL AND BEHAVIORAL DISORDERS. EPILEPSYA	739	265 665 <del>2</del>
PARKINSON'S DISEASE	339	233 926 ₴
IMMUNOSUPPRESSIVE MEDICINES	7	66 111 €
TOTAL	102 366	29 454 916 ₴

<sup>\*</sup> medicines for outpatient treatment of cardiovascular and cerebrovascular diseases, including primary and secondary prevention of heart attacks and strokes, type 2 diabetes (oral form) and chronic lower respiratory diseases



## Zaporizhzhia oblast

QUANTITY OF PATIENTS

TY OF PATIENTS WHO RECEIVED MEDICINES 34 941



24	2	77	
QUANTITY OF Pharmacies	COMMUNAL	PRIVATE (WITHOUT PF)	PE

divisions*	23	469	
QUANTITY OF PHARMACY	COMMUNAL	PRIVATE (WITHOUT	PE

<sup>\*</sup> Quantity of pharmacies with NHSU and their divisions as of 30.06.2023

#### QUANTITY OF USED PRESCRIPTIONS

87 298

BY PATIENTS' GENDER

WOMEN

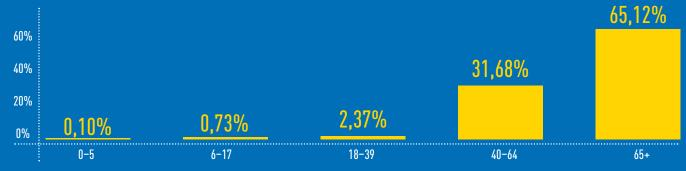
BY PROPERTY STATUS

1828 COMMUNAL

85 470 PRIVATE (WITHOUT PE)

PF

#### BY PATIENTS' AGE BANDS



REIMBURSEMENT PROGRAM	QUANTITY OF PRESCRIPTIONS USED	AMOUNTS PAID
AFFORDABLE MEDICINES*	80 312	25 963 424 <del>2</del>
FREE OR CO-PAID INSULIN	6 488	12 844 811 <del>2</del>
DIABETES INSIPIDUS	58	281 895 ₴
MENTAL AND BEHAVIORAL DISORDERS. EPILEPSYA	293	169 138 €
PARKINSON'S DISEASE	117	214 415 ₴
IMMUNOSUPPRESSIVE MEDICINES	30	384 253 ₴
TOTAL	87 298	39 857 935 €

<sup>\*</sup> medicines for outpatient treatment of cardiovascular and cerebrovascular diseases, including primary and secondary prevention of heart attacks and strokes, type 2 diabetes (oral form) and chronic lower respiratory diseases



## Ivano-Frankivsk oblast

QUANTITY OF PATIENTS

WHO RECEIVED 47 341



QUANTITY OF Pharmacies	COMMUNAL	PRIVATE (WITHOUT PE)	PE	QUANTITY OF PHARMACY DIVISIONS*
96	8	31	57	597

QUANTITY OF PHARMACY DIVISIONS*	COMMUNAL	PRIVATE (WITHOUT PE)	PE
597	13	515	69

<sup>\*</sup> Quantity of pharmacies with NHSU and their divisions as of 30.06.2023

#### QUANTITY OF USED PRESCRIPTIONS

113 934

BY PATIENTS' GENDER

WOMEN



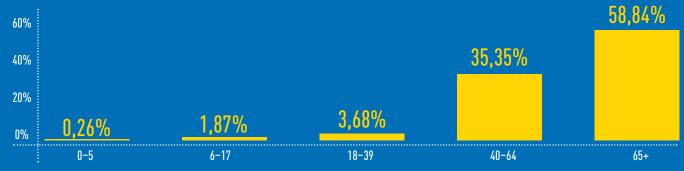
BY PROPERTY STATUS

2740 COMMUNAL

96 623 **PRIVATE** (WITHOUT PE)

14 571

#### BY PATIENTS' AGE BANDS



REIMBURSEMENT PROGRAM	QUANTITY OF PRESCRIPTIONS USED	AMOUNTS PAID
AFFORDABLE MEDICINES*	99 533	13 326 365 <del>2</del>
FREE OR CO-PAID INSULIN	12 813	16 050 870 <del>2</del>
DIABETES INSIPIDUS	97	241 616 근
MENTAL AND BEHAVIORAL DISORDERS. EPILEPSYA	1 003	276 831 €
PARKINSON'S DISEASE	480	194 062 ₴
IMMUNOSUPPRESSIVE MEDICINES	8	152 170 ₴
TOTAL	113 934	30 241 914 €

<sup>\*</sup> medicines for outpatient treatment of cardiovascular and cerebrovascular diseases, including primary and secondary prevention of heart attacks and strokes, type 2 diabetes (oral form) and chronic lower respiratory diseases



## Kyiv oblast

QUANTITY OF PATIENTS

TY OF PATIENTS WHO RECEIVED MEDICINES 53 526



QUANTITY OF Pharmacies	COMMUNAL	PRIVATE (WITHOUT PE)	PE	
59	8	38	13	

QUANTITY OF PHARMACY DIVISIONS*	COMMUNAL	PRIVATE (WITHOUT PE)	PE
726	25	685	16

<sup>\*</sup> Quantity of pharmacies with NHSU and their divisions as of 30.06.2023

#### QUANTITY OF USED PRESCRIPTIONS

127 276

BY PATIENTS' GENDER

WOMEN

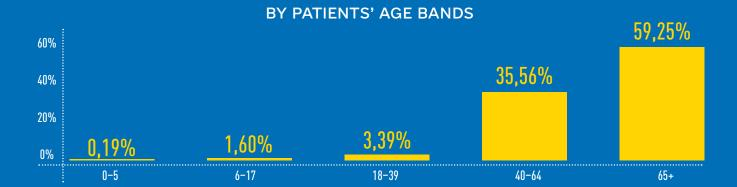


BY PROPERTY STATUS

7 299 COMMUNAL

**PRIVATE** (WITHOUT PE) 118 693

1 284



REIMBURSEMENT PROGRAM	QUANTITY OF PRESCRIPTIONS USED	AMOUNTS PAID
AFFORDABLE MEDICINES*	108 486	13 087 630 €
FREE OR CO-PAID INSULIN	16 869	21 240 834 <del>2</del>
DIABETES INSIPIDUS	87	431 621 <del>2</del>
MENTAL AND BEHAVIORAL DISORDERS. EPILEPSYA	1 008	412 485 <del>2</del>
PARKINSON'S DISEASE	782	498 270 <del>2</del>
IMMUNOSUPPRESSIVE MEDICINES	44	372 697 <del>2</del>
TOTAL	127 276	36 043 536 €

<sup>\*</sup> medicines for outpatient treatment of cardiovascular and cerebrovascular diseases, including primary and secondary prevention of heart attacks and strokes, type 2 diabetes (oral form) and chronic lower respiratory diseases



## Kirovohrad oblast

QUANTITY OF PATIENTS

TY OF PATIENTS WHO RECEIVED MEDICINES 35 157



QUANTITY OF Pharmacies	COMMUNAL	PRIVATE (WITHOUT PE)	PE	
24	2	13	9	

QUANTITY OF PHARMACY DIVISIONS*	COMMUNAL	PRIVATE (WITHOUT PE)	PE
332	10	308	14

<sup>\*</sup> Quantity of pharmacies with NHSU and their divisions as of 30.06.2023

#### QUANTITY OF USED PRESCRIPTIONS

**97 207** 

BY PATIENTS' GENDER

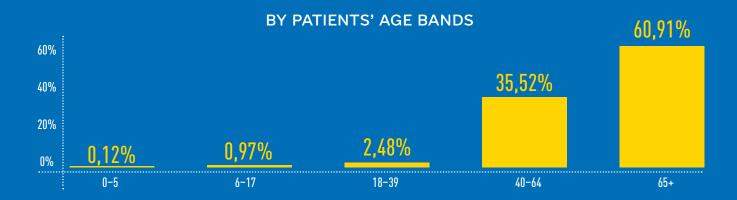
WOMEN

BY PROPERTY STATUS

1774 COMMUNAL

**PRIVATE** 91 414 (WITHOUT PE)

4019



REIMBURSEMENT PROGRAM	QUANTITY OF PRESCRIPTIONS USED	AMOUNTS PAID
AFFORDABLE MEDICINES*	84 351	1 614 177 €
FREE OR CO-PAID INSULIN	11 818	1 388 947 <del>2</del>
DIABETES INSIPIDUS	69	29 955 ₴
MENTAL AND BEHAVIORAL DISORDERS. EPILEPSYA	694	38 597 ₴
PARKINSON'S DISEASE	268	43 920 ₴
IMMUNOSUPPRESSIVE MEDICINES	7	36 653 €
TOTAL	97 207	3 152 249 €

<sup>\*</sup> medicines for outpatient treatment of cardiovascular and cerebrovascular diseases, including primary and secondary prevention of heart attacks and strokes, type 2 diabetes (oral form) and chronic lower respiratory diseases



## Lviv oblast

QUANTITY OF PATIENTS WHO RECEIVED **MEDICINES** 

87 891



QUANTITY OF PHARMACIES	COMMUNAL	PRIVATE (WITHOUT PE)	PE	OTHER	QUANTITY OF PHARMACY DIVISIONS*	COMMUNAL	PRIVATE (WITHOUT PE)	PE	OTHER
102	10	64	27	1	992	9	951	32	

<sup>\*</sup> Quantity of pharmacies with NHSU and their divisions as of 30.06.2023

#### QUANTITY OF USED PRESCRIPTIONS

210 226

BY PATIENTS' GENDER

WOMEN

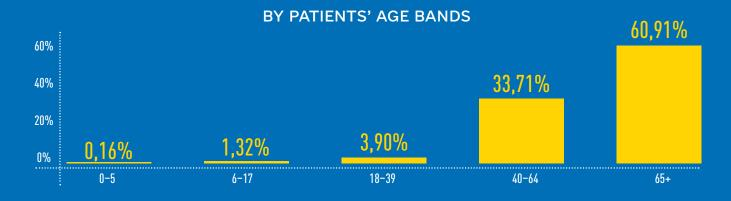


BY PROPERTY STATUS

2 263 COMMUNAL

204 758 PRIVATE (WITHOUT PE)

3 205



REIMBURSEMENT PROGRAM	QUANTITY OF PRESCRIPTIONS USED	AMOUNTS PAID
AFFORDABLE MEDICINES*	182 559	81 196 016 <del>2</del>
FREE OR CO-PAID INSULIN	22 707	103 256 379 ₴
DIABETES INSIPIDUS	117	2 203 490 <del>2</del>
MENTAL AND BEHAVIORAL DISORDERS. EPILEPSYA	2 984	2 150 519 <del>2</del>
PARKINSON'S DISEASE	1 777	3 606 038 €
IMMUNOSUPPRESSIVE MEDICINES	82	2 340 273 <del>2</del>
TOTAL	210 226	194 752 715 €

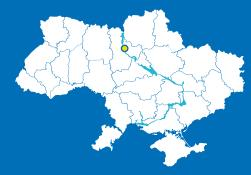
<sup>\*</sup> medicines for outpatient treatment of cardiovascular and cerebrovascular diseases, including primary and secondary prevention of heart attacks and strokes, type 2 diabetes (oral form) and chronic lower respiratory diseases



## Kyiv city

QUANTITY OF PATIENTS

TY OF PATIENTS WHO RECEIVED MEDICINES 82 295



QUANTITY OF Pharmacies	COMMUNAL	PRIVATE (WITHOUT PE)	PE	OUANTITY OF PHARMACY DIVISIONS*	COMMUNAL	PRIVATE (WITHOUT PE)	PE
109	1	106	2	1 324	128	1 191	5

<sup>\*</sup> Quantity of pharmacies with NHSU and their divisions as of 30.06.2023

#### QUANTITY OF USED PRESCRIPTIONS

189 277

BY PATIENTS' GENDER

WOMEN



BY PROPERTY STATUS

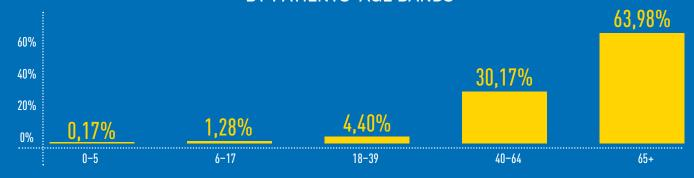
63 367 COMMUNAL

PRIVATE (WITHOUT PE)

125 905

PE

#### BY PATIENTS' AGE BANDS



REIMBURSEMENT PROGRAM	QUANTITY OF PRESCRIPTIONS USED	AMOUNTS PAID
AFFORDABLE MEDICINES*	157 629	85 024 832 <del>2</del>
FREE OR CO-PAID INSULIN	25 374	79 552 075 <del>2</del>
DIABETES INSIPIDUS	175	1 420 313 <del>2</del>
MENTAL AND BEHAVIORAL DISORDERS. EPILEPSYA	4 541	2 601 434 €
PARKINSON'S DISEASE	1 389	3 176 187 <del>2</del>
IMMUNOSUPPRESSIVE MEDICINES	169	3 093 325 €
TOTAL	189 277	174 868 167 €

<sup>\*</sup> medicines for outpatient treatment of cardiovascular and cerebrovascular diseases, including primary and secondary prevention of heart attacks and strokes, type 2 diabetes (oral form) and chronic lower respiratory diseases



## Mykolaiv oblast

QUANTITY OF PATIENTS WHO RECEIVED MEDICINES 31 255



QUANTITY OF Pharmacies	COMMUNAL	PRIVATE (WITHOUT PE)	PE
40	1	14	25

QUANTITY OF PHARMACY DIVISIONS*	COMMUNAL	PRIVATE (WITHOUT PE)	PE
324	8	277	39

<sup>\*</sup> Quantity of pharmacies with NHSU and their divisions as of 30.06.2023

#### QUANTITY OF USED PRESCRIPTIONS

88 328

BY PATIENTS' GENDER





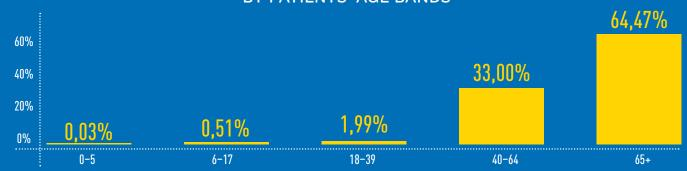
BY PROPERTY STATUS

342 COMMUNAL

79 881 **PRIVATE** (WITHOUT PE)

8 105

#### BY PATIENTS' AGE BANDS



REIMBURSEMENT PROGRAM	QUANTITY OF PRESCRIPTIONS USED	AMOUNTS PAID
AFFORDABLE MEDICINES*	82 272	5 755 147 €
FREE OR CO-PAID INSULIN	5 290	4 464 394 €
DIABETES INSIPIDUS	60	199 349 ₴
MENTAL AND BEHAVIORAL DISORDERS. EPILEPSYA	470	113 868 €
PARKINSON'S DISEASE	224	99 699 ₴
IMMUNOSUPPRESSIVE MEDICINES	12	76 742 <del>2</del>
TOTAL	88 328	10 709 199 ₴

<sup>\*</sup> medicines for outpatient treatment of cardiovascular and cerebrovascular diseases, including primary and secondary prevention of heart attacks and strokes, type 2 diabetes (oral form) and chronic lower respiratory diseases



## Odesa oblast

QUANTITY OF PATIENTS
WHO RECEIVED
MEDICINES

60 975



QUANTITY OF Pharmacies	COMMUNAL	PRIVATE (WITHOUT PE)	PE	QUANTITY OF PHARMACY DIVISIONS*	COMMUNAL	PRIVATE (WITHOUT PE)	PE
56	1	38	17	821	18	781	22

<sup>\*</sup> Quantity of pharmacies with NHSU and their divisions as of 30.06.2023

#### QUANTITY OF USED PRESCRIPTIONS

155 809

BY PATIENTS' GENDER



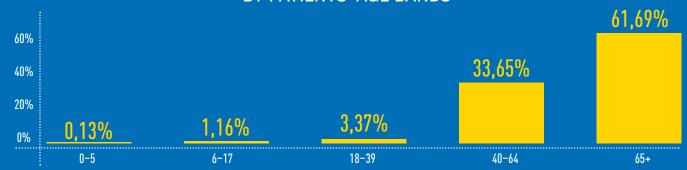
BY PROPERTY STATUS

COMMUNAL 10 971

PRIVATE (WITHOUT PE) 138 114

PE 6724

#### BY PATIENTS' AGE BANDS



REIMBURSEMENT PROGRAM	QUANTITY OF PRESCRIPTIONS USED	AMOUNTS PAID
AFFORDABLE MEDICINES*	133 106	17 352 495 ₴
FREE OR CO-PAID INSULIN	20 809	22 820 252 <del>2</del>
DIABETES INSIPIDUS	123	456 076 <del>2</del>
MENTAL AND BEHAVIORAL DISORDERS. EPILEPSYA	1 190	232 943 <del>2</del>
PARKINSON'S DISEASE	529	288 589 <del>2</del>
IMMUNOSUPPRESSIVE MEDICINES	52	823 344 <del>2</del>
TOTAL	155 809	41 973 699 ₴

<sup>\*</sup> medicines for outpatient treatment of cardiovascular and cerebrovascular diseases, including primary and secondary prevention of heart attacks and strokes, type 2 diabetes (oral form) and chronic lower respiratory diseases



## Poltava oblast

QUANTITY OF PATIENTS
WHO RECEIVED
MEDICINES

60 112



QUANTITY OF Pharmacies	COMMUNAL	PRIVATE (WITHOUT PE)	PE
30	2	18	10

OF PHARMACY DIVISIONS*	COMMUNAL	(WITHOUT PE)	PE
541	6	506	29

<sup>\*</sup> Quantity of pharmacies with NHSU and their divisions as of 30.06.2023

#### QUANTITY OF USED PRESCRIPTIONS

**151 717** 

BY PATIENTS' GENDER

WOMEN 7 % O



**BY PROPERTY STATUS** 

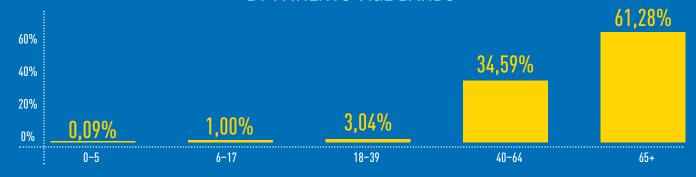
COMMUNAL 185

PRIVATE (WITHOUT PE)

140 141

PE 11 391

#### BY PATIENTS' AGE BANDS



REIMBURSEMENT PROGRAM	QUANTITY OF PRESCRIPTIONS USED	AMOUNTS PAID
AFFORDABLE MEDICINES*	130 048	4 297 720 €
FREE OR CO-PAID INSULIN	19 702	16 570 709 <del>2</del>
DIABETES INSIPIDUS	74	166 774 ₴
MENTAL AND BEHAVIORAL DISORDERS. EPILEPSYA	1 129	143 338 ₴
PARKINSON'S DISEASE	749	233 291 €
IMMUNOSUPPRESSIVE MEDICINES	15	31 912 €
TOTAL	151 717	21 443 744 €

<sup>\*</sup> medicines for outpatient treatment of cardiovascular and cerebrovascular diseases, including primary and secondary prevention of heart attacks and strokes, type 2 diabetes (oral form) and chronic lower respiratory diseases

## Rivne oblast

QUANTITY OF PATIENTS

TY OF PATIENTS WHO RECEIVED 42 915



QUANTITY OF Pharmacies	COMMUNAL	PRIVATE (WITHOUT PE)	PE
41	4	16	21

OUANTITY OF PHARMACY DIVISIONS*	COMMUNAL	PRIVATE (WITHOUT PE)	PE
447	5	411	31

<sup>\*</sup> Quantity of pharmacies with NHSU and their divisions as of 30.06.2023

#### QUANTITY OF USED PRESCRIPTIONS

**97 387** 

BY PATIENTS' GENDER

WOMEN



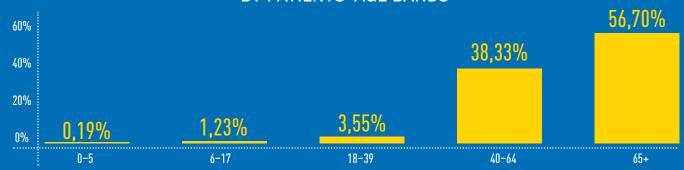
BY PROPERTY STATUS

2099 COMMUNAL

**PRIVATE** (WITHOUT PE)

4 119

#### BY PATIENTS' AGE BANDS



REIMBURSEMENT PROGRAM	QUANTITY OF PRESCRIPTIONS USED	AMOUNTS PAID
AFFORDABLE MEDICINES*	86 110	4 937 159 ₴
FREE OR CO-PAID INSULIN	9 756	7 679 172 €
DIABETES INSIPIDUS	66	221 639 <del>2</del>
MENTAL AND BEHAVIORAL DISORDERS. EPILEPSYA	757	189 212 <del>2</del>
PARKINSON'S DISEASE	655	416 319 <del>2</del>
IMMUNOSUPPRESSIVE MEDICINES	43	309 647 €
TOTAL	97 387	13 753 149 ₴

<sup>\*</sup> medicines for outpatient treatment of cardiovascular and cerebrovascular diseases, including primary and secondary prevention of heart attacks and strokes, type 2 diabetes (oral form) and chronic lower respiratory diseases



## Sumy oblast

QUANTITY OF PATIENTS

TY OF PATIENTS WHO RECEIVED 44 679



26		11	15	
QUANTITY OF Pharmacies	COMMUNAL	PRIVATE (WITHOUT PE)	PE	0

QUANTITY OF PHARMACY DIVISIONS*	COMMUNAL	PRIVATE (WITHOUT PE)	PE
317		298	19

<sup>\*</sup> Quantity of pharmacies with NHSU and their divisions as of 30.06.2023

#### QUANTITY OF USED PRESCRIPTIONS

112 194

BY PATIENTS' GENDER

WOMEN



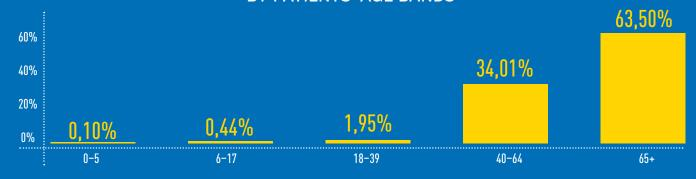
BY PROPERTY STATUS

COMMUNAL

**PRIVATE** (WITHOUT PE) 105 812

6 382

#### BY PATIENTS' AGE BANDS



REIMBURSEMENT PROGRAM	QUANTITY OF PRESCRIPTIONS USED	AMOUNTS PAID
AFFORDABLE MEDICINES*	103 536	2 115 918 ₴
FREE OR CO-PAID INSULIN	6 873	1 034 014 <del>2</del>
DIABETES INSIPIDUS	59	30 095 €
MENTAL AND BEHAVIORAL DISORDERS. EPILEPSYA	1 285	113 983 ₴
PARKINSON'S DISEASE	424	71 502 <del>2</del>
IMMUNOSUPPRESSIVE MEDICINES	17	
TOTAL	112 194	3 365 513 €

<sup>\*</sup> medicines for outpatient treatment of cardiovascular and cerebrovascular diseases, including primary and secondary prevention of heart attacks and strokes, type 2 diabetes (oral form) and chronic lower respiratory diseases



## Ternopil oblast

QUANTITY OF PATIENTS WHO RECEIVED MEDICINES 39 673



QUANTITY OF PHARMACIES	COMMUNAL	PRIVATE (WITHOUT PE)	PE	OTHER	QUANTITY OF PHARMACY DIVISIONS*	COMMUNAL	PRIVATE (WITHOUT PE)	PE	OTHER
52	4	6	41	1	368	7	296	50	15

<sup>\*</sup> Quantity of pharmacies with NHSU and their divisions as of 30.06.2023

#### QUANTITY OF USED PRESCRIPTIONS

109 032

BY PATIENTS' GENDER

WOMEN

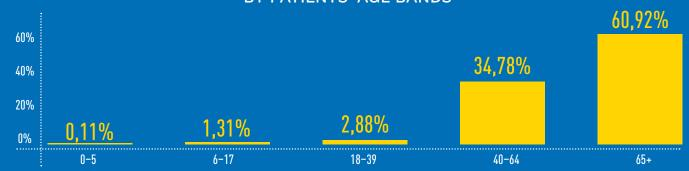


BY PROPERTY STATUS

5 044 COMMUNAL 86 214 **PRIVATE** (WITHOUT PE) 12 703

5 071 OTHER

#### BY PATIENTS' AGE BANDS



REIMBURSEMENT PROGRAM	QUANTITY OF PRESCRIPTIONS USED	AMOUNTS PAID
AFFORDABLE MEDICINES*	96 855	2 987 122 <del>2</del>
FREE OR CO-PAID INSULIN	10 298	4 255 110 <del>2</del>
DIABETES INSIPIDUS	71	101 202 ₹
MENTAL AND BEHAVIORAL DISORDERS. EPILEPSYA	1 020	187 925 €
PARKINSON'S DISEASE	779	322 666 ₴
IMMUNOSUPPRESSIVE MEDICINES	9	51 020 €
TOTAL	109 032	7 905 044 €

<sup>\*</sup> medicines for outpatient treatment of cardiovascular and cerebrovascular diseases, including primary and secondary prevention of heart attacks and strokes, type 2 diabetes (oral form) and chronic lower respiratory diseases



## Kharkiv oblast

QUANTITY OF PATIENTS MEDICINES

TY OF PATIENTS WHO RECEIVED 69 369



QUANTITY OF Pharmacies	COMMUNAL	PRIVATE (WITHOUT PE)	PE	
110	5	94	11	

QUANTITY OF PHARMACY DIVISIONS*	COMMUNAL	PRIVATE (WITHOUT PE)	PE
835	43	780	12

<sup>\*</sup> Quantity of pharmacies with NHSU and their divisions as of 30.06.2023

#### QUANTITY OF USED PRESCRIPTIONS

187 384

BY PATIENTS' GENDER





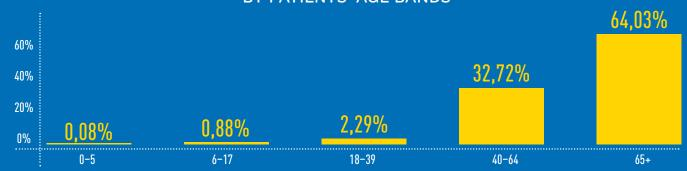
BY PROPERTY STATUS

13 785 COMMUNAL

**PRIVATE** (WITHOUT PE) 173 042

557

BY PATIENTS' AGE BANDS



REIMBURSEMENT PROGRAM	QUANTITY OF PRESCRIPTIONS USED	AMOUNTS PAID
AFFORDABLE MEDICINES*	165 457	44 659 213 <del>2</del>
FREE OR CO-PAID INSULIN	19 918	30 132 542 <del>2</del>
DIABETES INSIPIDUS	125	865 687 근
MENTAL AND BEHAVIORAL DISORDERS. EPILEPSYA	1 191	481 911 ₴
PARKINSON'S DISEASE	689	996 990 ₴
IMMUNOSUPPRESSIVE MEDICINES	4	194 807 ₴
TOTAL	187 384	77 331 150 €

<sup>\*</sup> medicines for outpatient treatment of cardiovascular and cerebrovascular diseases, including primary and secondary prevention of heart attacks and strokes, type 2 diabetes (oral form) and chronic lower respiratory diseases



## Kherson oblast

**QUANTITY OF PATIENTS** WHO RECEIVED **MEDICINES** 

4 322



QUANTITY OF PHARMACY DIVISIONS*	COMMUNAL	PRIVATE (WITHOUT PE)	PE
113		99	14

<sup>\*</sup> Quantity of pharmacies with NHSU and their divisions as of 30.06.2023

#### QUANTITY OF USED PRESCRIPTIONS

11 382

BY PATIENTS' GENDER





BY PROPERTY STATUS

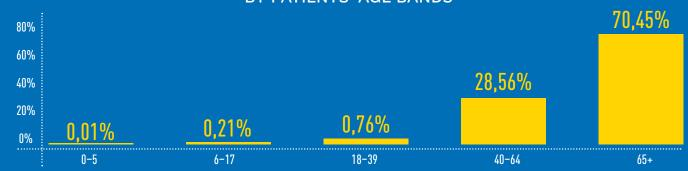
**COMMUNAL** 

**PRIVATE** (WITHOUT PE) 10 885

PE

497

BY PATIENTS' AGE BANDS



REIMBURSEMENT PROGRAM	QUANTITY OF PRESCRIPTIONS USED	AMOUNTS PAID
AFFORDABLE MEDICINES*	11 108	349 306 ₴
FREE OR CO-PAID INSULIN	232	1 070 192 <del>2</del>
DIABETES INSIPIDUS	1	13 687 €
MENTAL AND BEHAVIORAL DISORDERS. EPILEPSYA	26	5 870 <del>2</del>
PARKINSON'S DISEASE	15	7 822 <del>2</del>
IMMUNOSUPPRESSIVE MEDICINES	<del></del>	
TOTAL	11 382	1 446 876 ₴

<sup>\*</sup> medicines for outpatient treatment of cardiovascular and cerebrovascular diseases, including primary and secondary prevention of heart attacks and strokes, type 2 diabetes (oral form) and chronic lower respiratory diseases

## Khmelnytskyi oblast

QUANTITY OF PATIENTS

WHO RECEIVED MEDICINES 59 139



QUANTITY OF Pharmacies	COMMUNAL	PRIVATE (WITHOUT PE)	PE	
98	9	68	21	

QUANTITY OF PHARMACY DIVISIONS*	COMMUNAL	PRIVATE (WITHOUT PE)	PE	
683	23	631	29	

<sup>\*</sup> Quantity of pharmacies with NHSU and their divisions as of 30.06.2023

#### QUANTITY OF USED PRESCRIPTIONS

**152 111** 

BY PATIENTS' GENDER

WOMEN



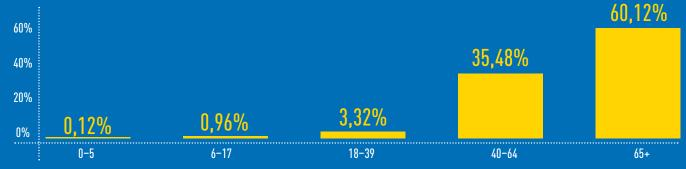
BY PROPERTY STATUS

4 663 COMMUNAL

142 558 PRIVATE (WITHOUT PE)

4890

#### BY PATIENTS' AGE BANDS



REIMBURSEMENT PROGRAM	QUANTITY OF PRESCRIPTIONS USED	AMOUNTS PAID
AFFORDABLE MEDICINES*	133 392	9 942 387 €
FREE OR CO-PAID INSULIN	14 876	10 706 868 <del>2</del>
DIABETES INSIPIDUS	134	351 722 <del>2</del>
MENTAL AND BEHAVIORAL DISORDERS. EPILEPSYA	2 713	941 875 <del>2</del>
PARKINSON'S DISEASE	993	525 304 <del>2</del>
IMMUNOSUPPRESSIVE MEDICINES	3	
TOTAL	152 111	22 468 155 €

<sup>\*</sup> medicines for outpatient treatment of cardiovascular and cerebrovascular diseases, including primary and secondary prevention of heart attacks and strokes, type 2 diabetes (oral form) and chronic lower respiratory diseases

## Cherkasy oblast

QUANTITY OF PATIENTS MEDICINES

TY OF PATIENTS WHO RECEIVED 46 617



QUANTITY OF Pharmacies	COMMUNAL	PRIVATE (WITHOUT PE)	PE
46	7	15	24

QUANTITY OF PHARMACY DIVISIONS*	COMMUNAL	PRIVATE (WITHOUT PE)	PE
486	79	369	38

<sup>\*</sup> Quantity of pharmacies with NHSU and their divisions as of 30.06.2023

#### QUANTITY OF USED PRESCRIPTIONS

114 176

BY PATIENTS' GENDER

WOMEN



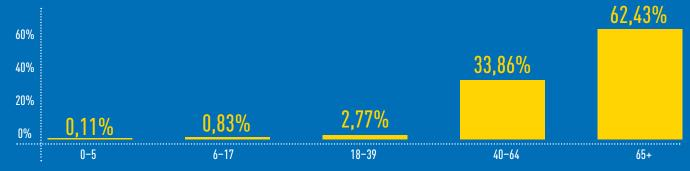
BY PROPERTY STATUS

25 518 COMMUNAL

83 029 **PRIVATE** (WITHOUT PE)

5 629

#### BY PATIENTS' AGE BANDS



REIMBURSEMENT PROGRAM	QUANTITY OF PRESCRIPTIONS USED	AMOUNTS PAID
AFFORDABLE MEDICINES*	98 214	5 524 435 <del>2</del>
FREE OR CO-PAID INSULIN	13 838	11 473 657 €
DIABETES INSIPIDUS	60	186 398 ₴
MENTAL AND BEHAVIORAL DISORDERS. EPILEPSYA	977	233 888 €
PARKINSON'S DISEASE	1 040	736 682 €
IMMUNOSUPPRESSIVE MEDICINES	47	388 087 ₴
TOTAL	114 176	18 543 147 €

<sup>\*</sup> medicines for outpatient treatment of cardiovascular and cerebrovascular diseases, including primary and secondary prevention of heart attacks and strokes, type 2 diabetes (oral form) and chronic lower respiratory diseases



## Chernivtsi oblast

QUANTITY OF PATIENTS

WHO RECEIVED MEDICINES 27 946



QUANTITY OF PHARMACIES	COMMUNAL	PRIVATE (WITHOUT PE)	PE	OTHER	QUANTITY OF PHARMACY DIVISIONS*	COMMUNAL	PRIVATE (WITHOUT PE)	PE	OTHER
51	5	9	35	2	306	12	249	40	5

<sup>\*</sup> Quantity of pharmacies with NHSU and their divisions as of 30.06.2023

#### QUANTITY OF USED PRESCRIPTIONS

68 665

#### BY PATIENTS' GENDER

WOMEN



BY PROPERTY STATUS

4 850 COMMUNAL

54 892 **PRIVATE** (WITHOUT PE)

7 567

1356 **OTHER** 

#### BY PATIENTS' AGE BANDS



REIMBURSEMENT PROGRAM	QUANTITY OF PRESCRIPTIONS USED	AMOUNTS PAID
AFFORDABLE MEDICINES*	58 292	4 975 863 €
FREE OR CO-PAID INSULIN	9 511	5 699 403 €
DIABETES INSIPIDUS	94	192 906 ₴
MENTAL AND BEHAVIORAL DISORDERS. EPILEPSYA	339	74 019 <del>2</del>
PARKINSON'S DISEASE	384	174 197 ₴
IMMUNOSUPPRESSIVE MEDICINES	45	573 478 ₴
TOTAL	68 665	11 689 865 €

<sup>\*</sup> medicines for outpatient treatment of cardiovascular and cerebrovascular diseases, including primary and secondary prevention of heart attacks and strokes, type 2 diabetes (oral form) and chronic lower respiratory diseases



## Chernihiv oblast

QUANTITY OF PATIENTS

TY OF PATIENTS WHO RECEIVED MEDICINES 37 542



QUANTITY OF Pharmacies	COMMUNAL	PRIVATE (WITHOUT PE)	PE
19	1	11	7

QUANTITY OF PHARMACY DIVISIONS*	COMMUNAL	PRIVATE (WITHOUT PE)	PE
290	3	272	15

<sup>\*</sup> Quantity of pharmacies with NHSU and their divisions as of 30.06.2023

#### QUANTITY OF USED PRESCRIPTIONS

88 882

BY PATIENTS' GENDER





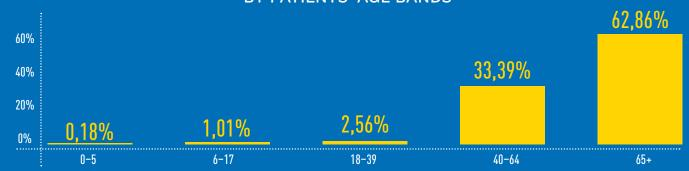
BY PROPERTY STATUS

344 COMMUNAL

85 415 **PRIVATE** (WITHOUT PE)

3 123

#### BY PATIENTS' AGE BANDS



REIMBURSEMENT PROGRAM	QUANTITY OF PRESCRIPTIONS USED	AMOUNTS PAID
AFFORDABLE MEDICINES*	78 867	1 717 673 <del>2</del>
FREE OR CO-PAID INSULIN	8 148	5 882 627 <del>2</del>
DIABETES INSIPIDUS	70	90 468 ₴
MENTAL AND BEHAVIORAL DISORDERS. EPILEPSYA	1 096	137 721 €
PARKINSON'S DISEASE	689	390 480 ₴
IMMUNOSUPPRESSIVE MEDICINES	12	10 055 <del>2</del>
TOTAL	88 882	8 229 024 ₴

<sup>\*</sup> medicines for outpatient treatment of cardiovascular and cerebrovascular diseases, including primary and secondary prevention of heart attacks and strokes, type 2 diabetes (oral form) and chronic lower respiratory diseases



# Electronic health records

**ANALYTICS** 



SONFIDENT ANDENT

## Ukraine

#### MANAGING ELECTRONIC HEALTH RECORDS



NUMBER OF PROVIDERS
THAT CREATED EHR

4848


NUMBER OF PHYSICIANS WHO CREATED EHR

98 291

NUMBER OF PATIENTS
WITH EHR

12 917 358

#### **EHR MONTHLY DYNAMICS**



#### EHR BREAKDOWN BY TYPE

247 817 287

EHR TYPE	NUMBER OF PROVIDERS THAT CREATED EHR	NUMBER OF PHYSICIANS WHO CREATED EHR	NUMBER OF PATIENTS WITH EHR	QUANTITY OF CREATED EHR
Care plan activities	1 452	14 883	602 653	2 005 450
Immunization	2 260	20 644	1 193 872	4 090 179
Encounters	4 651	83 295	11 647 970	43 179 711
Diagnostic reports	2 825	58 660	6 265 130	37 229 044
Episodes of care	4 743	83 135	10 061 728	25 598 612
Clinical impressions	207	262	4 491	4 749
Medical conclusions	299	1 001	42 422	42 752
Medical conclusions for temporary disability/ sick leave/birth of child	3 656	56 593	935 502	1 987 373
Conditions	4 650	82 578	10 678 764	40 401 480
eReferrals	3 926	67 599	7 253 065	51 974 022
Observation	2 697	30 558	2 085 530	10 709 168
Care plans	1 683	16 999	567 581	679 323
Procedure/intervention	2 086	42 886	4 072 043	25 896 736
ePrescriptions for medicines	3 752	33 130	1 596 190	4 018 688

## Vinnytsia oblast

#### MANAGING ELECTRONIC HEALTH RECORDS



NUMBER OF PROVIDERS
THAT CREATED EHR

220

NUMBER OF PHYSICIANS WHO CREATED EHR

4 149

NUMBER OF PATIENTS
WITH EHR

560 524

#### **EHR MONTHLY DYNAMICS**



#### EHR BREAKDOWN BY TYPE

9018783

EHR TYPE	NUMBER OF PROVIDERS THAT CREATED EHR	NUMBER OF PHYSICIANS WHO CREATED EHR	NUMBER OF PATIENTS WITH EHR	QUANTITY OF CREATED EHR
Care plan activities	63	614	21 020	66 690
Immunization	118	990	44 393	117 321
Encounters	211	3 576	502 740	1 644 138
Diagnostic reports	121	2 226	260 925	1 282 035
Episodes of care	216	3 601	432 167	1 041 415
Clinical impressions	13	16	271	273
Medical conclusions	18	64	2 217	2 193
Medical conclusions for temporary disability/ sick leave/birth of child	178	2 425	42 811	88 615
Conditions	211	3 566	461 815	1 644 197
eReferrals	190	2 960	304 798	1 652 300
Observation	144	1 569	124 024	595 794
Care plans	67	667	19 578	23 314
Procedure/intervention	90	1 700	153 444	660 619
ePrescriptions for medicines	177	1 337	74 035	199 879

## Volyn oblast

#### MANAGING ELECTRONIC HEALTH RECORDS



NUMBER OF PROVIDERS
THAT CREATED EHR

108

NUMBER OF PHYSICIANS WHO CREATED EHR

2892

NUMBER OF PATIENTS
WITH EHR

409 634

#### **EHR MONTHLY DYNAMICS**



#### EHR BREAKDOWN BY TYPE

6 945 858

EHR TYPE	NUMBER OF PROVIDERS THAT CREATED EHR	NUMBER OF PHYSICIANS WHO CREATED EHR	NUMBER OF PATIENTS WITH EHR	QUANTITY OF CREATED EHR
Care plan activities	36	427	16 155	50 863
Immunization	64	726	43 309	138 846
Encounters	105	2 478	374 166	1 313 737
Diagnostic reports	61	2 025	191 906	1 036 002
Episodes of care	108	2 489	321 436	783 782
Clinical impressions	9	12	164	164
Medical conclusions	13	49	2 036	2 036
Medical conclusions for temporary disability/ sick leave/birth of child	85	1 749	26 537	56 779
Conditions	105	2 466	344 566	1 240 322
eReferrals	94	2 090	227 533	1 378 088
Observation	71	879	47 631	151 107
Care plans	40	455	14 642	17 012
Procedure/intervention	51	1 545	121 596	657 724
ePrescriptions for medicines	91	1 022	51 046	119 396

## **Dnipropetrovsk oblast**

#### MANAGING ELECTRONIC HEALTH RECORDS



NUMBER OF PROVIDERS
THAT CREATED EHR

399

NUMBER OF PHYSICIANS WHO CREATED EHR

7 989

NUMBER OF PATIENTS
WITH EHR

1 221 490

#### **EHR MONTHLY DYNAMICS**



#### EHR BREAKDOWN BY TYPE

24 634 050

EHR TYPE	NUMBER OF PROVIDERS THAT CREATED EHR	NUMBER OF PHYSICIANS WHO CREATED EHR	NUMBER OF PATIENTS WITH EHR	QUANTITY OF CREATED EHR
Care plan activities	124	1 280	71 179	220 661
Immunization	177	1 720	102 427	369 236
Encounters	371	6 879	1 081 955	4 145 721
Diagnostic reports	239	5 062	596 548	3 715 818
Episodes of care	383	6 897	914 685	2 332 864
Clinical impressions	15	18	526	570
Medical conclusions	19	70	3 688	3 649
Medical conclusions for temporary disability/ sick leave/birth of child	290	4 612	102 264	220 835
Conditions	371	6 841	1 000 199	3 990 548
eReferrals	315	5 630	690 392	5 367 558
Observation	223	2 745	172 252	765 935
Care plans	127	1 379	60 238	72 615
Procedure/intervention	165	3 588	364 388	2 981 898
ePrescriptions for medicines	304	2 835	158 542	446 142

## Donetsk oblast

#### MANAGING ELECTRONIC HEALTH RECORDS



NUMBER OF PROVIDERS
THAT CREATED EHR

98

NUMBER OF PHYSICIANS WHO CREATED EHR

1487

NUMBER OF PATIENTS
WITH EHR

240 720

#### **EHR MONTHLY DYNAMICS**



#### EHR BREAKDOWN BY TYPE

3 415 344

EHR TYPE	NUMBER OF PROVIDERS THAT CREATED EHR	NUMBER OF PHYSICIANS WHO CREATED EHR	NUMBER OF PATIENTS WITH EHR	QUANTITY OF CREATED EHR
Care plan activities	46	302	8 569	24 104
Immunization	30	330	21 071	111 054
Encounters	92	1 242	222 751	650 270
Diagnostic reports	65	738	98 775	459 712
Episodes of care	92	1 241	194 968	400 799
Clinical impressions	4	5	133	146
Medical conclusions	5	14	229	232
Medical conclusions for temporary disability/ sick leave/birth of child	72	675	11 149	25 183
Conditions	92	1 222	202 689	573 602
eReferrals	87	1 026	116 175	609 012
Observation	56	357	30 474	159 655
Care plans	50	252	7 197	8 188
Procedure/intervention	56	534	49 033	340 985
ePrescriptions for medicines	77	489	19 139	52 402

## Zhytomyr oblast

#### MANAGING ELECTRONIC HEALTH RECORDS



NUMBER OF PROVIDERS
THAT CREATED EHR

158


NUMBER OF PHYSICIANS WHO CREATED EHR

3 133

NUMBER OF PATIENTS
WITH EHR

487 540

#### **EHR MONTHLY DYNAMICS**



#### EHR BREAKDOWN BY TYPE

8 540 439

EHR TYPE	NUMBER OF PROVIDERS THAT CREATED EHR	NUMBER OF PHYSICIANS WHO CREATED EHR	NUMBER OF PATIENTS WITH EHR	QUANTITY OF CREATED EHR
Care plan activities	52	510	20 615	67 691
Immunization	81	731	45 651	121 814
Encounters	152	2 767	440 724	1 619 756
Diagnostic reports	99	1 577	213 308	1 274 231
Episodes of care	156	2 775	390 368	1 047 466
Clinical impressions	10	11	113	114
Medical conclusions	11	36	1 658	1 660
Medical conclusions for temporary disability/ sick leave/birth of child	134	2 014	37 010	81 662
Conditions	152	2 753	406 110	1 494 425
eReferrals	134	2 337	262 598	1 577 988
Observation	103	1 143	76 492	256 490
Care plans	64	574	20 395	24 316
Procedure/intervention	68	1 213	131 569	798 803
ePrescriptions for medicines	128	1 189	70 514	174 023

## Zakarpattia oblast

#### MANAGING ELECTRONIC HEALTH RECORDS



NUMBER OF PROVIDERS
THAT CREATED EHR

**172** 

NUMBER OF PHYSICIANS WHO CREATED EHR

3 239

NUMBER OF PATIENTS
WITH EHR

400 201

#### **EHR MONTHLY DYNAMICS**



#### EHR BREAKDOWN BY TYPE

5 835 766

EHR TYPE	NUMBER OF PROVIDERS THAT CREATED EHR	NUMBER OF PHYSICIANS WHO CREATED EHR	NUMBER OF PATIENTS WITH EHR	QUANTITY OF CREATED EHR
Care plan activities	50	431	11 507	37 291
Immunization	88	791	35 105	89 014
Encounters	164	2 737	366 336	1 130 470
Diagnostic reports	99	1 632	154 269	718 297
Episodes of care	169	2 721	317 883	725 756
Clinical impressions	10	13	198	204
Medical conclusions	8	29	1 430	1 464
Medical conclusions for temporary disability/ sick leave/birth of child	134	1 855	25 315	51 036
Conditions	165	2 720	334 975	1 117 179
eReferrals	142	2 255	201 040	1 088 244
Observation	95	1 178	65 567	305 923
Care plans	62	518	12 269	14 712
Procedure/intervention	69	1 188	93 321	428 647
ePrescriptions for medicines	131	1 044	50 362	127 529

## Zaporizhzhia oblast

#### MANAGING ELECTRONIC HEALTH RECORDS

NUMBER OF PROVIDERS
THAT CREATED EHR

139

NUMBER OF PHYSICIANS WHO CREATED EHR

2894

NUMBER OF PATIENTS
WITH EHR

332 082

#### **EHR MONTHLY DYNAMICS**



#### EHR BREAKDOWN BY TYPE

7 195 921

EHR TYPE	NUMBER OF PROVIDERS THAT CREATED EHR	NUMBER OF PHYSICIANS WHO CREATED EHR	NUMBER OF PATIENTS WITH EHR	QUANTITY OF CREATED EHR
Care plan activities	40	360	13 403	38 746
Immunization	58	540	38 812	146 640
Encounters	126	2 519	296 992	1 157 899
Diagnostic reports	69	1 673	172 233	1 409 253
Episodes of care	128	2 513	259 423	704 566
Clinical impressions				
Medical conclusions	4	23	799	785
Medical conclusions for temporary disability/ sick leave/birth of child	91	1 640	29 001	66 190
Conditions	126	2 504	267 480	975 549
eReferrals	98	2 104	188 186	1 538 307
Observation	73	786	42 480	210 573
Care plans	42	399	14 003	16 384
Procedure/intervention	51	1 285	122 632	828 261
ePrescriptions for medicines	94	839	40 069	102 768

## Ivano-Frankivsk oblast

#### MANAGING ELECTRONIC HEALTH RECORDS

NUMBER OF PROVIDERS
THAT CREATED EHR

191

NUMBER OF PHYSICIANS WHO CREATED EHR

5 029

NUMBER OF PATIENTS
WITH EHR

539 304

#### **EHR MONTHLY DYNAMICS**



#### EHR BREAKDOWN BY TYPE

10 366 864

EHR TYPE	NUMBER OF PROVIDERS THAT CREATED EHR	NUMBER OF PHYSICIANS WHO CREATED EHR	NUMBER OF PATIENTS WITH EHR	QUANTITY OF CREATED EHR
Care plan activities	57	745	22 224	69 670
Immunization	118	890	47 700	134 806
Encounters	186	3 944	494 661	1 868 622
Diagnostic reports	119	3 035	267 770	1 608 441
Episodes of care	189	3 906	421 571	1 064 021
Clinical impressions	10	14	108	109
Medical conclusions	12	39	1 403	1 427
Medical conclusions for temporary disability/ sick leave/birth of child	160	2 718	35 200	74 598
Conditions	186	3 883	439 106	1 540 800
eReferrals	165	3 317	309 683	2 370 019
Observation	116	1 220	58 534	267 229
Care plans	75	845	22 611	28 147
Procedure/intervention	93	2 322	192 711	1 188 846
ePrescriptions for medicines	156	1 472	63 485	150 129

## Kyiv oblast

#### MANAGING ELECTRONIC HEALTH RECORDS



NUMBER OF PROVIDERS
THAT CREATED EHR

248

NUMBER OF PHYSICIANS
WHO CREATED EHR

4 379

NUMBER OF PATIENTS
WITH EHR

695 336

#### **EHR MONTHLY DYNAMICS**



#### EHR BREAKDOWN BY TYPE

10 780 997

EHR TYPE	NUMBER OF PROVIDERS THAT CREATED EHR	NUMBER OF PHYSICIANS WHO CREATED EHR	NUMBER OF PATIENTS WITH EHR	QUANTITY OF CREATED EHR
Care plan activities	61	608	27 949	97 759
Immunization	122	1 125	68 812	254 549
Encounters	239	3 622	625 397	1 895 405
Diagnostic reports	145	2 825	296 509	1 442 764
Episodes of care	245	3 646	549 810	1 207 991
Clinical impressions	11	17	485	588
Medical conclusions	16	53	1 508	1 486
Medical conclusions for temporary disability/ sick leave/birth of child	202	2 698	51 098	105 842
Conditions	239	3 603	578 595	1 854 833
eReferrals	203	3 048	379 425	2 106 946
Observation	147	1 515	144 802	779 297
Care plans	80	680	23 766	28 436
Procedure/intervention	95	1 975	162 468	831 589
ePrescriptions for medicines	193	1 830	76 430	173 512

## Kirovohrad oblast

#### MANAGING ELECTRONIC HEALTH RECORDS



NUMBER OF PROVIDERS
THAT CREATED EHR

137

NUMBER OF PHYSICIANS WHO CREATED EHR

2 420

NUMBER OF PATIENTS
WITH EHR

334 898

#### **EHR MONTHLY DYNAMICS**



#### EHR BREAKDOWN BY TYPE

6739222

EHR TYPE	NUMBER OF PROVIDERS THAT CREATED EHR	NUMBER OF PHYSICIANS WHO CREATED EHR	NUMBER OF PATIENTS WITH EHR	QUANTITY OF CREATED EHR
Care plan activities	49	456	16 503	59 785
Immunization	69	486	25 460	78 413
Encounters	134	2 001	302 052	1 188 920
Diagnostic reports	94	1 540	152 256	897 767
Episodes of care	135	2 021	263 014	665 524
Clinical impressions	4	4	46	46
Medical conclusions	9	28	951	964
Medical conclusions for temporary disability/ sick leave/birth of child	114	1 456	26 309	57 088
Conditions	134	1 992	293 867	1 411 206
eReferrals	123	1 674	186 000	1 439 455
Observation	71	426	12 958	37 339
Care plans	52	472	14 321	16 652
Procedure/intervention	67	1 206	102 887	759 392
ePrescriptions for medicines	112	746	43 998	126 671

# Luhansk oblast

### MANAGING ELECTRONIC HEALTH RECORDS

NUMBER OF PROVIDERS
THAT CREATED EHR

39

NUMBER OF PHYSICIANS WHO CREATED EHR

343

NUMBER OF PATIENTS
WITH EHR

48 562

### **EHR MONTHLY DYNAMICS**



### EHR BREAKDOWN BY TYPE

765 306

EHR TYPE	NUMBER OF PROVIDERS THAT CREATED EHR	NUMBER OF PHYSICIANS WHO CREATED EHR	NUMBER OF PATIENTS WITH EHR	QUANTITY OF CREATED EHR
Care plan activities	15	73	701	1 684
Immunization	6	21	256	2 189
Encounters	36	275	47 345	115 277
Diagnostic reports	17	147	11 472	101 975
Episodes of care	35	270	37 333	69 287
Clinical impressions				
Medical conclusions				
Medical conclusions for temporary disability/ sick leave/birth of child	15	68	315	685
Conditions	35	268	40 812	90 746
eReferrals	31	234	15 412	235 679
Observation	10	29	837	7 318
Care plans	12	51	641	748
Procedure/intervention	13	134	9 806	133 328
ePrescriptions for medicines	28	127	2 723	6 390

### Lviv oblast

### MANAGING ELECTRONIC HEALTH RECORDS

NUMBER OF PROVIDERS
THAT CREATED EHR

326

NUMBER OF PHYSICIANS WHO CREATED EHR

8 402

NUMBER OF PATIENTS
WITH EHR

1 043 413

### **EHR MONTHLY DYNAMICS**



### EHR BREAKDOWN BY TYPE

18 440 923

EHR TYPE	NUMBER OF PROVIDERS THAT CREATED EHR	NUMBER OF PHYSICIANS WHO CREATED EHR	NUMBER OF PATIENTS WITH EHR	QUANTITY OF CREATED EHR
Care plan activities	95	1 396	49 387	160 534
Immunization	162	1 703	71 489	195 690
Encounters	312	7 017	906 976	3 040 876
Diagnostic reports	189	4 749	516 662	2 680 587
Episodes of care	318	6 977	784 866	1 794 894
Clinical impressions	11	15	384	398
Medical conclusions	23	112	3 715	3 749
Medical conclusions for temporary disability/ sick leave/birth of child	239	4 972	86 553	177 460
Conditions	312	6 956	827 194	2 766 869
eReferrals	253	5 615	625 507	4 064 745
Observation	190	2 939	236 446	1 440 426
Care plans	102	1 588	53 629	63 855
Procedure/intervention	127	3 293	328 957	1 778 823
ePrescriptions for medicines	245	2 659	115 779	272 017

# Kyiv city

### MANAGING ELECTRONIC HEALTH RECORDS



NUMBER OF PROVIDERS
THAT CREATED EHR

**528** 


NUMBER OF PHYSICIANS
WHO CREATED EHR

12 799

NUMBER OF PATIENTS
WITH EHR

1 376 028

### EHR MONTHLY DYNAMICS



### EHR BREAKDOWN BY TYPE

26 541 531

EHR TYPE	NUMBER OF PROVIDERS THAT CREATED EHR	NUMBER OF PHYSICIANS WHO CREATED EHR	NUMBER OF PATIENTS WITH EHR	QUANTITY OF CREATED EHR
Care plan activities	107	1 405	70 009	245 863
Immunization	161	2 207	98 069	380 382
Encounters	499	10 739	1 117 512	3 879 042
Diagnostic reports	218	6 867	714 328	4 130 506
Episodes of care	518	10 725	1 002 545	2 398 063
Clinical impressions	9	11	26	27
Medical conclusions	12	86	5 572	5 575
Medical conclusions for temporary disability/ sick leave/birth of child	356	6 901	108 425	209 596
Conditions	500	10 607	1 038 313	3 658 938
eReferrals	362	7 356	751 669	6 298 490
Observation	209	2 942	197 149	1 435 602
Care plans	130	1 579	69 632	81 465
Procedure/intervention	171	4 905	443 265	3 501 172
ePrescriptions for medicines	389	4 389	149 525	316 810

# Mykolaiv oblast

### MANAGING ELECTRONIC HEALTH RECORDS



NUMBER OF PROVIDERS
THAT CREATED EHR

116

NUMBER OF PHYSICIANS WHO CREATED EHR

2 057

NUMBER OF PATIENTS
WITH EHR

325 060

### **EHR MONTHLY DYNAMICS**



### EHR BREAKDOWN BY TYPE

5 520 492

EHR TYPE	NUMBER OF PROVIDERS THAT CREATED EHR	NUMBER OF PHYSICIANS WHO CREATED EHR	NUMBER OF PATIENTS WITH EHR	QUANTITY OF CREATED EHR
Care plan activities	50	357	15 616	53 954
Immunization	57	492	29 605	108 124
Encounters	114	1 780	302 749	1 081 978
Diagnostic reports	82	1 290	145 970	684 915
Episodes of care	115	1 786	266 263	695 108
Clinical impressions	4	5	19	19
Medical conclusions	11	22	891	882
Medical conclusions for temporary disability/ sick leave/birth of child	98	1 180	16 661	34 784
Conditions	114	1 766	282 908	1 089 779
eReferrals	105	1 566	186 869	1 011 889
Observation	74	542	17 314	88 248
Care plans	59	402	13 433	16 163
Procedure/intervention	67	985	103 106	540 471
ePrescriptions for medicines	93	680	38 851	114 178

# Odesa oblast

### MANAGING ELECTRONIC HEALTH RECORDS

NUMBER OF PROVIDERS
THAT CREATED EHR

333

NUMBER OF PHYSICIANS WHO CREATED EHR

5 627

NUMBER OF PATIENTS
WITH EHR

817 220

### **EHR MONTHLY DYNAMICS**



### EHR BREAKDOWN BY TYPE

15 136 347

EHR TYPE	NUMBER OF PROVIDERS THAT CREATED EHR	NUMBER OF PHYSICIANS WHO CREATED EHR	NUMBER OF PATIENTS WITH EHR	QUANTITY OF CREATED EHR
Care plan activities	98	827	39 565	117 430
Immunization	159	1 230	102 383	392 740
Encounters	325	4 969	764 445	2 586 775
Diagnostic reports	177	3 076	367 448	2 400 006
Episodes of care	329	4 944	665 538	1 649 136
Clinical impressions	14	15	189	210
Medical conclusions	21	55	3 270	3 151
Medical conclusions for temporary disability/ sick leave/birth of child	253	3 191	35 772	78 780
Conditions	325	4 919	689 049	2 388 207
eReferrals	275	3 808	456 626	3 461 233
Observation	155	1 376	104 375	499 184
Care plans	116	988	34 292	41 691
Procedure/intervention	131	2 173	227 197	1 313 905
ePrescriptions for medicines	267	1 925	80 840	203 899

# Poltava oblast

# MANAGING ELECTRONIC HEALTH RECORDS

NUMBER OF PROVIDERS
THAT CREATED EHR

202


NUMBER OF PHYSICIANS WHO CREATED EHR

3 991

NUMBER OF PATIENTS
WITH EHR

596 284

### **EHR MONTHLY DYNAMICS**



### EHR BREAKDOWN BY TYPE

10 003 923

EHR TYPE	NUMBER OF PROVIDERS THAT CREATED EHR	NUMBER OF PHYSICIANS WHO CREATED EHR	NUMBER OF PATIENTS WITH EHR	QUANTITY OF CREATED EHR
Care plan activities	59	599	23 715	79 651
Immunization	82	854	59 404	175 248
Encounters	196	3 421	535 426	1 977 151
Diagnostic reports	123	2 395	264 160	1 278 606
Episodes of care	199	3 420	463 574	1 173 419
Clinical impressions	13	14	472	484
Medical conclusions	11	28	1 546	1 533
Medical conclusions for temporary disability/ sick leave/birth of child	145	2 402	47 968	106 118
Conditions	195	3 375	495 745	1 935 438
eReferrals	163	2 854	315 748	1 797 820
Observation	119	1 508	123 854	552 474
Care plans	75	673	23 352	28 590
Procedure/intervention	85	1 612	131 321	696 927
ePrescriptions for medicines	156	1 497	81 046	200 464

# Rivne oblast

### MANAGING ELECTRONIC HEALTH RECORDS



NUMBER OF PROVIDERS
THAT CREATED EHR

**200** 

NUMBER OF PHYSICIANS
WHO CREATED EHR

3 279

NUMBER OF PATIENTS
WITH EHR

468 352

### **EHR MONTHLY DYNAMICS**



### EHR BREAKDOWN BY TYPE

9716254

EHR TYPE	NUMBER OF PROVIDERS THAT CREATED EHR	NUMBER OF PHYSICIANS WHO CREATED EHR	NUMBER OF PATIENTS WITH EHR	QUANTITY OF CREATED EHR
Care plan activities	51	650	22 732	81 418
Immunization	117	768	44 680	136 795
Encounters	192	2 810	424 570	1 564 141
Diagnostic reports	112	2 213	238 118	1 530 463
Episodes of care	198	2 808	368 363	932 752
Clinical impressions	7	7	87	89
Medical conclusions	15	49	2 220	2 252
Medical conclusions for temporary disability/ sick leave/birth of child	146	2 010	34 367	73 694
Conditions	192	2 795	386 358	1 475 693
eReferrals	156	2 464	278 960	2 289 862
Observation	126	1 203	103 018	534 643
Care plans	65	735	20 575	23 960
Procedure/intervention	86	1 641	178 770	946 843
ePrescriptions for medicines	154	1 153	55 745	123 649

# Sumy oblast

### MANAGING ELECTRONIC HEALTH RECORDS



NUMBER OF PROVIDERS
THAT CREATED EHR

167

NUMBER OF PHYSICIANS WHO CREATED EHR

2817

NUMBER OF PATIENTS
WITH EHR

406 833

### **EHR MONTHLY DYNAMICS**



### EHR BREAKDOWN BY TYPE

8 502 435

EHR TYPE	NUMBER OF PROVIDERS THAT CREATED EHR	NUMBER OF PHYSICIANS WHO CREATED EHR	NUMBER OF PATIENTS WITH EHR	QUANTITY OF CREATED EHR
Care plan activities	47	451	16 150	47 815
Immunization	94	722	32 736	118 273
Encounters	166	2 453	368 151	1 509 426
Diagnostic reports	108	1 918	209 967	1 463 744
Episodes of care	166	2 440	309 305	834 454
Clinical impressions	8	10	164	172
Medical conclusions	8	20	990	1 130
Medical conclusions for temporary disability/ sick leave/birth of child	125	1 611	30 246	66 157
Conditions	166	2 424	345 173	1 551 083
eReferrals	139	2 034	231 048	1 646 328
Observation	107	861	54 481	296 438
Care plans	57	500	15 352	17 820
Procedure/intervention	83	1 243	120 101	805 178
ePrescriptions for medicines	135	949	55 278	144 417

# Ternopil oblast

### MANAGING ELECTRONIC HEALTH RECORDS



NUMBER OF PROVIDERS
THAT CREATED EHR

148

NUMBER OF PHYSICIANS
WHO CREATED EHR

3 412

NUMBER OF PATIENTS
WITH EHR

398 113

### **EHR MONTHLY DYNAMICS**



### EHR BREAKDOWN BY TYPE

7 892 839

EHR TYPE	NUMBER OF PROVIDERS THAT CREATED EHR	NUMBER OF PHYSICIANS WHO CREATED EHR	NUMBER OF PATIENTS WITH EHR	QUANTITY OF CREATED EHR
Care plan activities	46	553	16 239	65 032
Immunization	68	635	37 739	112 953
Encounters	141	2 783	370 688	1 429 019
Diagnostic reports	99	2 347	200 733	1 358 171
Episodes of care	146	2 756	319 023	851 551
Clinical impressions	3	3	42	42
Medical conclusions	12	33	1 339	1 335
Medical conclusions for temporary disability/ sick leave/birth of child	115	1 840	20 484	39 427
Conditions	142	2 741	328 981	1 172 857
eReferrals	128	2 305	209 696	1 463 594
Observation	85	895	60 433	301 696
Care plans	61	616	16 569	20 383
Procedure/intervention	82	1 827	144 676	939 111
ePrescriptions for medicines	115	960	50 497	137 668

# Kharkiv oblast

### MANAGING ELECTRONIC HEALTH RECORDS



NUMBER OF PROVIDERS
THAT CREATED EHR

**275** 


NUMBER OF PHYSICIANS WHO CREATED EHR

5 548

NUMBER OF PATIENTS
WITH EHR

828 570

### **EHR MONTHLY DYNAMICS**



### EHR BREAKDOWN BY TYPE

17 590 703

EHR TYPE	NUMBER OF PROVIDERS THAT CREATED EHR	NUMBER OF PHYSICIANS WHO CREATED EHR	NUMBER OF PATIENTS WITH EHR	QUANTITY OF CREATED EHR
Care plan activities	91	1 011	36 587	129 000
Immunization	128	1 025	73 318	338 284
Encounters	272	4 627	757 506	2 998 164
Diagnostic reports	201	3 207	411 658	2 516 583
Episodes of care	271	4 611	628 864	1 596 541
Clinical impressions	10	13	67	73
Medical conclusions	16	34	1 547	1 587
Medical conclusions for temporary disability/ sick leave/birth of child	221	2 977	51 251	106 569
Conditions	271	4 609	688 131	2 715 095
eReferrals	237	3 785	455 065	3 871 024
Observation	152	1 727	143 815	957 690
Care plans	108	1 095	35 527	41 683
Procedure/intervention	135	2 338	286 272	2 073 469
ePrescriptions for medicines	212	1 659	85 942	244 941

# Kherson oblast

### MANAGING ELECTRONIC HEALTH RECORDS

NUMBER OF PROVIDERS
THAT CREATED EHR

67

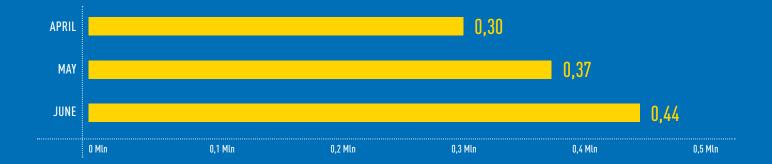
NUMBER OF PHYSICIANS WHO CREATED EHR

819

NUMBER OF PATIENTS
WITH EHR

98 937

### **EHR MONTHLY DYNAMICS**



### EHR BREAKDOWN BY TYPE

1 112 838

EHR TYPE	NUMBER OF PROVIDERS THAT CREATED EHR	NUMBER OF PHYSICIANS WHO CREATED EHR	NUMBER OF PATIENTS WITH EHR	QUANTITY OF CREATED EHR
Care plan activities	19	119	2 004	6 043
Immunization	28	158	5 762	13 618
Encounters	61	676	93 143	256 065
Diagnostic reports	28	394	25 933	152 252
Episodes of care	62	688	75 969	145 586
Clinical impressions	2	2	12	12
Medical conclusions	3	4	65	64
Medical conclusions for temporary disability/ sick leave/birth of child	44	330	3 820	6 272
Conditions	61	671	82 616	217 320
eReferrals	54	516	39 298	202 399
Observation	31	245	10 772	26 052
Care plans	15	80	1 663	1 976
Procedure/intervention	22	322	13 443	63 229
ePrescriptions for medicines	40	208	8 008	21 950

# Khmelnytskyi oblast

### MANAGING ELECTRONIC HEALTH RECORDS



NUMBER OF PROVIDERS
THAT CREATED EHR

186

NUMBER OF PHYSICIANS WHO CREATED EHR

4 139

NUMBER OF PATIENTS
WITH EHR

540 490

### **EHR MONTHLY DYNAMICS**



### EHR BREAKDOWN BY TYPE

10 304 910

EHR TYPE	NUMBER OF PROVIDERS THAT CREATED EHR	NUMBER OF PHYSICIANS WHO CREATED EHR	NUMBER OF PATIENTS WITH EHR	QUANTITY OF CREATED EHR
Care plan activities	53	736	27 126	100 774
Immunization	91	908	74 309	212 670
Encounters	180	3 339	495 089	2 057 888
Diagnostic reports	117	2 531	280 793	1 530 952
Episodes of care	183	3 299	412 348	1 021 292
Clinical impressions	18	28	567	573
Medical conclusions	15	43	1 634	1 638
Medical conclusions for temporary disability/ sick leave/birth of child	134	2 345	36 672	77 371
Conditions	180	3 298	441 094	1 506 861
eReferrals	150	2 845	303 584	2 281 283
Observation	102	1 515	62 082	164 211
Care plans	62	821	24 938	32 007
Procedure/intervention	94	1 965	207 193	1 117 242
ePrescriptions for medicines	148	1 445	78 303	200 148

# Cherkasy oblast

### MANAGING ELECTRONIC HEALTH RECORDS



NUMBER OF PROVIDERS
THAT CREATED EHR

160

NUMBER OF PHYSICIANS WHO CREATED EHR

3 158

NUMBER OF PATIENTS
WITH EHR

460 788

### **EHR MONTHLY DYNAMICS**



### EHR BREAKDOWN BY TYPE

7 659 910

EHR TYPE	NUMBER OF PROVIDERS THAT CREATED EHR	NUMBER OF PHYSICIANS WHO CREATED EHR	NUMBER OF PATIENTS WITH EHR	QUANTITY OF CREATED EHR
Care plan activities	51	540	22 932	75 382
Immunization	58	585	36 294	148 866
Encounters	153	2 619	420 888	1 443 153
Diagnostic reports	95	1 694	216 763	984 666
Episodes of care	154	2 608	371 360	952 519
Clinical impressions	16	20	329	341
Medical conclusions	15	46	1 259	1 323
Medical conclusions for temporary disability/ sick leave/birth of child	117	1 925	31 044	65 641
Conditions	152	2 600	387 610	1 346 491
eReferrals	126	2 299	252 272	1 371 211
Observation	89	1 369	109 601	375 338
Care plans	60	576	19 987	23 245
Procedure/intervention	67	1 293	137 287	730 311
ePrescriptions for medicines	120	1 018	57 349	141 423

### Chernivtsi oblast

### MANAGING ELECTRONIC HEALTH RECORDS

NUMBER OF PROVIDERS
THAT CREATED EHR

123

NUMBER OF PHYSICIANS WHO CREATED EHR

2 981

NUMBER OF PATIENTS
WITH EHR

361 646

### **EHR MONTHLY DYNAMICS**



### EHR BREAKDOWN BY TYPE

7733016

EHR TYPE	NUMBER OF PROVIDERS THAT CREATED EHR	NUMBER OF PHYSICIANS WHO CREATED EHR	NUMBER OF PATIENTS WITH EHR	QUANTITY OF CREATED EHR
Care plan activities	47	500	16 849	63 261
Immunization	66	544	27 650	97 447
Encounters	119	2 529	332 909	1 328 744
Diagnostic reports	77	1 918	195 011	1 392 049
Episodes of care	121	2 518	283 825	765 814
Clinical impressions	2	2	49	54
Medical conclusions	12	34	1 478	1 508
Medical conclusions for temporary disability/ sick leave/birth of child	96	1 637	19 982	39 516
Conditions	119	2 509	298 420	1 213 295
eReferrals	102	2 097	200 440	1 486 197
Observation	76	726	48 896	309 440
Care plans	54	562	16 330	19 710
Procedure/intervention	72	1 420	142 111	920 933
ePrescriptions for medicines	98	979	39 804	95 048

# Chernihiv oblast

### MANAGING ELECTRONIC HEALTH RECORDS

NUMBER OF PROVIDERS
THAT CREATED EHR

108

NUMBER OF PHYSICIANS WHO CREATED EHR

2 455

NUMBER OF PATIENTS
WITH EHR

385 166

### **EHR MONTHLY DYNAMICS**



### EHR BREAKDOWN BY TYPE

7 422 616

EHR TYPE	NUMBER OF PROVIDERS THAT CREATED EHR	NUMBER OF PHYSICIANS WHO CREATED EHR	NUMBER OF PATIENTS WITH EHR	QUANTITY OF CREATED EHR
Care plan activities	45	470	15 771	44 349
Immunization	58	523	28 926	95 207
Encounters	105	2 034	340 496	1 297 074
Diagnostic reports	71	1 759	192 783	1 179 249
Episodes of care	107	2 019	295 480	744 012
Clinical impressions	4	7	41	41
Medical conclusions	10	30	977	1 129
Medical conclusions for temporary disability/ sick leave/birth of child	92	1 557	37 605	77 475
Conditions	105	2 022	323 711	1 430 147
eReferrals	94	1 714	214 269	1 364 351
Observation	73	911	63 107	191 066
Care plans	48	519	14 294	16 251
Procedure/intervention	46	1 281	138 167	859 030
ePrescriptions for medicines	89	846	51 820	123 235